



STONE LAW OFFICE, PLLC Alec G. Stone

INJURY ATTORNEY

"The People's Lawyer"

Criminal Law • Personal Injury Estates and Wills

270-422-3900

www.alecgstone.com

469 E. Broadway - P.O. Box 487 Brandenburg, Ky. 40108

Alexa L. Helton, Associate Attorney

Kentucky Law Does Not Certify Specialties.

This is an advertisement



Table of Contents

\$8,000 Cash Drawing	PAGEANT
4-H/FFA Auction	Little Mr. & Miss Meade Co. Fair 61
Antique Tractor & Engine Show15	Miss Meade County
Athletic Events	Miss Pre-Teen Pageant
Baby Contest	Miss Teen Pageant47
Back-Seat Driver	Peewee Miss
Baking Contest	Precious Miss
Beef Cook Off14	Prince and Princess
Beef Shows	Pedal Pull
Children Mini-Truck Pull	Pet Show 58
Community Gospel Sing21	Poultry Show
Community Worship Service21	Rabbit Show
Cornhole Tournament	Rook Tournament
Demo Derbies	Sheep Shows
Draft Horse and Mule Show59	Swine Shows
English & Miniature Horse Show26	Texas Hold'Em41
	Truck & Tractor Pull
Fair Parade21	Watermelon-Eating Contest
Garden Tractor Pull 41	Western Horse Show (Saturday)17
Goat Shows	Western Horse Show (Sunday)20
Horse Pull48	Youth Talent Contest
Hunter Horse Show58	Dept. E - Fruits and Vegetables
KOI Drag Race35	Dept. F - Field Crops and Forage 67
Meade County Farm Bureau Day 40	Dept. G - Plants and Flowers 68
Mud Sling	Dept. H - Home Economics69-74
Cleanup for Fair	Dept. I - Fine Arts75-77
July 18 and 19, 6 p.m. to dark July 20, 8 a.m. to ?	Dept. K - FFA
All volunteers welcomel	Dept. L 4-H80-107

2019 Meade County Fair Catalog Compliments of the Meade County Messenger



2019 Sponsors Index

135 Auto	24	KY Land	70
Abe's Country Village	94	Kentucky State Fair	67
All About Home	28	Kissell	3
Allen Blanc Roofing	7	Knott's Body	82
Allen's S & T	41	Knott's Supply	48
Air Max	16	Longbottom and Hardsaw	95
Amazing Inflatables	73	Lumber Jacks	107
Barr Auto	72	McDonalds	10
Beckort Auction	48	Matchbox Tobacco Outlet	89
Bim Trucking	66	Meade County Bank	112
Bluegrass Animal Clinic	23	Meade County Banquet Center	43
Bluegrass Lawn and Garden	62	Meade County Chamber	85
Brandenburg Auto Clinic	27	Meade County Messenger	37
Brandenburg City Police	22	Meade County Pediatrics	93
Brandenburg Family Dentistry	89	Meade Family Eye	94
Brandenburg Nursing and Rehab		Medley HVAC	18
Brandenburg Telephone Company	11	Miguels	56
Bruington-Jenkins-Sturgeon Funeral Home		Myers Concrete	19
Burkmann Feed	81	Nancy Tate	13
Capital Jeweler	109	Old Capital Cleaners	21
Caretenders	110	Outer Limits	87
Cemex	92	Physical Therapy Associates	90
Cornerstone Animal Clinic	54	Pike Electric	79
Cox's Variety	39	Pike Rentals	79
Creature Comfort	68	Pike Lawn & Garden	57
Dan Powers	71	Planters Insurance	65
DeVries Family Dentistry	93	Rays Ford	91
Doc's BBQ	73	Red Bud Rentals	44
Doe Run Federal Credit Union	35	River Town Spirits	65
Dutch Heritage	86	Santek	12
Everett and Allies	76	Shelter Insurance	40
Farm Bureau	36	Sinking Creek	80
Farm Credit	76	Smith's Auto/Napa	41
Gentry's	63	Stull's Grocery	45
Greer Insurance	84	Southern States	72
Hager Funeral Home	81	Stone Law	2
Hardin Memorial	96	The Cecilian Bank	111
Haydon Materials LLC	74	The Spot Bar and Grill	88
Irvington Gas		Tony Brown	51
Jason's Barber Shop	77	ToolTime	75
Jones Woolfolk Insurance	67	WMMG	34
Judy Jordan	80	WesBanco	78
KORT	75	Wright Implement	8

2019 Meade County Fair Catalog Compliments of the Meade County Messenger

	г

Schedule of Events

SATURDAY, JULY 20	WEDNESDAY, JULY 24
Fair Fest 1-mile Walk/Run7:40 a.m.	WEDNESDAY, JULY 24 Meade County Farm Bureau Day All Day
Fair Fest 5K8 a.m.	Farm Bureau Community Breakfast .7 a.m.
Antique Tractor & Engine Show9 a.m.	Beef Steer Shows
Baking Contest	Athletic Eventsnoon
Beef Cook Off	4-H/FFA Auction
Beef Breeding Shows 5:30 p.m.	Rides3 p.m closing
Western Horse Show 6 p.m.	Garden Tractor Pull4:30 p.m.
Cornhole Tournament 7 p.m.	Texas Hold'Em7 p.m.
	Mud Sling
SUNDAY, JULY 21	
Antique Tractor & Engine Show9 a.m.	THURSDAY, JULY 25
Jackpot Swine Show10 a.m.	Enter Poultry & Rabbits 8:30 a.m - noon
Western Horse Shownoon	Miss Pre-Teen Pageant 5:30 n m
Fair Parade	Rides 6 n m - closing
Community Gospel Sing 4 p.m.	Watermelon-Eating Contest 6:30 p.m.
Community Worship Service 6:30 p.m.	Horse Pull
	Miss Teen Pageant 7 p.m.
MONDAY, JULY 22	Demo Derbies 7:30 p.m.
Rabbit Show8:30 a.m.	
Poultry Show	FRIDAY, JULY 26
Swine Shows 5 p.m.	Hunter Horse Show10 a.m.
Rides	Rides5 p.m closing
Miss Meade County 6 p.m.	Truck & Tractor Pull
English & Miniature Horse Show 7 p.m.	
Demo Derbies	SATURDAY, JULY 27
Youth Talent Contest	
\$8,000 Cash Drawingapp. 10 p.m.	Baby Contest
TOUTE OF ANY THUS YOU	Pedal Pull
TUESDAY, JULY 23	Draft Horse and Mule Show 10 a.m.
Sheep Shows	Children Mini-Truck Pullnoon
Goat Showsapp. 5 p.m.	Rides4 p.m closing
Peewee Miss	Prince and Princess
Precious Miss	Commercial Exhibits Awards 6 p.m.
Rides	Truck & Tractor Pull
Back-Seat Driver	Little Mr. & Miss Meade Co. Fair 7 p.m.
Rook Tournament	2019 Meade County Fair Catalog Compliments
KOI Drag Race	
Truck and Tractor Pull 7:30 p.m.	of the Meade County Messenger

Commercial Buildings Exhibits Open Monday - Friday 5 - 9 p.m. • Saturday 3 - 6 p.m.

4-H, FFA Crops and Forages Building Youth Exhibits Monday - Saturday 5 - 9 p.m.

Home & Garden Building Exhibits Open Entry Check-in 7:30 a.m. - 12:30 p.m. Monday 6 - 9 p.m. • Tuesday 5 - 9 p.m. • Wednesday 1 - 9 p.m. • Thursday, Friday, Saturday 5 - 9 p.m.

6 MeadeKyFair.com MeadeCountyMessenger.com





Allen Blanc Roofing

and Home Improvements

"Restoring your home and your faith."

Free Inspections - Insurance Claim Specialists

Roofing • Windows • Siding • Gutters

721 Broadway, Brandenburg, Ky. **502-821-6054 • 270-422-2021**

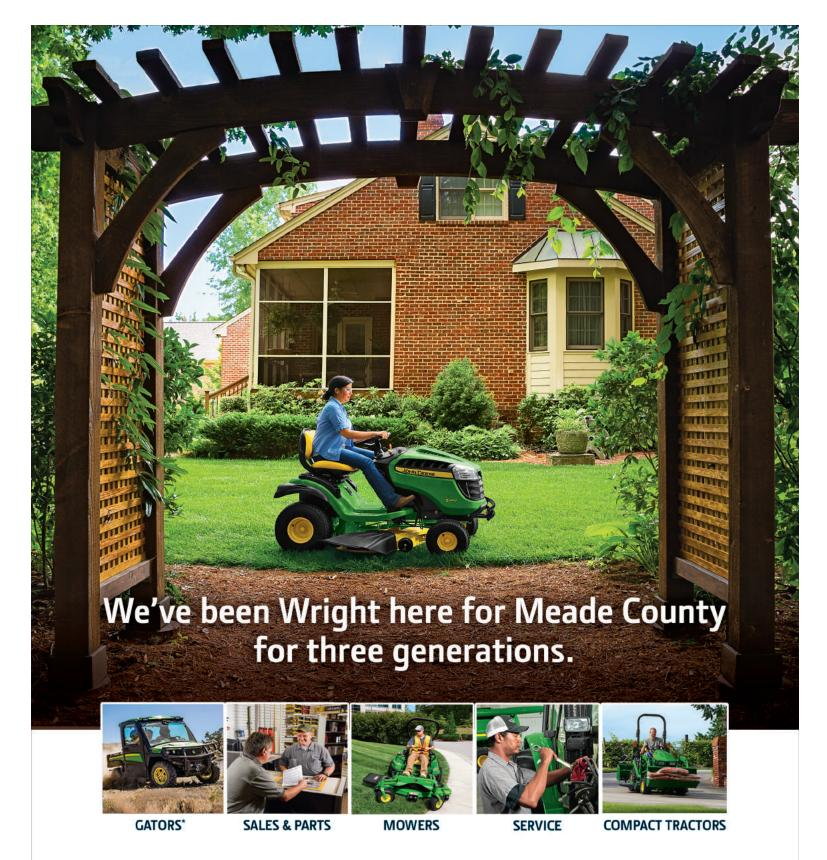
Allenblanc@ymail.com















Since 1936



1220 S. HWY 261 • Hardinsburg • (270) 756-5152 • (800) 755-0539 • WrightImp.com



Fair board members



David Pace Fair Manager



Kristen Barr Co-Secretary



Morgan Wyatt Co-Secretary



Melissa Yates Co-Secretary



Doug Banks



Russ Fackler



Sarah Fackler



Andrew Ford



Chad Ford



Kenny Haught



Lance Padgett



Brandon Phillips



Perry Richardson

FAIR OFFICE 270-422-2000.
Visit our website at www.meadecountyfairky.com

Fairground Map and Locations



- B-Farm Bureau Community Bldg.
- C Concession Bldg.
- D Commercial Exhibit Bldg.
- E Fair Board Office
- G Pit Area

- H Livestock Barn
- I Show/Auction Barn
- L Sportsman Club N - Arena
- O Home & Garden Bldg.
- P Public Restrooms
- **R** Emergency Services
- T Pavilion
- V Horse Arena
- W Carnival

Fair Rules and Regulations

The fair is planned and conducted according to Kentucky Department of Agriculture regulations for the use of state funds. Everyone pays \$12 admission which includes all events, parking and Midway.

- 1. Gate admission will constitute entry fee for all contests not having an entry fee.
- 2. There shall be no entry fee for exhibits.
- 3. Adult classes open to all exhibitors.
- 4. All exhibits must be owned by the exhibitor.
- 5. All exhibits remain the property of the exhibitor.
- Fair, Inc.
- 8. All exhibitors must secure a release from superintendent before removing exhibits from departments.
- hibited. (Decision rests with superintendent of department.)
- shall not be awarded a premium.
- 11. The management shall use the utmost care to guard and 33. All entries and exhibits will be accepted between 8 a.m. protect exhibits, but will not be responsible should losses or damages occur.
- one ring.
- 13. Exhibitors shall at all times give the necessary personal at- 35. Shirts And Shoes Required. tention to whatever they may have on exhibition and at the 36. No Animals, No Drones And No Weapons close of the fair take charge of the same.
- 14. Premium checks will be mailed after the fair, as soon as possible.
- 15. Any premium check not cashed within 90 days after issue will be forfeited to Meade County Fair, Inc.
- 16. Experienced judges shall be engaged to judge the exhibits.
- 17. The decision of the awarding judges shall be final.
- 18. Premium ribbons have no value as to payment of premiums since premiums shall be paid from the record of the superintendent.
- 19. Any exhibitors attempting to interfere with the judges during the adjudications shall be promptly excluded from competition.
- 20. Vegetables shall be judged on marketable quality and usability.
- 21. The Meade County Fair shall furnish space on the fairgrounds for all exhibits, including pens for swine, dairy and beef, horses and mules.
- 22. Exhibitors shall furnish all necessary halters for dairy, beef, horses and mules.
- 23. Exhibitors shall furnish container for all exhibits such as: field seed and grain, fruits and vegetables, plants and flow-
- 24. Feed and bedding must be furnished by exhibitor of livestock.
- 25. Entries in the 4-H Club and Future Farmers of America classes are eligible to enter the Open Class rings, unless otherwise stated in departments.
- 26. The Meade County Fair will furnish a space for exhibits, exhibitors and spectators, but will not be responsible in

- case of loss or injury to either. Any questions not covered by the above rules and regulations shall be answered by the fair committee.
- 27. No premiums shall be paid if any of the above are broken.
- 28. Second prize money will be paid if there is only one entry except in animal classes.
- 6. Premiums not filled remain the property of the Meade County 29. All premium money will be prorated on percentage basis provided net profit does not exceed premium list.
- 7. No combinations allowed except Junior Agriculture groups. 30. Persons found guilty by the Meade County Fair of misconduct will forfeit any premiums and be asked to remove exhibits from grounds.
- 9. Any exhibits judged unworthy of showing shall not be ex- 31. No reservations will be made for stalls. The stalls will be furnished on a first-come, first-served basis.
- 10. Any article exhibited that is not included in the premium list 32. All 4-H and FFA entries must have been produced in conjunction with an approved project.
 - and 1 p.m., Monday, July 22, unless otherwise stated in departments.
- 12. No exhibitor shall be allowed more than two exhibits in any 34. All entries will be picked up Sunday, July 28, between 2 and 3:30 p.m. NO EXCEPTIONS.



Livestock Health Requirements

All livestock/animals offered for sale or exhibition at Kentucky County Fairs shall meet the following regulations according to KRS Chapter 257:

A. 302 KAR 20:040 (Entry into Kentucky)

B. 302 KAR 20:065 (Sale and Exhibition of Kentucky Origin Livestock) Any questions concerning these health regulations should be directed to your local veterinarian or the Kentucky Department of Agriculture State Veterinarian's office at 502-782-5901.

Livestock Health Regulations can be obtained on the Kentucky Department of Agriculture website:

http://www.kyagr.com/statevet//animal-movement.html

Please be advised that Livestock Health Regulations are subject to change anytime.

Notice Disclaimer

Notice is hereby given by the Meade County Fair Board Inc. hereinafter the "Board" that all vendors, commercial advertisers and entertainment facilities utilizing the Meade County Fairgrounds during the course of the Meade County Fair are independent contractors hereinafter the "independent contractor." The independent contractor is not the agent, servant or employee of the Meade County Fair Inc. or the board. Any and all intentional or negligent acts, statements, representations, or warranties, either oral or written, expressed or implied, made by or on behalf of said independent contractor Pizza, Fried Pickles, Corndogs, in relation to any matter including, but not limited to any products, goods or services, shall be the sole responsibility of the independent contractor and the board disclaims any responsibility or liability thereafter. All future references to the Meade County Fair Inc. in this catalog are here and after referred to as Meade County Fair, the DBA for the Meade County Fair Inc.

Food Booths

open during the week Serving Lunch at 11 a.m. - 1 p.m.

Sunday, July 21 **Meade County Wrestling** Chicken, Fries, Taco Salad

Monday, July 22 **Meade County Swim** Brat, Fried Bologn, Ribbon Fries. Fried Oreos

Tuesday, July 23 **Meade County Archery** Hamburgers, Cheeseburgers, Funnel Cakes, RC

Wednesday, July 24 **Meade County Cattlemen's** Association Steak Sandwich

MCHS Baseball Team Slushies

Thursday, July 25 **Meade County FFA** Fish Sandwich

Friday, July 26 **MCHS Soccer Team** Pork Chop Sandwich, Pork Burger, Dole Whip

Saturday, July 27 MCHS Soccer Team. Pork Chop Sandwich, Pork Burger, Dole Whip

Meade County Wrestling Chicken, Fries, Taco Salad

Meade County Cattlemen's Association Steak Sandwich

GO BIG - GO GIG 1 Gig Fiber Speeds 270-422-2121 **BBTELConnect.com**

With the demand of broadband on the rise, and new technologies emerging,

Brandenburg Telephone is investing in the future of Meade, and surrounding counties, by deploying our Gigabit Fiber Network,

BBTEL Connect

BBTELConnect is a complete fiber-tothe-home (FTTH) network that provides customers with internet speeds up to I Gigabit per second (1000megs).

For more information about BBTELConnect please call 270-422-2121.

BRANDENBURG TELEPHONE

"Your Communications Company"

Brandenburg: 270-422-2121 • Elizabethtown: 270-982-4466 Hardinsburg: 270-580-4466 • Radcliff: 270-351-4466 Vine Grove: 270-877-2113





WasteServices



2150 S. Dixie Hwy, Elizabethtown, KY 42701 270-234-9278 • 877-871-3337

Richardson and Joyner Retire From Fair Board

BETH CHANDLER

Newsroom Coordinator

After many years, the Meade County Fair board has bid a fond farewell to two of its members following the 2018 fair season.

Sue Richardson had been a Fair Board member for 25 years before announcing her retirement at the beginning of 2019 during the annual Meade County Fair Board Superintendent's Banquet on February 26.

"It's been a great 25 years," Richardson said after accepting a memorial clock. "Mission accomplished! Retiring means David is the oldest member on the Fair Board now!" Richardson joked.

"I'm looking forward to

being able to enjoy the fair as a grandma this year. Maybe I'll actually get to watch a truck pull!"

Attendees to the banquet dinner were also informed of the retirement of Fair Board member Mayor Ronnie Joyner, who sat on the board for 30 years and took over the truck pull with Fair Board President David Pace in 1982.

"Red Dog 5, signing off," Pace said at the banquet, citing the 'handle' used by Joyner during his days with the board.

"[Those were the] best years of my life, I loved every erything started falling into minute of it," Joyner said of place. We watched it grow his time on the Fair Board. from a little fair into the big "David and I started doing one it is now." the truck pull together. Next



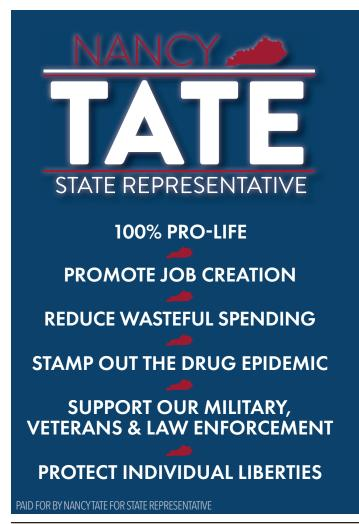
Ronnie Joyner announced his after 30 years.

Both Richardson and thing you know, boom! Ev- Joyner undoubtedly helped



Sue Richardson announced her retirement from the Fair Board retirement from the Fair Board after 25 years.

make the Meade County Fair one of the best in the state for decades through their tireless hard work and dedication. So, if you see them, be sure to say 'thank you.'





King Arthur Flour Baking Contest

Check in 12:30-1 p.m., Judging 1:15 p.m. Home and Garden Building

SUPERINTENDENTS: Meade County Extension office at 270-422-4958 or email jennifer.bridge@uky.edu

OPEN TO ALL AGES

KING ARTHUR FLOUR PRIZES:

1st: \$75 gift certificate to the Baker's Catalogue/kingarthurflour.com 2nd: \$50 gift certificate to the Baker's Catalogue/kingarthur.com 3rd: \$25 gift certificate to the Baker's Catalogue/kingarthur.com

RULES:

- Exhibitor must bring the opened bag of King Arthur Flour or submit a UPC label from the flour bag when he/she submits the entry.
- 2. Contestant will provide <u>SIX</u> muffins made from a recipe of their choice and must use King Arthur Flour.
- 3. Entry forms must be received no later than <u>July 18</u> at the Meade County Extension Office.
- 4. Must provide a legible recipe with the entry, preferably typed.
- 5. All entries must be submitted on a disposable plate for judging.

6. Criteria: Taste S0 points
Overall Appearance + Creativity
Texture 25 points
TOTAL 25 points
100 points

- 7. Failure to follow the rules may result in disqualification.
- 8. King Arthur Flour is not responsible for replacing lost or misplaced prizes or ribbons (including: gift cards).





Meade County Cattlemen's Beef Cook Off

Meeting at 3 p.m., Judging 6:30 p.m. Pavilion

SUPERINTENDENTS:

Kevin Stith 502-945-6702, Jennifer Bridge 270-422-4958 **PRIZE MONEY:** Best Sirloin: \$400, Best Sides: \$100, Best Decorated/Most Entertaining Team: \$100, People's Choice: \$100 Deadline July 12, 2019

- 1. Teams will consist of two to four participants and a grillmaster must be designated.
- 2. All contestants must be at least 16 years of age.
- 3. All teams must submit a completed entry application by July 12. Entry fee is free. Gate admission may be charged.
- 4. There will be a meeting at 3:00 p.m. to go over rules and distribute steaks and team numbers.
- 5. Judging will take place at 6:30 pm. Judging will be staggered in 10 minute intervals based on team number.
- 6. Each team must have a working fire extinguisher in their grilling area.
- 7. Each team will be assigned a cooking space. Electric will be provided.
- 8. Size 12' x 20' approximate booth size and teams are responsible for own canopy or cover if desired. Set up will be outside and possibly unshaded.
- 9. All teams must provide grilling equipment and grills, utensils, coolers, and supplies to prepare meat.
- 10. Charcoal, gas or electric grill.
- 11. Meade County Cattlemen's Association will provide four 8 ounce sirloins per team.
- 12. No other beef to be present other than the sirloins provided. If any other beef is found, team will be disqualified.
- 13. Cooking teams will provide any seasonings, juices, or rubs.
- 14. Steaks should be cooked to a minimum of 145 degrees or medium rare degree of doneness.
- 15. Side dish required—Must be cooked on the grill prepared on site and served alongside sirloin.
- 16. Food safety handling and guidelines must be followed.
- 17. Meade County Cattlemen's Association will provide clamshell plates for presentation with team number.
- 18. Grillmaster is responsible for conduct of team. Unacceptable conduct will be grounds for disqualification. Area will be cleaned and approved by committee member before leaving.







College of Agriculture, Food and Environment Cooperative Extension Service

Pre-Fair Event 22nd Annual Fair Fest 5K & 1-Mile

7:40 a.m. 1-mile run/walk • 8 a.m. 5K

Proceeds donated to the MCHS Track and Cross Country teams.

ENTRY FEE: \$15 for one race, if received by July 15; \$20 day of race. Please return all entries to: MCHS Track and Cross Country, 3. Barrel Train Rides. c/o Larry Garner, 108 Rolling Trail, Brandenburg, KY 40108 **LOCATION:** Meade County Fairgrounds.

COURSE DESCRIPTION: This 5K course begins and ends at the Meade County Fairgrounds. The first 2 miles consist of a continuous gradual downhill before heading back to the finish. There are a few hills in the last mile before finishing at the fairgrounds. T-shirts awarded to the first 100 entrants.

AWARDS: AGE DIVISIONS: 14 & under, 15-19, 20-24, 25-29, 30-34, 35-39, 40-44, 45-49, 50-55, and 56 and up.

FOR MORE INFORMATION, CALL: 270-422-1734 or visit www.meadexc.com

Saturday and Sunday July 20 and 21 2019

Antique Tractor & Engine Show

SUPERINTENDENTS:

Alan Thomas 270-998-6129, Neal Dodson 270-945-2214

- 1. All makes & models welcome to display.
- 2. Featuring Massey Harris.
- 4. Lawn Mowers.
- 5. Related antique farm equipment.
- 6. Farm demos.
- 7. Activities for tractors, engines & lawn mowers.
- 8. Kid's Pedal Pull.





Saturday, July 20, 2019

Department A: Open Breeding Stock Beef Show

5:30 p.m. Livestock Barn

SUPERINTENDENTS: Lydia Richardson, 270-945-9628. **PRIZE MONEY:** First place, \$25; Second place, \$17; Third place, 12. Winter Bull Calves \$12; Fourth place, \$10; Fifth place, \$7. Champion will receive 13. Senior Bull Calves trophy and rosette; Reserve Champion will receive rosette.

COMMERCIAL DIVISION, ANGUS DIVISION, HEREFORD/POLLED HEREFORD DIVISION. **AOB DIVISION**

(Other Breeds will include representatives of all breeds, either purebreds or percentage.) A minimum of 8 total head in any one breed other than those listed must be entered to qualify for a separate division. Otherwise, they must show in the Other Breeds Division.

- 1. Junior Heifer Calves (Calved Jan. 1-April 30, 2018).
- 2. Winter Heifer Calves (Calved Nov. 1-Dec. 31, 2017).
- 3. Senior Heifer Calves (Calved Sept. 1-Oct. 31, 2017).
- 4. Late Summer Yearling Heifers (Calved July 1-Aug. 31, 2017).
- 5. Early Summer Yearling Heifers (Calved May 1-June 30, 2017). 23. Cow/Calf Pair (any age)
- (Calved Mar. 1-April 30, 2017). 6. Spring Yearling Heifers
- 7. Junior Yearling Heifers (Calved Jan. 1-Feb. 28, 2017).
- 8. Senior Yearling Heifers (Calved Sept. 1-Dec. 31, 2016).
- 9. Grand Champion Heifer Trophy & Rosette \$100 (All first place class winners must be led into ring to compete.)

Grand Reserve Champion Heifer Rosette \$50 Sponsor: Stith Big D Angus

10. (All first place class winners and second place winner in class that produced Grand Champion Heifer.)

Sponsor: Stith Big D Angus

11. Junior Bull Calves (Calved Jan. 1-April 30, 2018). (Calved Nov. 1-Dec. 31, 2017).

(Calved Sept. 1-Oct. 31, 2017).

14. Late Summer Yearling Bulls (Calved July 1-Aug. 31, 2017).

15. Early Summer Yearling Bulls (Calved May 1-June 30, 2017). 16. Spring Yearling Bulls (Calved Mar. 1-April 30, 2017).

17. Junior Yearling Bulls (Calved Jan. 1-Feb. 28, 2017).

18. Senior Yearling Bulls (Calved Sept. 1-Dec. 31, 2016).

19. Two-Year-Old Bulls (Calved Mar. 1-Aug. 31, 2016).

20. Other Age Bulls

21. Grand Champion Bull Trophy & Rosette \$50 (All first place class winners must be led into ring to compete.) Sponsor: Meade Stock Farm

22. Reserve Grand Champion Bull Rosette \$25 (All first place class winners and second place winner in class that produced Grand Champion Bull.)

Sponsor: Meade Stock Farm Trophy & Rosette \$50

- 1. Champion Youth Showmanship (9 to 13 years) Trophy & Rosette
- 2. Reserve Champion Youth Showmanship (9 to 13 years) Rosette
- 3. Champion Intermediate (14-18 years) Trophy & Rosette
- 4. Reserve Intermediate Showmanship (14-18 years) Rosette
- 5. Champion Adult Showmanship (19 and up) Trophy & Rosette
- 6. Reserve Champion Showmanship (19 and up) Rosette
- 7. Novice (up to 8 years)

Showmanship animals must be breeding stock entered in one of the above classes.

Cornhole Tournament

7 p.m.

Farm Bureau Community Building

SUPERINTENDENTS: Anthony Brown, 270-268-5552 • Gerry Lynn, 270-422-4343 • Day of tournament – Fair Office, 270-422-2000 1. 1 point for a bag on the board.

PREREGISTER: Contact Anthony Brown, 270-268-5552

PRIZE: 1st., \$300, 2nd., \$200, 3rd., \$100

RULES

BLIND DRAW - if uneven number of people have signed up, after 15 min. and no one else signs up money will be returned.

- 1. Check-in 5:30 6:30 p.m. located at the Meade County Farm Bureau Building. Tournament starts at 7 p.m. until finished.
- 2. Must be 18 years old or older to participate.
- to the front of the other board.
- 4. Each team will use 4 bags of the same color.
- 5. Teammates stand across from each other and use the same color
- 6. All bags should begin at same side of board and with each player rotating each throw.
- 7. All players must throw from behind Foul Line or Throw Will Not Count! Superintendents will be watching players.
- 8. Game continues by alternating throws between the two opponent players until all 8 bags have been thrown.
- 9. The team who wins the round will throw first in the next round.

SCORING

- 2. 3 points for a bag in the hole.
- 3. 0 points for a bag that lands off the board.
- 4. If a bag hits the ground then bounces up onto the board then that bag should be taken off the playing surface before any more bags are thrown.
- 5. The points cancel each other out. Example: If Team A gets 2 bags on the board and 1 bag in the hole (5 points) and Team B gets 3 bags on the board and 1 bag in the hole (6 points) Team B would get 1 point.
- 3. The two boards will be 27 feet apart from the front of one board 6. The game continues until one team reaches 21 points. A time limit may be imposed due to the number of entries.

CONTRIBUTORS:

Farm Bureau Ins. • Big O Tires Meade Co. Atty, Jessica Brown Roberts Fashion Floors • Meade County Messenger State Representative, Nancy Tate • Fort Knox Federal Credit Union • Meade Co. Sheriff, Phillip Wimpee Mr. & Mrs. Gary Chapman, Magistrate 4th District





Western Horse Show

4 - 5:30 p.m. Warm-ups • 6 p.m. Show Starts
Subject to change
Horse Arena



\$5 ground fee per horse/no gate fee

\$1,200 added money, 80% payback

SUPERINTENDENTS: Matt Fackler 270-668-7447 • M.J. Popham 270-547-9510

Warm-up Barrels and Poles	\$5
1. Peewee Poles – (riders 10 yrs. & under)	
2. 3-D NPBA Youth Poles – (riders 18 yrs. & under) – \$100 added	
3. 3-D NPBA Open Poles – \$200 added	\$22
4. Open Rescue Race – \$100 added	\$15
5. Open Flags – (2-D 1/2 sec split with 10 entries) – \$200 added	\$15
6. Peewee Barrels – (riders 10 yrs. and under)	\$5
7. 3-D IBRA Open Barrels – (4-D with 100 horses) – \$500 added	
8. 3-D IBRA Youth Barrels – (riders 18 yrs. & under) – \$100 added	\$17
9. IBRA Adult Barrels – (18 -39 yrs) rollover option to open	\$17
10. IBRA Master Barrels – a(rollover option from open)	\$17

Classes 1 and 6 – 100% payback plus trophy and ribbons. If you run this class you CAN NOT RUN YOUTH.

Classes 2, 3, 4, 5, 7, 8, 9 and 10 will receive monogrammed halters

Classes 2, 3, 7 and 8 will be one second split

Classes 2 & 3 include a \$2 NPBA fee not included in payback

Classes 7, 8, 9 and 10 include a \$2 IBRA fee not included in payback

Classes 4 and 5 will only have added money with 10 or more entries

SHOW RULES AND REGULATIONS

- 1. No classes will be added.
- 2. All out-of-state horses shall have an official health certificate not more than 30 days old.
- 3. All horses must have a negative Coggins test performed within 12 months of the show.
- 4. Once exhibitors are called for their run, the exhibitors have 1 minute to enter the ring, after which the gate will be closed. Any exhibitor not in the ring by that time will not be admitted and will be disqualified. Please cooperate by being on time. Once entering the showring, the exhibitor has 45 seconds to begin their run.
- 5. Protest: A protest must be in writing, signed and addressed to the chairman of the show and accompanied by a deposit of \$25. It must be received by the chairman by the end of the show. If the protest is sustained, the deposit shall be returned. If not sustained, the deposit shall be forfeited to the Meade County Fair Horse Show.
- 6. The Meade County Fair Horse Show is a member of the Kentucky Association of Fairs and Horse Shows and the Kentucky Quarter Horse Association.
- 7. The horse show committee will not be held responsible in case of accidents or theft. All precautions will be taken for the protection of riders, and their animals, but no responsibility will be assumed by the Meade County Fair Board.
- 8. The show will be run according to the IBRA and NPBA rules that apply.
- 9. No practice runs allowed between classes. Anyone doing so will be disqualified.
- 10. Each class entry closes when the preceding class begins. Late entries will be left to the discretion of the superintendents.
- 11.NO REFUNDS.
- 12. Knocked over barrel in IBRA classes is a no time. Knocked over pole in NPBA is a no time.
- 13. \$2 IBRA fee per entry is included in the entry fee of Classes 7, 8, 9 and 10 and is not included in the payback.
- 14. Youth Classes Rider 18 yrs. and under
- 15. Peewee Classes Rider 10 yrs. and under
- 16. Announcements day of show take precedence over printed material in catalogs or show bills. IBRA Masters only qualify to run Class 13. Rider has option to roll time from open; must pay both entry fees. Payback will be 80%.
- 17. Fair Office subject to close at midnight. In event that this happens any winnings past that point will be mailed or can be picked up at fair office the following week.

CONTRIBUTORS:

Medley's Heating, Cooling & Plumbing • Ford Lawn Service • Crop Production Services of Ekron
The Shop • Hardinsburg Tire • Lancaster Electric • Masterson's Auto Parts & Salvage • Wright's Implement of Hardinsburg
Dr. Todd Ray, Leitchfield Veterinarian Clinic • Myers Concrete Products

Fair Board Member Andrew Ford

BETH CHANDLER Newsroom Coordinator

drew Ford. Ford is the son post-fair clean-up. of Charlotte and Rodney operator of Ford's Lawn Ser- volunteer basis. vice LLC here in Branden-

former deputy sheriff.

every year."

For the past three years, support you and get behind show your support!"

house during the truck and not the position for you." tractor pulls and eventually ty Fair Board in 2019 is An- also volunteered to help with in the past.

Ford and has been a Meade community don't know, Ford been surprised by the year-County native his whole life. said, was that the entire fair round planning the board Ford is married to wife Ken- board, and all the workers does for the fair, and I'm not netha Ford and has one son, who make the fair such a surprised by much as a busi-Drew. He is also the owner- success, do so entirely on a ness owner."

Ford began attending the life to provide something for joys going on getaways with Meade County Fair when he the whole community," Ford his family and attending was a child with his father, a explained. "We use our per- tractor pulls. mer deputy sheriff. sonal time and equipment "I just want to thank the "As I got older," Ford said, for the fair. And it requires a fair board for allowing me "I started participating in the lot of support from your fam- this opportunity," Ford said. fair by driving the tow trac- ily, too. My wife and son have "I look forward to this year's

Ford has helped in the pit you, [fair board member] is

Ford has been fortunate, took over as coordinator. For he said, to have been able to New to the Meade Coun- the last four years, Ford has work closely with the board

> "I knew what I was get-What many people in the ting into," he said. "But I've

When not busy working "We take a lot of time out at either his own business or of our own jobs and personal with the fair board, Ford en-

tors, and helping out more both gotten involved. If you fair and all the fairs to come. Andrew Ford is one of two new don't have a family that will Be sure to come out and faces sitting on the Meade



County Fair Board this year.



Fair Board Member Lance Padgett

BETH CHANDLER Newsroom Coordinator

Being welcomed to the Meade County Fair Board for the 2019 fair season is Lance Padgett.

Padgett has been a native Meade Countian his whole life. He works as a senior engineer construction manager with Windstream Communications and is a member of St. Mary Magdalen of Pazzi Church in Payneville.

Padgett has attended the Meade County Fair for many years before coming on to the board.

"I've known a few of the fair board members for years and have interacted with them throughout the community for many years," Padgett said. "One of the fair board members contacted me and, after a few conversations and a face-to-face meeting with the fair board, I was one of two [new members] selected."

What many people in the community don't know, Padgett said, is the amount of time and energy it takes to plan, coordinate, and implement a successful fair year after year.

"The fair is only a week long," Padgett said, "but a years' worth of work is required for it all to come together."

"It's strictly a volunteer position that folks choose to be a part of to help ensure their family and friends will continue to enjoy the fair for the years to come," Padgett

explained about the efforts of the all-volunteer board.

When asked what advice he would give someone interested in a position on the fair board, Padgett said "Go for it! The fair board is made up of hardworking ladies and gentleman that work closely with many folds to help provide the community with the best county fair in the state, and I am glad to be a part of it."

board business, Padgett en- season. joys spending time with family and friends.

plus!" Padgett said.

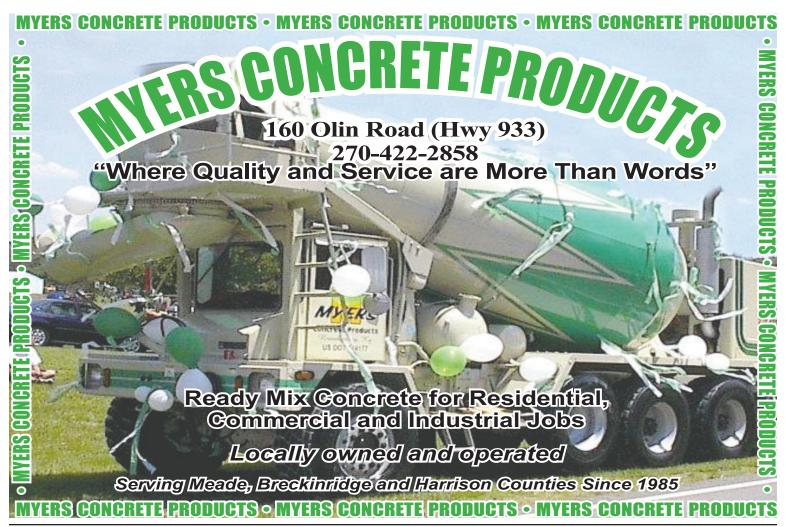
porting him.

for welcoming Sarah, Ava, what it is today!"



Lance Padgett is one of the two new additions to the Meade When not focusing on fair County Fair Board for the 2019

and I to the family — we are "Anything outdoors is a all looking forward to making great memories together! Last, Padgett would like to but not least, all the sponsors, thank his wife for always sup-vendors, fair board members, superintendents, volunteers, "[I] also want to thank the and participants throughout fair board and their families the years that have the fair



Jackpot Swine Show

10 a.m. Livestock Arena

SUPERINTENDENT: Fred Sipes, 270-668-2783 • Patrick Hobbs, 270-268-5955

PREMIUMS: First \$25, Second \$20, Third \$15 **Showmanship:** 100% payback per division

No gate fee, \$25 entry fee per head, \$5 showmanship fee

RULES

- 1. Purebred classes will be offered. All purebred animals must have valid registration papers.
- 2. All exhibitors must be 21 years of age or younger as of January 1, 2019.
- 3. All hogs and exhibitors must be registered by 9:30AM (EST).
- 4. Maximum weight limit for market hogs is 285lbs. There is no minimum weight.
- 5. Classes will be subject to a random 15lb weigh back.
- 6. Only barrows and gilts are eligible to show.
- 7. Pens will be first come first serve. There will be plenty of room adjacent to barns to show off trailers.
- 8. Gilts may be entered in both breeding and market divisions with the payment of two entry fees.
- 9. Showmanship divison will be determined by age on January 1, 2019.
- 10. Showmanship Divisions: Novice (8 and younger), Junior (9-12), Intermediate (13-16), Senior (17-21)
- 11. All hogs must have a valid premise ID.
- 12. All pigs must have valid health papers. Papers will be checked. NO EXCEPTIONS!
- 13. Exhibitors must provide their own bedding. No straw!
- 14. The Meade County Fair is not responsible for any injuries, accidents, or stolen/damaged property.
- 15. Rules and regulations are subject to change.
- 16. All decisions made by show superintendents and the fair board are final.

Grand Market	Banner and \$500
Reserve Market	Banner and \$300
3rd Overall Market	Banner and \$100
Grand Breeding Gilt	Banner and \$500
Reserve Breeding Gilt	Banner and \$300
3rd Overall Breeding Gilt	Banner and \$100



Western Horse Show

Noon Horse Arena

Superintendents: Steve and Sandy Dowell 270-497-4510 or email sd0044@bbtel.com

1. Lead Line Pony - (riders 8 yrs. & under)

2. Open Halter - (\$50 added with 10 entries)	\$10
3. Open Showmanship - (\$50 added with 10 entries)	\$10
4. Youth Showmanship (Handler under age 16)	\$10
15 Minute Break	
5. Open Western Pleasure - (\$50 added with 10 entries)	.\$10
6. Ranch Horse Pleasure (no silver trimmed tack)	\$10
7. Ladies Western Pleasure	\$10
8. Open Walk Trot	\$10
9. Youth Walk Trout - (riders under age 16)	
10. Youth Western Pleasure - (riders under age 16)	
11. Men's Western Pleasure	\$10
15 Minute Break	
12. Youth Horsemanship - (riders under age 16 under)	\$10
13. Open Horsemanship	
14. Freestyle Reining - (Bring your own music on cd)	

Classes #1 – No entry fee, ribbons and trophies to all Classes #2 - 14 \$10 entry fee with payback of \$40, \$30, \$20, \$10 Pattern will be posted for Horsemanship classes

All horses must have Negative Coggins test and health certificates; All youth are strongly advised to wear helmets



Fair Parade

2:30 p.m.

Begins at St. John Church and end at the fairgrounds For more information, call:

Joe and Katie Carter 270-750-0056 Ashley and Kyle Mattingly 270-750-0239 Billy and Abby 270-750-0054

NO THROWING CANDY! IT MAY BE HANDED OUT ONLY!

Any type of entry may participate: clowns, floats, horses, farm implements, bands, bicycles, commercial, antique cars, antique tractors, etc.

No three-wheelers, four-wheelers, motorcycles, etc. allowed, except when pulling a float. Floats need to be on grounds and finished by 1:30 p.m.

Trophies and prize money awarded as follows:

FLOATS - \$150 – 1st place; \$100 – 2nd place; \$75 – 3rd place. **BEST HORSE-DRAWN VEHICLE** – Trophy & \$25

TROPHIES WILL BE AWARDED TO:

Best Dressed Horse & Rider; Best Dressed Western Horse & Rider. \$25 awarded to Best Group: best group could be on a float, on foot or horses, etc.

\$5 and ribbon to boy with best decorated bicycle.

\$5 and ribbon to girl with best decorated bicycle.

Ribbons will be given to boys and girls who place 2nd and 3rd in the best decorated bicycle event. Bicycles meet behind St. John Convent.

26th. Annual Community Gospel Sing

4 p.m.
Farm Bureau Community Building

This year's featured Gospel Sole Artist is (Mark Bishop) formally with "The Bishops" for Waco, KY. Mark has one of the most distinctive voice is Gospel Music. He is noted for his songwriter's ability. He has appeared on Nashville Now, The Grand Ole Opry, The Gaither Homecoming TV Series and many other venues. Mark has 26 songs in the Top



20 and three #1 songs listed in the Singing News Magazine. He was named for Son of the Year by Southern Gospel Songwriter's Association. There will be other local singers performing. If you would like to participate or need more information call Gary Benham 270 828-8447 or Rick Stith, 270 668-3078.

Community Worship Service

6:30 p.m. Farm Bureau Community Building

Led by members of area churches Sponsored by the Meade County Ministerial Association



Fair Person of the Year Award Goes Five Ways

BETH CHANDLER

Newsroom Coordinator

Every year, the Meade County Fair Board awards a Fair Person of the Year Award to an individual who has volunteered their time during the Meade County Fair. The only requirement is that the recipient of the award can't be a Fair Board Member.

This year, the Board couldn't decide on just one outstanding volunteer and decided to break from tradition and hand out two awards.

The Billy Sipes Family and Grant Wiles were those honored.

Both Billy Sipes, the third district magistrate, and Grant Wiles, who works for Brandenburg Telecommunications, are lifelong Meade Countians. The Sipes family got involved with the fair because the children show swine and, wanting to ensure the new barn was ready in time, helped with cleanup and finishing touches last vear. Wiles has volunteered with post-event clean-up and other odd jobs for over a decade.

Both wanted to thank the Fair Board for their nominations and hard work, their families, and everyone who helps make the Meade in the state.



In an unusual turn of events, the Fair Board not only handed out two Fair Person of the Year Awards, due to a tie. One of those recipients was the Billy Sipes Family (son, Will; father, Billy; daugh-County Fair one of the best ter, Malley; and mother, Melody), rather than a single individual. The other recipient was Grant Wiles (right).



Brandenburg City Police

"Keeping Our Community Safe" www.brandenburgpolice.com

Parking Lot Escorts • Information & Directions • Lost Children Traffic Control • Safety & Security





The Brandenburg Police Department and the Citizens On Patrol look forward to providing these services and many more for the 2018 Meade County Fair.

We will be located in the Emergency Services Command Post Building.

Monday, July 22, 2019

4-H/FFA Rabbit Show

Check-in 8:30 a.m. • Judging 10 a.m. Goat Barn

All classes open to Meade County 4-H members (9-18 years old) SUPERINTENDENT: Patrick McCoy, 270-547-8284 and Cloverbuds (5-8 years old).

Awards for Grand and Reserve Grand Champions will be awarded. Unless otherwise indicated all classes are: Blue-\$4.50; Red-\$2.50; White-\$1.50

RULES AND REQUIREMENTS

- 1. Exhibitors must have completed the required six (6) hours of 2. All birds will be tested by Kentucky Department of Agriculture educational meetings/and or shows. All exhibitors must turn in 3. Birds must be 6 months or older a completed project record sheet.
- 2. All rabbits shall be identified by an ear tattoo. Rabbits shall be owned and under continual care of exhibitor.
- 3. All rabbits on check-in date (Monday, July 22, 2019) will be checked for health problems and can be disqualified.
- 4. This is a carrier show.
- 5. Each 4-H exhibitor can show five (5) rabbits.
- 6. All rabbits will be released following the 4-H Rabbit Show.

.11 1

The following classes will be accepted:	
1. New Zealand – all colors	Ribbon
2. Californian	Ribbon
3. Flemish Giant – all colors	Ribbon
4. Mini Rex – Mini -all colors	Ribbon
5. Lionheads	Ribbon
6. Lop Ears – Holland/mini	Ribbon
7. Jersey Wooly	Ribbon
8. Dwarf – Hotots/Netherland Dwarfs	Ribbon
9. All other 4 class breeds.	Ribbon
10. ALL other 6 class breeds	Ribbon
11. Grand Champion	Plaque
12. Reserve Grand Champion	Plaque





4-H Poultry Show

Check-in 9 a.m. • Judging 10:30 a.m. Goat Barn

All classes open to Meade County 4-H members only! Blue ribbon-\$4.50; Red ribbon-\$2.50; White ribbon-\$1.50

RULES

- 1. One bird per exhibitor

- 4. Exhibitor must have attended the June 13 4-H Poultry club meeting of the current year.
- 5. Birds must be picked up by 2:00 pm day of show.

CLASSES

1. Standard Breed Ribbon 3. Best Presentation Plaque Ribbon 4. Clover Buds 2. Rare Breed Rosette



TWO Locations

Serving Meade and Hardin Counties! **Brandenburg and Radcliff**





270-351-1121

849 S. Dixie Blvd, Radcliff, Ky 40160 www.baccradcliff.com

Mon. - Fri. 8 a.m. - 6 p.m. • Sat. 8 a.m. - 1 p.m.



Brandenburg **270-422-3395**

1210 Old Ekron Rd Brandenburg, Kentucky

Mon. - Fri. 8 a.m. - 6 p.m. • Sat. 8 a.m. - 1 p.m. www.bgaccbrandenburg.com

Monday, July 22, 2019

4-H/FFA Swine Shows

5 p.m. Livestock Arena

All classes open to Meade County 4-H/FFA Members only **SUPERINTENDENTS:** Fred L. Sipes 270-668-2783, Stacy Sipes 502-554-6076 and Whitney Metcalf 270-668-2811

RULES

PREMIUMS: Blue \$10, Red \$7, White \$5

- 1. All 4-H/FFA swine must be on the fairgrounds by 9:00 am, Monday, July 22, 2019, and ready for weigh-in at 10:00 am.
- 2. Every exhibitor is responsible for cleaning stall area. **Absolutely no** sawdust.
- 3. There will be a \$50 charge to anyone leaving an unclean stall area.
- 4. Classes will be divided after weigh-in. Swine must weigh 220-280 lbs.
- 5. The local committee will exercise all reasonable precautions to prevent injuries or losses but will not be responsible for mishaps, injuries, losses or deaths that may befall animals or people during this event.
- 6. Exhibitors are expected to treat their animals in a manner consistent with good animal husbandry and display proper sportsmanship at all times. Failure to comply may result in disqualification of exhibitor if so recommended by the local show committee. Each local committee shall have the authority to interpret and enforce all rules.

4-H/FFA Showmanshin

7 11/1 171 Silowinansinp	
1. FFA Showmanship (Juniors & Seniors)	Banner
2. FFA Showmanship (Freshman & Sophomore)	Banner
3. 4-H Senior Showmanship, age 14-19	Banner
4. 4-H Intermediate Showmanship, age 12-13	Banner
5. 4-H Junior Showmanship, age 9-11	Banner

6. All class winners will compete for 4-H/FFA Grand Showman

Contributed by: JC Hilltop Farm

7. Cloverbud exhibitors, age 5-8 (open to Meade County youth only) Rosette

Swine may be furnished by the Meade County Swine Club members

4-H/FFA Market Hog Show (Barrows and Gilts)

- 1. FFA Lightweight
- 2. FFA Middleweight
- 3. FFA Heavyweight

1111110uv y weight	
FFA Champion Market Hog	Banner
FFA Reserve Champion Market Hog	Banner

- 1. 4-H Lightweight
- 2. 4-H Middleweight
- 3. 4-H Heavyweight

4-H Champion Market Hog Banner 4-H Reserve Champion Market Hog Banner 4-H/FFA Grand Champion Market Hog \$150 Cash

Contributed by: K & P Farms

4-H/FFA Reserve Grand Champion Market Hog \$75 Cash

Contributed by: Nutrien Ag – Cecilia, Greg Thomas

4-H/FFA Premier Exhibitor

Junior	\$15.00
Intermediate	\$15.00
Senior	\$15.00
Champion Premier Exhibitor	\$25 and Chair
Contributed by: FL Sipes Farms	

4-H/FFA Swine Club Record Book Contest

Prize: First \$25.00, Second \$15.00, Third \$10.00 Contributed by: Mark Redmon Highlift Service

- 1. All Meade County 4-H/FFA members who exhibited a hog in the swine show are **REQUIRED** to enter.
- 2. Record Books must meet requirements specified by swine club leaders.
- 3. Final judging will take place in early fall.

Umbarger Feed will be provided to select champions announced day of show from Bell's Angus Farm, Irvington, KY.

4-H/FFA Swine Breeding Gilt Class

Premiums: Lightweight: First \$25, Second \$20, Third \$15, Fourth \$10, Fifth \$5

Heavyweight: First \$25, Second \$20, Third \$15, Fourth \$10, Fifth \$5

- 1. Breeding gilt classes are open to 4-H/FFA members only.
- 2. Each exhibitor may show one hog in the class.
- 3. Gilts exhibiting in the breeding gilt division **CANNOT** be shown in the Market Hog Show.
- 4. Breeding gilts will be divided into weight classes after weigh-in.
- 5. An overall grand champion will be selected from the weight divisions.

Grand Champion Breeding Gilt \$150 Cash Contributed by: K & P Farms

\$75 Cash

Reserve Grand Champion Breeding Gilt

Contributed by: Hardesty Farms & Greenhouses - Nicholas Hardesty

2450 Squire Boone Rd., Mauckport, IN 47142 Only 14 miles south of Corydon, IN at the intersection of State Rd. 135 and Squire Boone Rd. Exit 105 CORYDON SR 135 Squire Boone Rd OHIO RIVER BRANDENBURG KY Toll Free: 1-800-428-2987 Fax: 1-812-732-4329 www.135auto.com Many thanks to all our KY customers Family owned and operated since 1973

\$50 Cash

Monday, July 22, 2019

Miss Meade County Fair Pageant

6 p.m.

Farm Bureau Community Building

DEADLINE FOR ENTRY, JULY 9, 2019 • SPONSOR FEE \$40 (cash or money order only)

Winner will be crowned at Meade County Fairgrounds and will compete in the state contest for the title of Miss Kentucky County Fair. PAGEANT DIRECTOR Amy Haynes, 270-828-5154/270-668-2787 • ASSISTANTS Maggie Love, 270-422-3597 • Bridget Love, 270-668-5370

IN ORDER TO PARTICIPATE:

- 1. A contestant must have reached 16th birthday and cannot have reached 22nd birthday when the local contest is held on July 22. Birth certificates required for all contestants.
- 2. Contestants must be residents of Meade County no less than one year prior to the Meade County Fair.
- 3. Contestants must be single. (Never married, had a marriage annulled or had children.)
- 4. Winner must be able to attend opening day ceremonies at the Kentucky State Fair to assist with the state level Little Miss and Master Pageant.
- 5. Winner and her court must be willing to participate in award presenting events as needed throughout the entire week of the Meade County Fair.
- 6. Judging will be on the basis of poise, personality, posture, beauty, general appearance and stage presentation. Interview is 20%, one-piece bathing suit is 40% and one piece evening gown is 40%.
- 7. Miss Congeniality will be selected by the contestants.
- 8. People's Choice Award will be selected by an audience vote.
- 9. The winner will represent Meade County in the Miss Kentucky County Fair Pageant in January 2020 at the Galt House East in Louisville, Ky. a.) Contestant will be required to consult with both the pageant committee and a panel of experienced individuals in regard to clothing, makeup, hair, etc...prior to their purchases/changes for the January pageant. b.) The committee will also provide the opportunity for pre-pageant interviews and a complete dress rehearsal prior to the event.
- 10. The winner will receive roses and a crown along with: (1) \$100 cash. (2) \$150 towards her wardrobe for the state pageant. (3) \$250 scholarship to be awarded upon enrollment in college (Must be no more than 5 years from crowning.)
- 11. Other awards: First runner-up: \$75, roses and trophy Second runner-up: \$50, roses and trophy Third runner-up: \$25, roses and trophy Miss Congeniality: \$25, roses and trophy People's Choice: roses and trophy
- 12. In the event that the winner has not, or does not, meet the above stated rules, the first runner-up will then represent Meade County in the state pageant.



Above (L to R): First Runner-Up: Sydney Muncy, Second Runner-Up: Kelsey Sutton, The 2018 Miss Meade County: Meg Haynes, Third Runner-Up: Sydney Powers, People's Choice: EmmaRae Durbin, Miss Congeniality: Natalie Wilkin's.

MEADE COUNTY FAIR OUEENS 1947 Miss Teresa Greenwell 1968 Miss Diane Mitchell 1985 Miss Lisa Goins **2002** Miss Jennifer Padgett **1969** Miss Marta Craig 1986 Miss Renee Hayes **1948** Miss Carolyn Jean Sipes **2003** Miss Bethany Whelan 1970 Miss Mary Whelan 1987 Miss Sisi Shacklette **1949** Miss Mary Bondurant **2004** Miss Ashley Embrey 1950 Miss Jo Ann Bruner 1971 Miss Sandra Payne 1988 Miss Nicole Nofsinger **2005** Miss Danielle Foushee 1989 Miss Kari Thompson **1951-55** No Oueens 1972 Miss Amanda Sermonis **2006** Miss Lindsay Roberts 1956 Miss Virgie Peckenpaugh 1973 Miss Kim Smith 1990 Miss Carol Carter **2007** Miss Sarah Adkisson Mr. Kenneth Shelton (King) 1974 Miss Nancy McCov 1991 Miss Shannon Crabtree 2008 Miss Audrey Straney **1957-58** No Queens 1975 Miss Tami Siewert 1992 Miss Lori M. Crutcher **2009** Miss Elizabeth Madison 1976 Miss Janet Leigh Pack 1959 Miss Virginia Burnett 1993 Miss Amy Love 2010 Miss Cindy Padgett 1960 Miss Shirley Ann Claycomb 1977 Miss Kathy Wnukoski 1994 Miss Solitaire Shacklette 2011 Miss Kelsi Stull 1978 Miss Vickie Wyatt 1995 Miss Katie Shireman 1961 Miss Connie Ledford 2012 Mallory Wathen 1962 Miss Sandra Bartley 1979 Miss Alicia Gail Padgett **1996** Miss Krystal Staples 2013 Joy Straney 1997 Miss Jessica Stull 1963 Miss Sandi Dziurgalski 1980 Miss Stacy Lawson **2014** Erica Rhodes **1964** Miss Karen Stivers 1981 Miss Jane Richardson 1998 Miss Sarah Shireman 2015 Bethany Roberts 1982 Miss Deena Casalengo 1965 Miss Rose Mary Brown 1999 Miss Clarissa Foushee **2016** Halle Hockman 1983 Miss Julie Anderson 2000 Miss Tiffany Medley 2017 Hannah Hockman **1966** Miss Linda Smith 1967 Miss Becky Bickett **1984**Miss Lisa Compton 2001 Miss Callie Adkisson 2018 Meg Haynes

Youth Talent Contest

Farm Bureau Community Building

SUPERINTENDENTS: Stephanie Parker 270-863-2055, email sparker@ bbtel.com to sign up.

RULES

- 1. Entries must email sparker@bbtel.com and made no later than July 18. Complete rules given at registration.
- 2. Act must not be over four minutes long.
- 3. Any type of clean talent admitted as follows: twirling, dancing, vocal, instrumental, pantomime, acrobat, comedy act, variety act. Can be single or group acts.
- 4. There will be three divisions: Division I ages 9 and under, Division II – ages 10 through 14, Division III – ages 15 through 20.
- 5. Acts will be limited in each division.
- 6. The age limit is 20 years and under and contestants must be a resident of Meade County. Contest is for amateurs only.
- 7. The winner in each division will receive a trophy, second and third prize winners will receive ribbons. The overall champion will receive a trophy.
- 8. The overall champion will compete in the state contest at the Kentucky 10. Miniature Halter Spotted or Multicolored State Fair and must be between 13-20 years of age.
- 9. Any previous grand champion will not be eligible to enter.

COMPLETE RULES WILL BE GIVEN AT REGISTRATION.

CONTRIBUTOR: B&J Video **DEFINITION OF CATEGORIES FOR** STATE FAIR COMPETITION

Vocal: Shall consist of a performance by a vocalist(s). An instrumental ac- 18. Old Time Country Pleasure – Walk and favorite gate. Riders over age 50 companiment by the performer or others is allowed, but must assume the pure 19. Paso Fino Performance character of an accompaniment. The test shall be whether the performance 20. Open Costume Class would stand alone if accompaniment was removed. No voice, voices, record or tape with vocal utterance may be used for accompaniment. This includes recorded live voices and voices that are produced and recorded synthetically (i.e. synthesizers or digitally sampled).

Instrumental Solo or Band: Shall consist of a solo instrumental performance without vocal utterance or a band. In instrumental solo, the only accompaniment allowed is a live or taped acoustical piano. If the instrument is piano, no accompaniment is allowed. In the use of electronic keyboard, the contestant must create all sound live.

Dance Solo and Ensemble Categories: Shall consist of a performance by a dancer or dancers. Accompanists are permitted, but must not assume visual importance. Acrobatics or gymnastics will be judged in another category. Vocal performance will not be judged.

Acrobatic/Gymnastic Solo or Group: Shall consist of a solo or group performance. At least one-third of the performance must be acrobatics or gymnastics, but no more than two-thirds should be acrobatic or gymnastic movements. This should be a choreographed performance.

Variety: Shall consist of a performance by one or more persons. This category is intended to provide a proper showcase for those acts not listed in any other category, ex.: ventriloquist, juggler, comedian. (A vocalist or vocal group accompanying themselves would not normally meet this test.) Assignment to this category is at the discretion of the State Fair. Performers who fit the description of another category may not appear in the Variety category. **Song and Dance:** Shall consist of a performance by one or more persons including both song and dance. At least one-third of the performance must be song and at least one-third must be a style of dance. Performers who fit the description of another category may not appear in the Song and Dance category.

English and Miniature Horse Show

7 p.m. Horse Arena

Member of the Kentucky Association of Fairs and Horse Shows. **SUPERINTENDENTS:** Steve and Sandy Dowell 270-497-4510 or email sd0044@bbtel.com put "Miniature Horse Show" in subject line. Shannon Smith and Brian Wilkens.

Class 1 and 2 no entry fee, ribbons and trophies to all. All other classes – \$10 entry fee, payback – \$40, \$30, \$20, \$10

- 1. Lead Line: Any breed, Rider under age 8
- 2. **Tiny Tot Halter** Handler under age 8, assisted by adult (No stallions)
- 3. **Open Halter** Any breed except miniatures
- 4. **Miniature Halter** Weanlings & yearlings (stallions, mares, geldings)
- 5. **Miniature Halter** Stallions, age 2 and over
- 6. **Miniature Halter** Geldings, age 2 and over
- 7. Miniature Halter Mares, age 2 and over
- 8. Miniature Halter Open all age horses
- 9. **Miniature Halter** Shown by youth, 17 yrs. & under
- 11. **Open Showmanship** Any breed
- 12. **Youth Showmanship** Any breed, handler 17 yrs. & under
- 13. Open Walk and Favorite Gait
- 14. Youth Walk and Favorite Gait Riders 17 yrs. & under
- 15. Miniature Horse Open Pleasure Driving
- 16. Miniature Horse Youth Pleasure Driving Driver 17 yrs. & under
- 17. Paso Fino Pleasure

Classes might be added, changed or eliminated at the discretion of the judges and show superintendents.

Negative Coggins and health certificates required; helmets for youth advised.





Demolition Derby

7:30 p.m. Main Arena

ALL PRIZE MONEY GUARANTEED!!

Sponsored by Meade County Fair Board SUPERINTENDENTS: Chuck Haynes, 270-828-5154 and Kevin Compton, 270-422-3186 PROMOTER: John Peck 859-393-8693

Big Car Bone Stock \$40 Entry Fee

1st. \$1,200 + Trophy (King of Meade County) 2nd. \$500 + Trophy 3rd. \$200 + Trophy Maddog: \$300 + Trophy (Craig Arnold Award) **Lawn Mower Derby \$30 Entry Fee** Trophy

Kids Power Wheels \$10 Entry

All Kids Receive Trophy

Prettiest Car Contest NO ENTRY FEE!

Winner receives 2' trophy and Top Dog Promotions hat and shirt

ALL TOP DOG RULES APPLY!



\$8,000 Cash Giveaway



10 p.m. Main Arena

1st \$5,000 2nd \$1,000 3rd \$1,000 4th \$1,000



- 1. Money given away Monday, July 22, approximately 10 p.m. at the Meade County Fairgrounds. Winner MUST be present to win
- 2. The winner will be determined in a random drawing conducted by the members of the fair board. By participating, entrants accept and agree to be bound by these rules and the decision of the fair board members is final.
- 3. Must have matching ticket stub to win. No advance tickets. Winner will be called by name and number from the ticket stub. Tickets must be signed to be valid. One ticket per paid admission. Entrant must pay regular gate admission to receive ticket.
- 4. The Meade County Fair Board and members of their immediate household are ineligible.
- 5. Subject to all local, state and federal regulations. Taxes on prize are the responsibility of the winner.
- 6. The only ticket drop box available will be at the Meade County Fairgrounds on Monday, July 22, from 6 to 9:30 p.m.




1919 Armory Place (on the Bypass), Brandenburg, Ky.

- ✓ We offer radiator and transmission flushes and more!
- ✓We offer fuel injection and diesel injection cleaning!
- √We offer commercial service calls

- ✓ All major brand tires available for on-road and off-road!
- ✓ We offer diagnostics!

Expert Service From People You Know And Trust!

Monday - Friday 8 a.m. - 5 p.m.; Saturday 8 a.m. - noon



160 Lawrence Street, Brandenburg, KY
Contact us today.
(270) 422-CARE (2273)



Remember.
Home is where the heart is!

4-H/FFA Sheep Show

3 p.m. Livestock Barn

All classes open to Meade County 4-H/FFA Members only

SUPERINTENDENTS: Angie Argabright, 270-668-4402 and Ruth Ann Nash, 270-668-9218

Unless otherwise indicated all classes are: Market Lambs-Blue \$10, Red \$7, White \$5

RULES

- 1. All 4-H and FFA lambs must be on the fairgrounds by 9:00 am, Tuesday, July 23, 2019, and ready for weigh-in at 10:00 am.
- 2. Market Lamb classes will be broken down after final weigh-in.
- 3. This show is open to 4-H and FFA members engaged in the Meade County lamb project.
- 4. Exhibitors may enter purebred and grade ewe and wether lambs. Induced cryptorchids, short scrotum lambs and ram lambs may not be shown.
- 5. All lambs must be accompanied by a certificate of veterinary examination.
- 6. All lambs must be owned by member and tagged at earlier tag-in date.
- 7. Lambs will be shown by weight. Weight ranges 75 lbs. or above.
- 8. Lambs must be docked and clean castrated, and the animal must be slick above the knee and hock (1/4 inch or less).
- 9. Bedding must be furnished by the exhibitor. NO Sawdust.
- 10. All lambs to be sold in the Meade County Fair 4-H/FFA Youth Auction must meet the Meade County Fair Youth Auction consignor regulations.
- 11. The local committee will exercise all reasonable precautions to prevent injuries or losses, but will not be responsible for mishaps, injuries, losses or deaths that may befall animals or people during this event.
- 12. Exhibitors are expected to treat their animals in a manner consistent with good animal husbandry and display proper sportsmanship at all times. Four on the floor is expected. Failure to comply may result in disqualification of exhibitor if recommended by the local show committee. Each local committee shall have the authority to interpret and enforce all rules.

Banner

Rosette

MARKET LAMB SHOW

4-H/FFA Sheep Club Record Book Contest

Contributed by: Robbie and Ruth Ann Nash

Prize: 1st \$50; 2nd \$25; 3rd \$10

FFA Showmanship

Senior Showmanship (Juniors, Seniors and FFA members under 22)

Banner

Junior Showmanship (Freshmen and Sophomores)

All Meade County 4-H/FFA members who exhibit a market lamb are <u>required</u> to enter. Record books must meet requirements specified by sheep club leader. Final judging will take place early fall.

4-H Showmanship

Senior Showmanship (14 to 18)	Banner
Intermediate Showmanship (12-13)	Banner
Junior Showmanship (9-11)	Banner

All class winners will compete for Grand Showman \$100.00 Contributed by: Outdoor Specialties, Alec G. Stone And Doe Run Federal Credit Union

4-H Cloverbud Showmanship (5-8 Meade County Youth Only)

Open Sheep Show

Following 4-H/FFA Sheep Show Must be there by 1 p.m. to check in All shows in Livestock Barn

SUPERINTENDENTS: Angie Argabright, 270-668-4402 and Ruth Ann Nash, 270-668-9218

PREMIUMS: First \$12, Second \$10, Third \$8, Fourth \$5 and Fifth \$5

FFA

Market Lambs – Class broken after weigh-in
Champion FFA Market Lamb

Banner
Reserve Champion FFA Market Lamb

Banner

RULES

- 1. Health papers are required.
- 2. Animals must be on the grounds by 1 p.m. July 23.
- 3. The Meade County Fair Board will not be responsible for loss of animals or equipment in case of fire, theft or any other reason.
- 4. Exhibitors must pay admission to the grounds.
- 5. Exhibitors are required to clean up stall and shearing areas. A \$50 fee will be charged for unclean stalls.
- 6. Bedding must be furnished by the exhibitor, NO Sawdust

4-H

Market Lambs – Class broken after weigh-in
Champion 4-H Market Lamb

Banner
Reserve Champion 4-H Market Lamb

Banner

4-H/FFA Grand Champion Market Lamb

4-H/FFA Reserve Grand Champion Market Lamb

Banner

Banner

4-H/FFA Sheep Club Premier Exhibitor

Junior\$10Intermediate\$10Senior\$10Grand Champion Premier Exhibitor\$25 and Chair

Contributed by: Bruce & Angie Argabright

MARKET LAMB SHOW

Market Lambs – Class broken after weigh-in
Grand Champion Market Lamb \$75 Rosette
Contributed by: David and Mandy Hobbs
Reserve Grand Champion Market Lamb \$25 Rosette
Contributed by: David and Mandy Hobbs
(All first and second place class winners must be lead into ring to compete).

4-H/FFA Meat Goat Show

5 p.m.

Immediately following 4-H/FFA Sheep Show Livestock Arena

All classes open to Meade County 4-H/FFA Members only

Superintendent: Stephanie Lee 270-668-9323 **Premiums:** Blue \$10, Red \$7, White \$5

RULES

- 1. Exhibitors must abide by the general rules for the fair and livestock.
- 2. All 4-H and FFA Goats must be on the fairgrounds by 10:00 am, Tuesday, July 23, 2019, and ready for weigh-in at 11:00 am.
- 3. This show is open to 4-H and FFA members engaged in the Meade County goat project.
- 4. Animals must have an approved health certificate. Any OBVIOUSLY UNHEALTHY animal may result in the entire herd's disqualification from the show, subject to the ruling of the show committee and/or the official veterinarians.
- 5. Goats shown must be tipped to at least ½ inch or disbudded, regardless of child's age.
- 6. Age of animals will be computed from July 23, 2019.
- 7. Goats will be shown by weight. Weight ranges 50 lbs. or above.
- 8. Entries in the Market Goat and Commercial Doe Division must still have their milk teeth.
- 9. Show management reserves the right to cancel, combine or split classes as necessary.
- 10. Exhibitors are responsible for bringing their own feed/water buckets.
- 11. Females cannot be entered in both breeding and marketing classes.
- 12. Goats shown in showmanship must be tagged in the person's name that is showing unless they are a Cloverbud.
- 13. The local committee will exercise all reasonable precautions to prevent injuries or losses, but will not be responsible for mishaps, injuries, losses or deaths.
- 14. Exhibitors are expected to treat their animals in a manner consistent with good animal husbandry and display proper sportsmanship at all times. Four on the floor is expected. Failure to comply may result in disqualification of exhibitor if recommended by the local show committee. Each local committee shall have the authority to interpret and enforce all rules.

MARKET GOAT SHOW 4-H/FFA Showmanship		4-H/FFA Grand Champion Market Goat Contributed by: Meade County Bank	Banner \$100
FFA Showmanship		4-H/FFA Reserve Grand Champion Market Goat	
Senior Showmanship (Juniors, Senior)	Banner	Contributed by: Burkmann Feeds-Rineyville	\$50
Junior Showmanship (Freshmen and Sophomores)	Banner		
		4-H/FFA Goat Club Premier Exhib	itor
4-H Showmanship		Junior	\$10
Senior Showmanship (14 to 19)	Banner	Intermediate	\$10
Intermediate Showmanship (12-13)	Banner	Senior	\$10
Junior Showmanship (9-11)	Banner	Grand Champion Premier Exhibitor	\$25 and Chair
		Contributed by: Meade - Breck Goat Producers	
4-H/FFA Grand Showman	\$25		
Contributed by: Dean Lee, CFM		4-H/FFA Goat Club Record Book Co	ontest
•		Prize: 1st \$25; 2nd \$15; 3rd \$10	

Rosette Contributed by: Dean Lee, CFM

leader.

goat are **required** to enter.

3. Final judging will take place early fall.

Market Wether or Doe

FFA

- 1. Lightweight
- 2. Middleweight
- 3. Heavyweight

FFA Champion Market Goat

4-H Cloverbud Showmanship (5-8 *Meade County Youth Only*)

FFA Reserve Champion Market Goat

Banner

Banner

1. All Meade County 4-H/FFA members who exhibit a market

2. Record books must meet requirements specified by goat club

4-H

- 1. Lightweight
- 2. Middleweight
- 3. Heavyweight
- 4-H Champion Market Goat

4-H Reserve Champion Market Goat

Banner Banner

30 MeadeCountyMessenger.com MeadeKyFair.com

Open Breeding Goat Show

Immediately after 4-H/FFA Meat Goat Show Livestock Arena

SUPERINTENDENTS: Stephanie Lee 270-668-9323, Alicia Lee 270-668-2015 **PREMIUMS:** First \$12, Second \$10, Third \$8, Fourth \$5 and Fifth \$5

RULES

- 1. Fullblood, purebred and percentage animals, but registration papers must be presented upon arrival at the show for verification.
- 2. Breeding animals for the open show can be brought in between noon and 3 p.m., commercial does & market and goats will be weighed in between 1 p.m. and 3 p.m. No late entries.
- 3. Show will start once 4-H/FFA Market show is over.
- 4. Exhibitors must abide by the general rules for the fair and livestock.
- 5. Animals must have an approved health certificate. Any OBVIOUSLY UNHEALTHY animal may result in the entire herd's disqualification, subject to the ruling of the show committee and/or the official veterinarians.
- 6. Show management reserves the right to cancel, combine, or split classes as necessary.
- 7. Exhibitors are responsible for bringing their own feed/water buckets.
- 8. The local committee will exercise all reasonable precautions to prevent injuries or losses, but will not be responsible for mishaps, injuries, losses or deaths during this event.
- 9. Exhibitors are expected to treat their goats in a manner consistent with good animal husbandry. Failure to comply may result in disqualification of exhibitor if recommended by the local show committee. Each local committee shall have the authority to interpret and enforce all rules.
- 10. Registration papers must be presented when entering fullblood/purebred classes. All fullblood, purebred and percentage goats must be registered in the name of the exhibitor only. Animals registered in farm names or anyone else's name will not be accepted. The original registration certificate is required for all animals 6 months of age or older. All Boer goats must be registered with an approved Boer goat association. Animals that are under 6 months and are entered on pending applications must show proof that the application has been submitted to the approved Boer goat association for processing. These must be shown to the show secretary at check in. No copies of the registered or stamped applications will be accepted. Faxed copies will be accepted.

Commercial Doe Class – Classes to be broken after weigh-in

PERCENTAGE FEMALE CLASS

- 1. 0-under 3 months
- 2. 3 months to under 6 months
- 3 6 months to under 9 months
- 4. 9 months to under 12 months

Junior Grand Champion / Junior Reserve Champion

- 5. 12 months to under 16 months
- 6. 16 months to under 20 months
- 7. 20 months to under 24 months

Yearling Grand Champion / Yearling Reserve Champion

- 8. 24 months to under 36 months
- 9. 36 months to 48 months

Senior Grand Champion / Senior Reserve Champion

Overall Grand Champion and Reserve Champion Percentage Does

FULLBLOOD/ PUREBRED FEMALES

- 10. 0 to under 3 months
- 11. 3 months to under 6 months
- 12. 6 months to under 9 months
- 13. 9 months to under 12 months

Junior Grand Champion / Junior Reserve Champion

- 14. 12 months to under 16 months
- 15. 16 months to under 20 months
- 16. 20 months to under 24 months

Yearling Grand Champion / Yearling Reserve Champion

- 17. 24 months to under 36 months
- 18. 36 months to 48 months

Senior Grand Champion / Senior Reserve Champion

Overall Champion and Reserve Champion FB/PB Does

FULLBLOOD/PUREBRED BUCKS

- 19. 0 to under 3 months
- 20. 3 months to under 6 months
- 21. 6 months to under 9 months
- 22. 9 months to under 12 months

Junior Grand Champion / Junior Reserve Champion

- 23. 12 months to under 16 months
- 24 16 months to under 20 months
- 25. 20 months to under 24 months

Yearling Grand Champion / Yearling Reserve Champion

- 26. 24 months to under 36 months
- 27. 36 months to 48 months

Senior Grand Champion / Senior Reserve Champion

Overall Grand Champion and Reserve Champion FB/PB Bucks



Peewee Miss Pageant

4 p.m.

Farm Bureau Community Building

Deadline for entry is July 19.

A text or email will be sent to you confirming your registration after entry fee and registration is received Form and entry fee MUST be turned in to Pam Medley no later than July 19th in order for the contestant to be registered. NO entries will be accepted after this date.

PAGEANT DIRECTORS: Pam Medley, 270-668-9714 • ASSISTANT DIRECTOR: Amy Hamilton

PRIZES: Winner – Crown, flowers and plaque; First runner-up – Flowers and plaque; Second runner-up – Flowers and plaque. Third runner up – Flowers and plaque.

RULES

- 1. Must be a resident of Meade County for at least one year.
- 2. Must have reached 2nd birthday and cannot have reached their 3rd birthday by date of the pageant.
- 3. Contestants must be prepared to show a birth certificate if questioned.
- 4. Contestants will be judged on beauty, personality and grooming (a pageant dress is NOT required but can be worn).
- 5. Contestants will only compete in dress attire. (no interviews)
- 6. Each contestant must obtain a \$15 sponsor fee to enter, Made payable to: MEADE CO. FAIR
- 7. All registered contestants must arrive at the Farm Bureau Bldg. no later than 3:15 on July 23rd, to pick up their number, order pictures if they desire, and practice walking across stage, if they so desire, before the start of the pageant.
- 8. The stage will be in a "7" shape and have three X's. Contestants will stop at each X and lok at the judges and then go off at the In no particular order 2018 Pee Wee Miss Meade County Fair, Eva end of the runway.
- 9. Everyone must pay for a regular fair admission at the gate.



Myers; First Runner-Up, Paisley Barr; Second Runner-Up, Kinley Schmid; Third Runner-Up, Jenna Beavin.

Fill out this Emcee sheet below exactly as you want the Emcee to introduce and tell about you. (Detach and mail with entry fee to: Pam Medley 730 Colman Road, Vine Grove KY 40175)

BIRTHDATE:	AGE:
	BIRTHDATE:

32 MeadeKyFair.com MeadeCountyMessenger.com

Precious Miss Pageant

4:30 p.m.

Farm Bureau Community Building

Deadline for entry is July 19.

A text or email will be sent to you confirming your registration after entry fee and registration is received Form and entry fee MUST be turned in to Pam Medley no later than July 19th in order for the contestant to be registered. NO entries will be accepted after this date.

PAGEANT DIRECTORS: Pam Medley, 270-668-9714 • ASSISTANT DIRECTOR: Amy Hamilton **PRIZES:** Winner – Crown, flowers and plaque; First runner-up – Flowers and plaque; Second runner-up – Flowers and plaque; Third runner-up – Flowers and plaque.

RULES

- 1. Must be a resident of Meade County for at least one year.
- 2. Must have reached 3rd birthday and cannot have reached their 5th birthday by date of the pageant.
- 3. Contestants must be prepared to show a birth certificate if questioned.
- 4. Contestants will be judged on beauty, personality and grooming (a pageant dress is NOT required but can be worn).
- 5. Contestants will only compete in dress attire. (no interviews)
- 6. Each contestant must obtain a \$15 sponsor fee to enter, Made payable to: MEADE CO. FAIR
- 7. All registered contestants must arrive at the Farm Bureau Bldg. no later than 3:15 on July 23rd., to pick up their number, order pictures if they desire, and practice walking across stage, if they so desire, before the start of the pageant.
- 8. The stage will be in a "7" shape and have three X's. Contestants will stop at each X and look at the judges and then go off at the In no particular order 2018 Precious Miss Meade County Fair, Lennon end of the runway.
- 9. Everyone must pay for a regular fair admission at the gate.



Morgan; First Runner-Up, Nova Reeder; Second Runner-Up, Hallee Mattingly; **Third Runner-Up**, Austyn Pierce.

Fill out this Emcee sheet below exactly as you want the Emcee to introduce and tell about you. (Detach and mail with entry fee to: Pam Medley 730 Colman Road, Vine Grove KY 40175)

FULL NAME:		
	BIRTHDATE:	
PARENTS:		
FAVORITE TV SHOW:		
SPONSOR(S):		

MeadeCountyMessenger.com MeadeKyFair.com

Back-Seat Driver Contest

6 p.m. Horse Arena

Register in arena 5:30 p.m. or call to preregister. First 12 teams SUPERINTENDENT: Don McMahan 270-828-4140 to sign up will compete. This contest will be postponed if rain- ENTRY FEE: \$20 and a new deck of cards ing or ring muddy.

SUPERINTENDENTS: Fran Thompson 270-828-8008 RULES

- 1. Team (age 18 or over) consists of a person to operate a golf cart and teammate to ride in a trailer behind the golf cart giving verbal instructions.
- 2. All drivers will be blindfolded. Teams will travel through a course with time penalties for mishaps. Winners will be determined by best time overall.

CONTRIBUTORS:

Meade County Chiropractic and Sports Rehab • Greer Insurance Kentucky Land Company

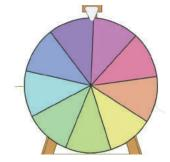


Your Meade County Fair Station!



Listen for Event Coverage All Week Long!

Visit our **Booth and** Spin Our **Prize Wheel!**



93.5 FM on the Radio Live Streaming at wmmgradio.com Available on Mobile Devices

Rook Tournament

6 p.m.

Farm Bureau Community Building

PRIZES: Double elimination, 95% payback guaranteed – 1st, 60%, 2nd, 25%, 3rd, 10%, 4th, 5%.

LIMITED TO THE FIRST 32 TEAMS

RULES

- 1. Deck consists of 40 cards 5 through 14.
- 2. Nine cards are dealt to each player with the last four cards face down in nest. Dealer must offer a cut before dealing.
- 3. The highest bid is 100; lowest bid is 65. Dealer must take the bid at 65 if no other player bids.
- 4. Higher bidder must call his trump color before looking at the nest.
- 5. Bidder must hold all count cards (5, 10, 14) in his hand. If unable to discard without discarding a count card, the PENALTY is 100 points up for the opposing team and 100 points down for the bidder.
- 6. Bidder must turn four discards down when ready to play unless discarding trumps which must be turned face up. PENALTY is automatic set: opponents get what they make.
- 7. In the event of a misdeal, (dealing too many cards to any one player and after any player has looked at his cards), the dealer must deal again. No redeal due to the value of the cards.
- 8. The player sitting to the left of the bidder makes the first lead.
- In the event of a player reneging (not following suit when he does have a card of the color led) if the play can be straightened out before the next play with no harm to either side, no penalty applies.
- 10. If either team reneges, the PENALTY is 100 points up for the opposing team and 100 points back for the team that reneged.
- 11. All tricks should be stacked separately; therefore, if either team is accused of reneging, the cards played to that point are set aside (no looking at this time). The hand is played out. The cards in question are taken off the stack one trick at a time and looked at by all players concerned. If a renege did occur, the penalty in # 10 applies.
- 12. Cheating in any form bidding out of turn, signals, bottom dealing, talking (that's my trick, throw on, etc.) or anything to harm the opponents PENALTY is loss of game.
- 13. If both teams reach 300 or more in the same hand, the bidding team
- 14. No looking at caught tricks after the first card of the next play is made.
- 15. No person other than the four players at the table may touch the cards.
- 16. Playing out of turn by showing one's cards (ex. your partner catches a trick, but his or her partner leads or a player thinks he has the rest of the tricks and throws his cards down on the table). PENALTY: Loss of 100 points, opponents up 100.
- 17. When playing with a color and bid number board, the bid is to be made by pointing to the bid amount with the bidder's finger, not the color block. Color blocks are not to be touched until the bidder calls his trumps.
- 18. Teams, win or lose, must change tables after each game.

--BRING NEW DECK OF CARDS--

CONTRIBUTORS

Adkisson Overhead Door • Bim's Trucking and Ready Mix B & H Liquors • Beavin & Sons Grounds Maintenance Neal's Trucking • Flaherty Service Center

KOI Drag Racing

7:00 p.m. Horse Arena

Eliminations: 7 p.m. with registration and practice starting 2 hours prior (Track permitting) FB: KOI Drag Racing • www.koidragracing.com • 859-576-7380, 859-351-9417

Classes are \$10 entry fee, with 100% payback. Diesel classes are \$20 entry fee, with 100% payback

Kids Classes, Quads, Dirtbikes Modified Classes, Open Classes, SXS Classes Diesel, Gas 2 wheel drive, 4 wheel drive Buggies, Semi's





"Summer Time and The Meade County Fair Just go Hand in Hand"



Checking · Savings · Auto · Personal Loans



DOE RUN FEDERAL CREDIT UNION

740 High St., Brandenburg Mon-Wed., 7-3; Thurs-Friday, 7-6 270-422-7745 • www.doerunfcu.com

Your savings federally insured to at least \$250,000 and backed by the full faith and credit of the United States Government

National Credit Union Administration, a U.S. Government Agency





Meade County Fair Presents: Battle of the Bluegrass Pulling Series

7:30 p.m. Main Arena

SUPERINTENDENTS:

Jason Allen, 270-668-3017 • Kevin Mills 270-945-4533 • Day of Pull 270-422-2000



Light Limited Super Stocks 3.0 Diesel Trucks

CONTRIBUTORS

Lancaster Electric • Greer Insurance • Blue Ribbon Motors Stonegate Realty • Darren Sipes Attorney • WMMG Radio Sipes Machine & Fab. • Meade County Messenger Ray's Ford • Rivertown Spirits • Leitchfield Vet Clinic Brandenburg Auto Clinic 8500 Light Limited Pro Stock Hot Farm Tractors Pro-Stock 4wd Trucks

EQUIPMENT PROVIDED BY:

Wayne Supply/Caterpillar
Hobdy-Dye-Read, Hardinsburg
Wright Implement Co. Hardinsburg
Jacobi Sales Inc. of Elizabethtown and Palmyra
Rent an Emmert • Lincoln Trail Powers of Past Club
Phillips Brothers Construction – Larry Phillips
Caster Mow'n Service • Ford Lawn Service • F.L. Sipes Farms

Trophies sponsored by the Sipes family: Fred L. Sipes and Melinda Banks Scales will open for weigh-in at 4:30 p.m. • Tech man's decision will be final.

Laser measurements by Smith Engineering & Land Surveys

Hope you have a great time at the fair!



Compliments

Meade County Farm Bureau







<u>AGENCY MANAGER</u> Greg Beavin CLU <u>AGENT</u> Jeanna Turner <u>FLAHERTY BRANCH MANAGER</u> John Beavin <u>STAFF:</u> Ann Jones • Julie Lancaster • Teri Stull • Micaela Singleton • Sam Benham • Tessa Amburgey

OFFICERS, DIRECTORS AND STAFF

President, Fred L. Sipes, • 1st Vice President, Homer Lee Richardson • 2nd Vice President, Tommy Hobbs Secretary/Treasurer, Jim Scott, Terry Miller, Jamie Barger, Leslie Stith, Timmy Barr, William Basham, Larry Schmidt, Tom Benock, Neal Dodson • Federation Secretary, Micaela Singleton • Bookkeeper, Shirley Beavin

www.kyfb.com



Local News • Local Sports • Local Community



To Advertise Contact: Lisa Dycus 270-422-2155 adsales@bbtel.com

To Subscribe Contact: 270-422-2155

www.MeadeCountyMessenger.com



Meade County subscription special



Yearly Subscriptions
Good on paper or online issues

Must present form to get discount *1 Year Subscription \$27 • Newsstands \$52

NAME:

ADDRESS:

PHONE:



Mail to: 138 Broadway, Suite A, Brandenburg, KY 40108 Call 270-422-2155 to purchase with credit card.

www.MeadeCountyMessenger.com

*With Coupon



Wednesday, July 24, 2019

4-H/FFA Beef Show

10 a.m.

Livestock Arena

All classes open to Meade County 4-H/FFA Members only

Superintendents: Laura Gayle Stith 270-668-4996 and David Hobbs 270-828-5521

Unless otherwise indicated all classes are: Blue \$15, Red \$10, White \$7

RULES

- 1. Using coloring agents to alter the natural color of an animal is not allowed.
- 2. Market Beef animals must be owned by exhibitor, be 100% beef blood, weigh a minimum of 900 lbs. and a maximum of 1400 lbs. (+4% variance) at fair time and must be tagged at official validation site by the initial weigh-in date. If any Market Beef animal is over/under the weight limits, that Market Beef animal will be disqualified from the youth auction but not from showing.
- 3. Market Heifers and Market Steers will show in the same weight classes.
- 4. All 4-H/FFA beef must be on the fairgrounds by 1:00 pm, Tuesday, July 23, 2019, and ready for weigh-in at 2:00 pm.
- 5. Bedding for animals will be baled straw or bagged bedding, **NO** sawdust allowed. You will be responsible for cleaning up your animals' bedding. All bedding must be removed after the sale. If you do not clean your pen, you will be assessed a \$50.00 fee per tie that will be deducted from your auction proceeds.
- 6. The local committee will exercise all reasonable precautions to prevent injuries or losses but will not be responsible for mishaps, injuries, losses or deaths that may befall animals or people during this event.
- 7. Exhibitors are expected to treat their animals in a manner consistent with good animal husbandry and display proper sportsmanship at all times. Failure to comply may result in disqualification of exhibitor if so recommended by the local show committee. Each local committee shall have the authority to interpret and enforce all rules.

\$50

8. Announcements made day of the show overrides fair catalog.

4-H/FFA Showmanship Classes

· II/I I I SHO WHIMISHIP CIMSSES		
1. FFA Showmanship (Freshmen & Sophomores)	\$25/Banner	
2. FFA Showmanship (Juniors & Seniors)	\$25/Banner	
3. 4-H Junior Showmanship, age 9-11	\$25/Banner	
4. 4-H Intermediate Showmanship, age 12-13	\$25/Banner	
5. 4-H Senior Showmanship, age 14-19	\$25/Banner	

Contributed by: Don Hayes Angus Farm and Meade Stock Farm 6. Grand FFA Showman \$50

o. Grand FFA Snowman
Contributed by: Dennis Farmer in memory of Harry Mills

7. Grand 4-H Showman

Contributed by: Dennis Farmer in memory of Harry Mills

8. Supreme 4-H/FFA Showman \$100

Contributed by: Dennis Farmer in memory of Harry Mills

4-H/FFA Market Beef Classes

- 1. FFA Lightweight
- 2. FFA Middleweight
- 3. FFA Heavyweight
- FFA Champion Market Beef

 (All first place market animals must be led into ring to compete)

 FFA Passerya Champion Market Boof

 Resetts (Panner)

FFA Reserve Champion Market Beef Rosette/Banner (All first place market animals and second place winner in class that produced champion beef)

- 1. 4-H Lightweight
- 2. 4-H Middleweight
- 3. 4-H Heavyweight
- 4-H Champion Market Beef Rosette/Banner (All first place market animals must be led into ring to compete)
- 4-H Reserve Champion Market Beef Rosette/Banner (All first place market animals and second place winner in class that produced champion beef)

4-H/FFA Grand Champion Market Beef \$70 Cash/Banner Contributed by: Joe & Marcella Barger, Barger Farms
4-H/FFA Reserve Grand Champion Market Beef \$30 Cash/Banner Contributed by: Joe & Marcella Barger, Barger Farms

1. Best Meade County Market Beef \$250 Cash (1/2 to Champion, remainder divided to other entries) Contributed by: David & Mandy Hobbs and Jamie & Jean Barger, Barger Farms

4-H/FFA Premier Exhibitor

<i>i</i> Junior	\$10.00
Intermediate	\$10.00
Senior	\$10.00
Champion Premier Exhibitor	\$25 and Chair
Contributed by: David & Mandy Hobbs	

4-H/FFA Beef Herdsman Award

Plaque

Judging will take place Tuesday evening (TBD) Contributed by: Gagel Farms, Shorty and Vicki Gagel

4-H/FFA Beef Club Record Book Contest

Prize: First \$50.00, Second \$25.00, Third \$10.00 Contributed by: Meade County Cattlemen's Association

- 1. All Meade County 4-H/FFA members who exhibited a market beef in the beef show are **REQUIRED** to enter.
- 2. Record Books must meet requirements specified by beef club leaders.
- 3. Final judging will take place in early fall.

Umbarger Feed will be provided to selected champions announced day of show from Bell's Angus Farm, Irvington, KY.



Beef Breeding Stock Show

Immediately after Market Beef Show

All classes open to Meade County 4-H/FFA Members only Hobbs 270-828-5521

BREEDING STOCK SHOW

Breed classes are: Commercial, Angus, Hereford, Shorthorn, %AOB and AOB Divisions

All breed champions will compete for Grand and Reserve Grand 2. Heifer/Steers - Mediumweight Champion

- 1. Junior Heifer Calf
- 2. Winter Heifer Calf
- 3. Senior Heifer Calf
- 4. Late Summer Yearling Heifer
- 5. Early Summer Yearling Heifer
- 6. Spring Yearling Heifers
- 7. Junior Yearling Heifers
- 8. Senior Yearling Heifers

Champion Heifer

Rosette

(all first place winners must be led into ring to compete)

Reserve Champion Heifer Rosette

(all first place winners and second place in class that produced champion)

Grand Champion Heifer Trophy & \$100 Cash

Contributed by: Meade County Bank

Reserve Grand Champion Heifer Trophy & \$50 Cash

Contributed by: Meade County Bank

Champion Meade County Bred and Owned Heifer \$100 Cash Contributed by: Mills Triple A Angus, Meade Stock Farm, Stith's Big D Angus and David & Mandy Hobbs

Reserve Champion Meade County Bred and Owned Heifer \$75 Cash Contributed by: Mills Triple A Angus, Meade Stock Farm, Stith's Big D Angus and David & Mandy Hobbs

- 9. Cow-Calf Pair (Cow at any age with nursing calf at side) Trophy/Rosette
- 10. Junior Bull Calves
- 11. Senior Bull Calves
- 12. Summer Yearling Bulls
- 13. Junior Yearling Bulls
- 14. Senior Yearling Bulls
- 15. Two Year Old Bulls
- 16. Other Age Bulls

Grand Champion Bull Trophy/Rosette

(all first place winners must be led into ring to compete)

Reserve Grand Champion Bull (all first place class winners and second place in class that produced Grand Champion Bull)

Champion Bred & Owned Bull \$50 Cash

(must be bred, born and owned by exhibitor)

Contributed by: Oak Ridge Angus, Kenny & Becky Haught Reserve Champion Bred & Owned Bull \$25 Cash

Contributed by: Oak Ridge Angus, Kenny & Becky Haught

Umbarger Feed will be provided to selected champions announced day of show from Bell's Angus Farm, Irvington, KY.

Open Beef Market Steer/Market Heifer Show

Immediately following youth show

SUPERINTENDENTS: Lydia Richardson, 270-945-9628. **SUPERINTENDENTS:** Laura Gayle Stith 270-668-4996 and David **PRIZE MONEY:** First place, \$25; Second place, \$17; Third place, \$12; Fourth place, \$10; Fifth place, \$7. Champion will receive Unless otherwise indicated all classes are: Blue \$15, Red \$10, White trophy and rosette; Reserve Champion will receive rosette.

> MARKET HEIFER/STEER DIVISION: Steers must be weighed upon arrival at the fairgrounds to see which class they will be entered in.

- 1. Heifer/Steers Lightweight
- 3. Heifer/Steers Heavyweight
- 4. Champion Market Animal Trophy & Rosette \$50 (All first place winners in classes.)
- 5. Reserve Champion Market Animal Rosette \$25 (All first place class winners and second place winner in class that produced Champion Steer.)





Meade County Farm Bureau Day

Anyone who pays general admission fee gets \$1.00 off. Compliments of Meade County Farm Bureau.

Athletic Events

Noon

Horse Arena

SUPERINTENDENTS: Gary Whelan PRIZES: First \$3, Second \$2, Third \$1

AGE GROUPS: Age groups and events are subject to change.

Boy-Girl Division: Ages 6 and under

35-yard dash; 3-legged race; basketball shooting; softball throw. Ages 7-10

50-yard dash; 3-legged race; basketball shooting; softball throw. Ages 11-13

50-yard dash; 3-legged race; basketball shooting; softball throw. 4. Market animals must be on the fairgrounds at the specified times and Ages 14-21

75-yard dash; 3-legged race; basketball shooting; softball throw. Ages 22 and over

75-yard dash; 3-legged race; basketball shooting; softball throw.

Contributor: Monument Chemical

REMIX Education be performing all day.



AUTO • HOME • LIFE

Sandra Bruington Agent

1395-C E. Hwy 60 Hardinsburg, KY 40143

P 270-756-5253 F 270-756-5676

sbruington@shelterinsurance.com. ShelterInsurance.com/SBruington



We're your Shield. We're your Shelter. ShelterInsurance.com

4-H/FFA Youth Auction

5 p.m. Livestock Arena

YOUTH AUCTION COMMITTEE: Kenny Haught, Doug Banks, Fred L. Sipes, Stacy Sipes, Whitney Metcalfe, David Hobbs, Laura Gayle Stith, Stephanie Lee, Kevin Mills, Angie Argabright and Ruth Ann Nash ADVISORS: David Pace, Deana K. Reed, Noel Pack and Andy Mills YOUTH AUCTION SUPERINTENDENT: Christy Pike

- 1. Market animals must be owned by the 4-H or FFA member and tagged with RFID tag. In the event of a lost tag, exhibitor must contact their FFA Advisor or Extension Office to receive instructions on re-tagging.
- 2. 4-H and FFA members can only sell through their senior year in high school. Each 4-H or FFA member can only sell one market animal per year.
- 3. Market animals must meet weight requirements as listed below upon arrival at the Meade County Fair. Swine - 220-280 lbs., Market Beef - 900-1400 lbs., Lambs - 75 lbs. min., Goats - 50 lbs. min.
- remain on the fairgrounds until conclusion of the youth auction.

Swine - Mon., July 22 on grounds by 8 am Weigh-in - 9 am Lambs – Tues., July 23 on grounds by 9 am Weigh-in - 10 am Goats - Tues., July 23 on grounds by 10 am Weigh-in - 11 am Market Beef – Tues., July 23 on grounds by 1 pm Weigh-in - 2 pm

- 5. The Grand Champion and Reserve Grand Champion animals will be required to be displayed within one hour after the completion of the show. (Optional-On Monday evening, the Champion/Reserve Champion hogs can remain in the livestock facility but must be in Champion pens by 6:00 pm Tuesday evening). All Champion animals leaving the fairgrounds must be in their respective pens between 6:00 pm - 11:00 pm. They must stay in their respective Grand Champion and Reserve Grand Champion pens during this time (except for daily animal care) or forfeit their championship, banners, auction money and premiums. All Champion animals must be provided with feed and water daily by the exhibitor.
- 6. If an exhibitor is in **BOTH** 4-H and FFA, he/she must show in the program area (FFA/4-H) that is identified at the tagging (ex. if your form is signed by an FFA advisor, you show FFA).
- 7. Each market animal that sells must show in its respective show. Example: market hogs must show in market hog show, etc.
- 8. Each market animal will have a base selling price relative to its weight, and the price of the market animal at a stockyard on July 24, 2019. A representative from the stockyard will determine all base prices. The Auction Committee does not guarantee any reimbursement or responsibility of the base price.
- Sale order will be as follows: 1st-Grand Champion, 2nd-Reserve Grand Champion, remaining market animals will draw for sale order. A selling fee will be charged to help pay for advertising. The fees are as follows: Swine 3%, Lambs 5%, Beef 2%, Goats 5%.
- 10. Show superintendents are responsible for loading of market animal after the sale.
- 11. There will be a \$50.00 charge per pen/tie to anyone leaving an unclean stall area. This will be deducted from the individual's auction proceeds.
- 12. Any disputes or final decisions concerning the sale will be addressed and settled by the Meade County Fair 4-H/FFA Youth Auction Committee.

THERE IS NO GUARANTEE ALL ANIMALS WILL BE SOLD.

Wednesday, July 24, 2019

Garden Tractor Pull

Grayson County Pullers Association

Weigh-In 4:30 p.m. • Pull Starts 7 p.m. Main Arena

1/4 Scale Tractors & Mini Rod Pulls

PROMOTER: Dustin and Ashley Burnett 270-287-2708 or 270-287-3424 **SUPERINTENDENTS:** Jeremy Barger- 270-980-1976, Nathan

Hager- 270-945-1715

Contributors: Will be announced night of pull

Hook Fee: (Cash Only) \$15 for class 1-13 \$20 for class 14 and 15

Payback: 100% (Split top 3 places)
CLASSES

1. 8hp Kids Class (under 12 yrs old)	\$1
2. 12hp Kids Class (under 12 yrs old)	
3. 250 cc	
4. Stock Twin	\$1
5. Open Twin	
6. 12 Hp Stock	
7. 12 HP Open	
8. Economy Class (E-Class) Belt Drive	\$1
9. Stock Altered	\$1
0. 1150 cc	\$1
1. 750 cc	
2. Light Outlaw	\$1
3. Heavy Outlaw	
4. 1050 Super Stock	
5. 1050 Pro Stock	

Texas Hold'em

7 p.m. - 1 a.m. Farm Bureau Community Building

Sponsored by: St. John at Apostle Church #ORG0000416 **For pre-registration contact:** John Beavin, 270-668-2734 or email:st.john.poker@gmail.com

PRIZES: First, 33%; Second, 19%; Third, 13%; Fourth, 8%; Fifth, 7%; Sixth, 6%; Seventh, 5%; Eighth, 4%; Ninth, 3%; Tenth, 2%;

RULES OF PLAY:

We will use the **TDA** (**Tournament Directors Association**). Check in 5 - 6:30 p.m. Tournament starts at 7 p.m. sharp!Players pass the deal. Winners is last person standing or at 1 a.m. a chip count will determine finishing order.

Original buy-in \$50, re-buy \$50 (for the first 4 rounds, 20 minutes rounds). Players will receive 5,000 in tournament chips for original buy-in, **5,000** for re-buys and **5,000** for an add-on. Add-on will cost \$30. Players can re-buys when chip count is 2,000 or below. The one time add-on only available during first break.

Seat position will be drawn at check-in, chips will be distributed at table, prior to tournament start time (7 p.m.).

Registration: Must be 18 years old, seats are limited to 200 entrants.

Prize pool: St. John withholds 40% of prize pool.

Prize structure: The top ten (10) players will be paid 60 percent of all entries, including re-buys and add-ons.



SMITH AUTO SUPPLY

716 High Street Brandenburg, Ky 40108 270-422-2127

Mon. - Fri. 8 a.m. - 6 p.m. Sat. 8 a.m. - 3 p.m. Sun. Closed



Wednesday, July 24, 2019

Mud Sling

7:30 p.m.

Hall's Motorsports Presents Kentucky State Points Series Mud Race

For information call James (J.F.) Hall 859-983-5692 • Perry Richardson 270-945-2306 • Fair Office 270-422-2000

TRUCK CLASSES:

Entry Fee:** 1 Run \$15 - 2 Runds \$25 4 & 6 Cylinder Class - \$85, \$60, \$35, \$20 Hot Stock Class - \$85, \$60, \$35, \$20 County & Surrounding Class - \$85, \$60, \$35, \$20

Street Stock Class - \$85, \$60, \$35, \$20 (** If less thank 8 trucks, 100% payback)

TRUCK CLASSES:

Entry Fee - 1 Run \$20 - 2 Runs \$30 Pro Street Class - \$125, \$90, \$55, \$25 **Super Stock Class - \$200, \$125, \$75, \$50** Pro Stock Class - \$275, \$200, \$100, \$60 Modified Class - \$325, \$225, \$125, \$75, \$50

ATC CLASSES:

Six ATV classes (for both 2WD and 4WD) + Kid's class Prize money and thophies for 1st - 3rd places

GENERAL RULES FOR ALL CLASSES

meeting will be held prior to start of races. Absolutely no passengers allowed. Track official decisions are final. Both general and safety rules apply. After the class has started, no hoods will be raised without a tech person present. Protest fee is \$100. Drivers can only protest a truck in the class in which they have par- Dot only – maximum 40 inch tire. After market intake and/or headers ok. Body ticipated. Protesting will have to be done within ten (10) minutes after the class or suspension lifts ok. Needs to have a minimum of four (4) leaf springs. Tracis completed. Track officials will determine the time the truck will be checked. tion bars are allowed but cannot be any longer than front of spring mount. No Protest can only be made to the track official. At no time may drivers go to the trans brakes. Hydraulic or solid flat tappet cams ok. No electric or air shifters. truck or the driver being protested. Only the driver of the truck, the driver pro- Mechanical secondary carbs ok. Racing fuel or pump gas only. No nitrous or testing, and the track official will be allowed at the time of protest re-teching. alcohol mixes. After market ignition systems or rev limiters ok. Must pull 10" There will be no protest fee if official request to check your vehicle. You have to vacuum at/below 1200 rpm: to be checked at pvc or brake booster. No after prove that you are legal. If you refuse, you will be banned for the rest of the year. market heads or blocks. No dominators: 850 cfm limit. Upright headers and

4&6 CYLINDER TRUCK CLASS

These are street legal trucks. Any size dot tires allowed (no cuts). Body, frame and drive must be of same make. Inside of tires must not exceed the body. Fender well trimming ok to allow for tires. No after market blocks or heads. Factory type suspension (lift kits & traction bars ok). No nitrous. No gutting. No turbos. Can be a full-size truck. No tracking.

STREET STOCK AND COUNTY ONLY TRUCK CLASSES

These are strictly street stock classes. No race trucks allowed. No roller rockers or roller cams

Unless factory available for that model. Must have smooth idle. Must be able to pull eighteen (18) inches of vacuum at 1,000 rpm's. Vacuum will be checked randomly. Only dot tires allowed (no cut

Tires). Headers are ok but must be capped. Lift kits ok. Dual exhaust ok. Exhaust must come past cab. Aluminum intakê ok. No double pumper carbs (carb. Maximum 650 cmf). Must have full body. No gutting or body swaps. Must have no less than factory number of springs. No traction bars of any kind are allowed. Truck must sit level or higher in rear. Must have factory transmission (no stall converters or trans brakes). Must have factory fuel pumps. All accessories must be in place (i.E. Fans, alternators, belts, etc.) Can have a floor or after market shifter. Must have factory ignition. No tracking.

HOT STOCK TRUCK CLASS

Dot tires no larger than 38". No cuts. No paddles. Must have driveshaft safety loops. Maximum of 477 cubic inches. No turbos. No nitrous. Race fuel ok. Performance cams ok. Must pull a minimum of 14" vacuum at 1100 rpm. No aftermarket heads or blocks. No aluminum heads. Maximum 770cfm carb. Dual line ok. Must be vac carb. No mechanical carb. Single carb only. Aftermarket fuel pump ok. Aftermarket ignition systems ok. Fuel tank displacement ok. Open headers ok. Race seats ok. Stahl converters ok. No transbrake. No rack & pinions. All drivetrain components in stock location (engine, transmission, etc.) Must have stock type suspension mounted in stock location and as designed body must be on truck. Tailgates and bumpers are optional. Must have lights. Tracking allowed.

Dash must still be in truck. Leather or carpet can be removed from the floor of No alcoholic beverages allowed. Participants must be licensed drivers. Driver's the cab of truck. Must have glass windows. No lexan. Driver must wear helmet and seat belt.

PRO STREET TRUCK CLASS

roller cams are allowed. 518 Cubic inch limit. 1St - 3rd place trucks will be checked at random. Drive shaft loops recommended. No tracking.

SUPER STOCK TRUCK CLASS

This is a full-size truck class. Dot only – maximum 40 inch tire. Maximum 600 cubic inch limit. Single carb only. No nitrous, no alcohol, no tunnel rams with split dominators. Aluminum intakes ok. Sheet metal intakes allowed. No alcohol carbs. Stock tank in stock location or tank in the bed is ok. After market or aluminum heads ok. Absolutely no aluminum or cast iron hi-performance blocks. Factory body and frame. (I.E. Chevy must have chevy motor. Ford must have ford motor, etc.) Fender wells may be cut no more than three inches for tire clearance. Absolutely no gutting or altering in any form including firewall. No chain drives. Nets can be used in place of tailgates. All seats will be in place. You may have a race seat on the driver's side but you must also have a secure passenger seat. Engine and differential in stock location. Trans brakes ok. Stall converter ok. Must have three (3) working leaf springs. Traction bars and ladder bars ok. Sliders allowed. No floaters allowed. Relocation of rear shocks ok – not to exceed top of frame rail. Any oem front and rear differential and transmission allowed. Drive shaft loops required. No tracking.

PRO STOCK TRUCK CLASS

Any size dot tires. Dual carburetors or split dominators ok (no nitrous or alcohol). Any factory body allowed. Fiberglass body parts allowed. Gutting is allowed but must have bed sides. Wheels and tires will match up under the fender as far as length is concerned. Engine swaps are allowed. No aluminum blocks. Aluminum heads are ok. Sheet metal intake ok. Motor can be set back no more than twelve (12) inches from the center of the front axle to #1 spark plug. Up or down draft headers ok. Must have 6 point roll cage. Frame rails minimum dimensions of 2"x3" or any factory frame or frame rails. 3-Link front suspension ok. Four link suspension allowed. Coil over shocks allowed. Chain drives allowed. Tracking allowed.

MODIFIED TRUCK CLASS

on that particular frame. No traction bars. No ladder bars. No cal tracks. No Any size dot tires. Cut tires ok. Vera-trax ok. Any carburetor combination floaters or anything related to these systems. No body swaps. Full body truck. allowed. Fuel injection, nitrous, &/or alcohol ok. (No blowers). Any type frame, No cutting or location altering of any kind to the body, firewalls, beds, etc. All suspension, body, or engine allowed. The driver must be enclosed on all sides.

Weddings, Receptions, Birthdays, Anniversary Parties and Family Reunions





138 Broadway, Brandenburg 270-422-2160





Beautiful, spacious

1-Br Apartments, 1-Bath 1,000 Sq Ft.

Large Kitchen • Dining Area • Stove Refrigerator • Dishwasher Washer/Dryer • Plush Carpet • Ceiling Fans Throughout Master Bedroom With Walk In Closets

Extra Large Bath With Double Sink

All Electric

Central Air & Heat • Cable TV Available

\$575 Month With 1 Year Lease And \$575 Deposit

Credit Report And References Required

A great place to live Call 270-980-9529 Old Ekron, Brandenburg

{Close To Ft Knox}

OPEN POULTRY and RABBIT SHOW

Enter from 8:30 a.m. to noon Livestock Arena

SUPERINTENDENTS:

Randall Hardesty 270-496-4241 Bruce Hardesty 270-945-8495 Brandy & Tobby Oaks 270-945-6993

PICKUP ENTRIES: Thursday night, 8 - 9 p.m.; Friday, 8 - 10 a.m.

AWARDS: Trophies, Plaques & Ribbons

RULES:

- 1. Chickens WILL BE TESTED by Dept. of Agriculture
- 2. All Rabbits & Poultry MUST be over 6 months of age
- 3. Cages will be provided for with food & water
- 4. Entries can be FOR SALE with sign on cage & contact info.
- 5. ***If hot weather, we recommend frozen water bottle put in cage.

CONTRIBUTORS:

Alec Stone: Stone Law Office • Attorney Doug Vowels Hardesty Farm, Payneville



OPEN POULTRY SHOW

Grand Champion Poultry • Reserve Champion Poultry

1. Mixed Breed Standard
2. Mixed Breed Bantam
3. Standard Pair (Hen & Rooster)
4. Bantam Pair (Hen & Rooster)
5. Standard Breed
6. African Silkie
7. Rare Breed
8. Bantam
9. Game Bird
10. Duck
11. Quail
12. Pigeon

OPEN RABBIT SHOW

Grand Champion Rabbit • Reserve Champion Rabbit

Small Rabbit Regular Rabbit
Long Haired Rabbit
Lop Eared Rabbit
Lop Eared Rabbit


REAL ROOSTER CROWING CONTEST

7:30 p.m. Barn

- 1. \$5 ENTRY FEE; TROPHY & money to top winners.
- 2. Roosters must be entered in show to be eligible.







Miss Pre-Teen Pageant

5:30 p.m. Farm Bureau Community Building

Deadline for entry is July 8, 2019.There will be a cut-off of 35 contestants.

You MUST call ahead to register for this pageant We will not accept any contestants after the deadline or once we've reached our maximum number of 35.

Entry fee for this pageant is \$25 (cash only)

PAGEANT DIRECTORS: Clarissa Lucas, 270-536-3556 Danielle Anderson, 270-547-5665

Forms can be picked up at Wesbanco or can be printed off at www.meadekyfair.com

PRIZES: Winner – Crown, trophy and flowers, \$100 toward wardrobe for state pageant. First runner-up – Trophy and flowers; Second runner-up – Trophy and flowers; Third runner-up – Trophy and flowers.

RULES

- 1. Contestants must be residents of Meade County no less than one year prior to the Meade County Fair.
- 2. Contestants must attend a Meade County School.
- 3. Contestants must have reached their 8th birthday by July 1, and cannot have reached their 13th birthday by Oct. 31.
- 4. Contestants will compete in personal interview and formal dress.
- 5. Contestants will be judged on beauty, poise, posture, personality, self-confidence and stage presentation.
- 6. The winner will represent Meade County in the Miss Pre-Teen Kentucky County Fair Pageant.
- 7. In the event the winner has not met the above stated rules, the first runner-up will then represent Meade County in the state pageant.



2018 Miss Pre-Teen Cheyenne Hardesty



Above (L to R): **First Runner-Up:** Addison Poole, **Second Runner-Up:** Amber Coomes, **The 2018 Miss Pre-teen Meade County Fair:** Cheyenne Hardesty, **Third Runner-Up:** Reagan Kupper, **Fourth Runner-Up:** Addison Armstrong and **People's Choice Award:** Savannah Miller

Miss Teen Pageant

7 p.m.
Farm Bureau Community Building

Deadline for entry is July 8, 2019. You MUST call ahead to register for this pageant. Registrants will NOT be accepted if they do not call to register by the deadline.

Entry fee for this pageant is \$30 (CASH ONLY)

PAGEANT DIRECTORS: Clarissa Lucas, 270-536-3556 Danielle Anderson, 270-547-5665

PRIZES: Winner – Crown, trophy and flowers, \$150 cash toward wardrobe for state pageant. First runner-up – \$100 cash, flowers and trophy; Second runner-up – \$75 cash, flowers and trophy; Third runner-up – \$50 cash, flowers and trophy; Miss Congeniality – \$25 cash, flowers and trophy.

Forms can be picked up at Wesbanco or can be printed off at www.meadekyfair.com

IN ORDER TO PARTICIPATE

- 1. A contestant must have reached her 13th birthday by Oct. 31, and cannot have reached her 16th birthday by Oct. 31 of the year the local contest is held.
- 2. Contestants must be a resident of Meade County no less than one year prior to the Meade County Fair.
- 3. Contestants must be single. (Never married, never had a marriage annulled, and never had any children.)
- 4. Contestant must attend a Meade County School.
- 5. Contestants will compete in casual wear, personal interview and formal dress.
- 6. Judging will be based on poise, posture, beauty, general appearance and stage presentation.
- 7. A Miss Congeniality will be selected by the contestants.
- 8. The winner will represent Meade County in the Miss Teen Kentucky County Fair Pageant.
- 9. In the event the winner has not met the above stated rules, the first runner-up will represent Meade County in the state pageant.



2018 Miss Teen **Kelli White**



Above (L to R): The 2018 Miss Teen Meade County: Kelli White, First Runner-Up: Brooklyn Mattingly, Second Runner-Up: Jaden Yates, Miss Congeniality: Brooklyn Mattingly and People's Choice Award: Kelli White.

Watermelon-Eating Contest

6:30 p.m. Main Arena

SUPERINTENDENT: Fair Office 270-422-2000

CONTRIBUTORS: Curran's Valu Mart

RULES

- 1. NO HANDS
- 2. 15 adults (17 and above) and 15 youths (16 and under) entry limit.
- 3. Must be pre-registered by July 24, at the Meade County Fair office.
- 4. Winners will be determined by the event judges, and whoever eats the most watermelon in 2 minutes.



Horse Pulling Contest

7 p.m. Horse Arena

SUPERINTENDENTS: Russ Fackler, 270-422-4080 J.W. Greenwell, 270-668-6903, Todd Ray 270-832-2751 All teams will be weighed at fairgrounds on same scale. Start weighing at 2 p.m.

Split Overweight Horse Pull

Heavy Weight	Light Weight
1. \$300	1. \$300
2. \$200	2. \$200
3. \$200	3. \$200
4. \$200	4. \$200
5. \$200	5. \$200

NO ENTRY FEE! EVERYONE PAYS AT GATE.

The rules are ran by the Bluegrass Horse Pull Association. Sponsor reserves right to cancel or postpone due to weather conditions. Fair board can call off or postpone in case of rain. Not responsible for any accidents that may occur.

JUDGE'S DECISION WILL BE FINAL. CONTRIBUTORS

Alpha Mechanical Service • Meade County Bank
Fort Knox Credit Union • Richardson Painting • Dowell's Hardware
Gagle Mechanical • C&C Portables • Big O Tires • Jason's Barbershop
Livers Bookkeeping • Medley's Heat And Air
Peppers Hardin Co. Milling • The Italian Farmhouse

Knott's Supply, Inc.

11070 Rhodelia Road, Rhodelia, Ky.

For all your building and home repair needs



Everything for the do-it-yourselfer or contractor

Knott's Supply is the place for all your hardware needs!

COMPLETE INVENTORY:

Lumber * Trim * Doors * Windows Drywall Supplies * Insulation

Free delivery on most orders

If you need it, **KNOTT'S** has it!

CALL US TODAY - WE CAN HELP YOU DO IT! 270-496-4358 • 270- 547-4358



Demolition Derby

7:30 p.m. Main Arena

ALL PRIZE MONEY GUARANTEED!!

Sponsored by Meade County Fair Board

SUPERINTENDENTS: Chuck Haynes, 270-828-5154 and Kevin Compton, 270-422-3186

PROMOTER: John Peck 859-393-8693

Kids Power Wheels \$10 Entry

All Kids Receive Trophy Call to sign up and details on POWER WHEELS! **Prettiest Car Contest**

NO ENTRY FEE! Winner receives 2' trophy and \$100.

Any Year Big Car Semi Stock/Motor Swap \$50 Entry Fee 1st. \$1,500 + Trophy (King of Meade County) **2nd.** \$500 + Trophy **3rd.** \$200 + Trophy

\$200 + Maddog Trophy

Mini Car Stock Class \$40 Entry Fee **1st.** \$1,000 + Trophy **2nd.** \$600 + Trophy **3rd.** \$300 + Trophy 4th. \$100 + Trophy \$100 + 3' Maddog Trophy (Bubba Thompson Award)

TOP DOG PROMOTION 2018 BIG CAR BONE STOCK 1980 & NEWER

- 1. Car must be factory! You can't change ANYTHING.
- 2. Must remove glass and plastic from cars
- 3. You can run any tire and running headers are okay.
- 4. You can weld factory rear ends
- 5. Wire doors, trunk, and hood in 6 spots. 2 strands at each point. Or bolt the hood and trunk in 4 spots with 1/2" bolts only! 2. No shortening "stubbing" of frames front or back. No moving Hood must have 12" inspection hole! The front 2 body mounts can be changed to 1/2" bolt only!
- 6. Gas tank & battery can be moved into floor boards but must be secured!
- hammer the body only back into shape. Trunk can be cut in half or tucked but NOT CREASED!
- 8. Frame can be matched. No welding on frame unless specified and no cutting off frame rails front and back. No adding anything. No protectors of any kind.
- 9. All cars can have any 1980 or newer car bumper!
- 10. Bumpers can be welded on . Single pass weld only! Factory shocks or none!
- 11. One single bar can be welded behind the seat. Must be within end plate! Gas tank can hang off back bar. No, it cannot be used for strength or protector.
- 12. One solid rod for shifter is ok. No bolt on shifter
- 13. No cutting of the firewell on any car! You may hammer it
- 14. You may stuff rear shocks with a rag for stiffness and change front springs or chain them. NO WELDING. Nothing overboard or it won't run.
- 15. Motors in square bodies cannot be after market. Chevy to Chevy and Ford to Ford. No aftermarket heads! No MSD Ignition! Smooth idle motors!
- 16. If you have a square body car it can be carbureted. If it's a bubble top car it must stay factory injected.
- 17. NEW RULES NEW YEAR! Same stuff from last year may not pass!
- 18. Drivers door plate rule. If you run an outer driver's door plate it can only be 12' wide and overlap 3" on each end.
- 19. Pre-Run cars can have 2-4"x4" 1/4" thick plates. "1-per rail"
- 20. We reserve the right to deny or DQ any entry at any time.

DO NOT CHANGE ANYTHING ELSE!

ALL judge's decisions are final!

Any Questions call FIRST John 859-393-8693

TOP DOG PROMOTION/NDDA 2018 MINI CAR CLASS

- 1. Wheelbase must not exceed 109" on front wheel drivers or 105" on rear wheel drives cars.
- of axles to shorten wheelbase.
- 3. Must be 4 or 6 cylinder engines. NO V8s. NO MOTOR SWAPS! Match motor to car. Ford to Ford, Chevy to Chevy.
- 7. NO CREASING THE BODY OR FRAME! Pre-ran cars can 4. NO LEAFING MINI CARS-ex (No adding or extra leafs to existing leafs. Must run Factory leafs to the car you are running. No coil to leaf spring conversions) Leaf Sprung cars must run leafs on factory side or rear end and NO straight leafs! All suspension components must stay factory to the car you are running including number of factory leaf spring clamps. Coil springs can be changed. Front wheel drives can weld strut for height only. No added metal or anything to add strength. NO HOMEMADE STRUTS! No all-thread shocks or chained suspensions.
 - 12" of seat. NO EXCEPTIONS! Max bar is 4"x4" with a 6" 5. NO AMC'S OF ANY KIND AND NO FULL FRAMED CARS!
 - 6. Stock gas tank can be removed. Gas tanks must be relocated behind driver's seat, securely fastened and covered. Any visible leaking fuel will result in automatic disqualification.
 - 7. All glass, chrome molding, hood latches, gas tanks, and rear seats must be removed before cars arrive at the fairgrounds. NO GLASS!
 - 8. Stock type hood must be used. Hoods must be open for inspection. Hoods can be secured in 6 places with wire only 3 strand each spot and a 12" inspection hole. You may use 3/4" all thread only in core support with 3" max spacer, but this will count as 2 of your 6 places. The factory rubber bushing between the sub-frame and frame must remain! FOR W-Bodies only you CANNOT run all-thread all the way through the subframe, frame and hood! You can run 1 3/4" bolt through the sub frame and top of frame and then a 3/4" bolt through the core support and hood.
 - 9. Seat belt, helmet and eye protection must be worn always.
 - 10. Radiators must stay in original location and can be wired on

- all four corners. You may run electric fan. Factory condensers only and they may be wired in, not welded. NO added protectors of any kind.
- 11. Batteries must be moved to the passenger's side floor board. The back bar can't be any further back than 12" from driver's seat. NO kickers of any kind off the cage to anything. Center 17. Doors and trunk can be welded 6" on and 6" off all the way bar is okay but no kickers or anything. Cage is for SAFETY and NOT for strength for car. Gas tank holder can touch sheet metal by 2"x2" tubing only. No flat plate or Wide C channel. It can't be welded or bolted to anything on the back side. More for safety than strength. Must conform to tank. Or the holder can touch the window bar. Not both! I say it that way because 18. NO WELDING except bumpers and motor mounts. tions please ask first.
- need to stay factory Volvo. Yes you can run a Ford 2.3 in Ford cars only. Rear end itself can have a brace (NO BRACING) 21. No rust repairs on body or frame without calling first! FROM REAR END. Slip shafts are allowed.
- 13. No protectors at all. Lower Engine cradle only. No other protectors! Front pulley protector can be used but CANNOT add strength in any way or it will be cut.
- 14. You can use aftermarket steering column, factory tie rods used for strength in anyway.
- 15. Transmission coolers or oil coolers are allowed. No transmission protectors at all.
- 16. Any year factory bumpers which can be welded are allowed. Loaded factory bumpers are ok. Must be inside bumper only! If it's a homemade bumper it CANNOT have a sharp point! Anything that more than a 6 inch point over a 30" span. If we think the bumper is too much or unsafe it will not run! It's always safer to call first.
- Bumpers shocks not to exceed 10 inches, they will be measured 26. You can repair rear suspension on front wheel driver cars. You from back of bumper where the shocks are mounted/bolted/ welded! No sliding frame rails inside of the bumpers. NO YOU CANNOT USE A SHOCK THAT IS NOT FACTORY 27. We reserve the right to deny or DQ any entry at any time. TO THAT CAR. YOU CAN USE A PIECE OF 2"X2" PIPE Questions call first! John Perk: 859-393-8693.

- OR TUBING! EVEN ON FACTORY SHOCK THEY CAN ONLY BE WELDED THE FIRST 10". NO EXCEPTIONS AND NO YOU CAN'T BOLT THE EITHER. YOU CAN MAKE THE BUMPER SHOCKS SHORTER BUT NOT LONGER!
- around. You can run a back window bar that connects to the first 6: of the roof and the first 6" of the trunk only and trunk must stay in original position. No larger than 2'x2' material. The body of the car can be creased but the rear quarter panels must stay upright and trunk need to have a 12" inspection hole.
- some front wheel drives may want to second choice. Ques- 19. Do not do anything to your car to strengthen it in anyway other than what's in the rules. YOU will be loaded!!
- 12. No motor swaps. Ford to Ford and Chevy to Chevy. Volvo 20. All other cars components not mentioned must remain factory and stock to the car you are running.

 - 22. Do NOT do something to the car that's not listed above. Then try to tell me that rules didn't state that you "couldn't" do it. If you plan to do that. Please stay home! Questions, call first!
 - 23. Any tire and any wheel. If a solid filled tire start to come apart you will be Dq'ed for safety reasons.
 - only not to be reinforced. Front sway bar cannot be welded or 24. Yes, you can run a roll over bar. It must go straight up and over the roof, welded to the side of your cage only. It CAN-NOT go to your frame or floor pan. It cannot be bolted or welded to the roof of your car. The rear window bar cannot be welded or bolted to the roll over bar. Roll over bars are for safety, not for strength. *Added 1/14/18.
 - 25. PRE-RAN CARS can only have 2-3"x5" 1/4" thick plates where it is bent or broke. One per rail. NO SEDAGONS! YES THERE WILL BE SOME SHOWS THAT ARE FRONT WHEEL DRIVE ONLY!
 - must call with the question to fix it. We will determine what can be done. Thank You!





Friday, July 26, 2019



7 p.m. Main Arena NTPA Grand Nationals

Presented By: Tony Brown Chevrolet and Premier Crop Insurance

SUPERINTENDENTS: Jason Allen 270-668-3017 • Kevin Mills 270-945-4533 Fred L. Sipes 270-668-2783 • Day of Pull 270-422-2000



CLASSES

Light Super Stock Tractor Pro Stocks Tractor Super Farm Tractors
Two Wheel Drives Trucks

EQUIPMENT PROVIDED BY:

Hobdy-Dye-Read, Hardinsburg
Wright Implement Co. Hardinsburg
Jacobi Sales Inc. of Elizabethtown and Palmyra
Rent an Emmert
Wayne Supply Caterpillar
Lincoln Trail Powers of Past Club
Phillips Brothers Construction – Larry Phillips
Caster Mow'n Service
F.L. Sipes Farms
Ford Lawn Service

CONTRIBUTORS

Tony Brown Chevrolet
Farm Bureau Insurance
Knott's Supply
Brandenburg Auto Clinic
Greer Insurance
Dowell's Hardware
Barr Automotive
Myers Concrete Products
Neal's Trucking & Hauling
Leslie Stith Farms
Crop Production Service

Stonegate Realty
Lusk Mechanicals
Bim Trucking and Ready Mix
F. L. Sipes Farms
Andy Wilkins Family Contractors
Monument Chemical
B-Good Blasting, LLC
Dirt Works Unlimited, LLC
Cornerstone Animal Clinic

Trophies sponsored by the Sipes family: Fred L. Sipes and Melinda Banks Scales will open for weigh-in at 4:30 p.m. • Tech man's decision will be final.

Laser measurements by Smith Engineering & Land Surveys





7 p.m. Main Arena

NTPA Grand Nationals

Presented By: Tony Brown Chevrolet and Premier Crop Insurance

SUPERINTENDENTS: Jason Allen, 270-668-3017 • Kevin Mills 270-945-4533 Fred L. Sipes 270-668-2783 • Day of Pull 270-422-2000



CLASSES

Light Super Stock Tractor Pro Stocks Tractor

Super Farm Tractors Two Wheel Drives Trucks

CONTRIBUTORS

Tony Brown Goodyear Tires Meade County Judge Executive Gerry Lynn Stonegate Realty Barr Automotive Smith Auto/Napa Brandenburg Pharmacy Care Brandenburg Auto Clinic C & C Portables Bim's Trucking and Ready Mix F.L. Sipes Farms Neal's Trucking and Hauling Crop Productions Services **C&S Pumping**

Andy Wilkins Family Contracting

Monument Chemical

Compression Fabrication Machine

B-Good Blasting, LLC

Dirt Works Unlimited, LLC.

EQUIPMENT PROVIDED BY:


Hobdy-Dye-Read, Hardinsburg Wright Implement Co. Hardinsburg Jacobi Sales Inc. of Elizabethtown and Palmyra Rent an Emmert Wayne Supply Caterpillar Lincoln Trail Powers of Past Club Phillips Brothers Construction – Larry Phillips Caster Mow'n Service Ford Lawn Service F.L. Sipes Farm

Trophies sponsored by the Sipes family: Fred L. Sipes and Melinda Banks Scales will open for weigh-in at 4:30 p.m.

Laser measurements by Smith Engineering & Land Surveys

Tech man's decision will be final.





9

Schedule of Events

SATURDAY, JULY 20	WEDNESDAY, JULY 24
Fair Fest 1-mile Walk/Run7:40 a.m.	Meade County Farm Bureau Day All Day
Fair Fest 5K8 a.m.	Farm Bureau Community Breakfast . 7 a.m.
Antique Tractor & Engine Show9 a.m.	Beef Steer Shows
Baking Contest	Athletic Eventsnoon
Beef Cook Off	4-H/FFA Auction
Beef Breeding Shows 5:30 p.m.	Rides
Western Horse Show 6 p.m.	Garden Tractor Pull
Cornhole Tournament 7 p.m.	Texas Hold'Em 7 p.m.
	Mud Sling 7:30 p.m.
SUNDAY, JULY 21	
Antique Tractor & Engine Show9 a.m.	THURSDAY, JULY 25
Jackpot Swine Show10 a.m.	Enter Poultry & Rabbits 8:30 a.m - noon
Western Horse Shownoon	Miss Pre-Teen Pageant 5:30 p.m.
Fair Parade 2:30 n m	Rides 6 n m - closing
Community Gospel Sing 4 p.m.	Watermelon-Eating Contest 6:30 p m
Community Worship Service 6:30 p.m.	Horse Pull 6:30 p.m.
A CONTRACT HILLIAN	Miss Teen Pageant
MONDAY, JULY 22	Demo Derbies
Rabbit Show8:30 a.m.	
Poultry Show	FRIDAY, JULY 26
Swine Shows 5 p.m.	Hunter Horse Show
Rides	Rides
Miss Meade County	Truck & Tractor Pull
English & Miniature Horse Show 7 p.m.	
Demo Derbies	SATURDAY, JULY 27
Youth Talent Contest	Pet & Dog Show
\$8,000 Cash Drawingapp. 10 p.m.	Baby Contest 10 a.m.
THECDAY HHV22	Pedal Pull
TUESDAY, JULY 23	Draft Horse and Mule Show 10 a.m.
Sneep Snows	Children Mini-Truck Pullnoon
Goat Showsapp. 5 p.m.	Rides4 p.m closing
Peewee Miss	Prince and Princess 6 p.m.
Precious Miss	Commercial Exhibits Awards 6 p.m.
Rides	Truck & Tractor Pull
Back-Seat Driver	Little Mr. & Miss Meade Co. Fair 7 p.m.
	2019 Meade County Fair Catalog Compliments
KOI Drag Race 7 p.m. Truck and Tractor Pull 7:30 p.m.	
1140k and 1140tol 1 all 7.30 p.m.	of the Meade County Messenger

Commercial Buildings Exhibits Open Monday - Friday 5 - 9 p.m. • Saturday 3 - 6 p.m.

4-H, FFA Crops and Forages Building Youth Exhibits Monday - Saturday 5 - 9 p.m.

Home & Garden Building Exhibits Open Entry Check-in 7:30 a.m. - 12:30 p.m. Monday 6 - 9 p.m. • Tuesday 5 - 9 p.m. • Wednesday 1 - 9 p.m. • Thursday, Friday, Saturday 5 - 9 p.m.

MEXICAN RESTAURANT Daily Food Specials! BRANDENBURG We discount: Seniors **634 Bypass Rd.** • Fire/Police **Brandenburg, Ky. • 270-422-335** Military We have HARDINSBURG steaks and burgers! **511 Old Hwy 60, Suite 11 Hardinsburg, Ky. • 270–580–4488** IRVINGTON **215 W Highway 60 Irvington, Ky. • 270-547-6600** RADCUISE **2021 Walmart Way Radeliff, Ky. • 270-352-5025** MeadeKyFair.com MeadeCountyMessenger.com



1427 HIGHWAY 79 – BRANDENBURG – KY – 40108

(270) 422-4646

WWW.PIKELAWNANDGARDEN.COM

Friday, July 26, 2019

Hunter Horse Show

10 a.m. Horse Arena

SUPERINTENDENTS: Steve and Sandy Dowell, 270-497-4510 SUPERINTENDENT: Bridget Love and Morgan Love,

• \$5 entry fee per class • No payback Ribbons awarded 4 places each class Ultra casual attire, approved helmet

• Negative Coggins and Health Certificate required

1. Walk/trot poles

2. Walk/trot 18" crossrails

3. Walk/trot 18" crossrails

4. Walk/trot flat

5. 18" Verticals

6. 18" Verticals

7. Walk/trot flat

8. 2' Verticals

9. 2' Verticals

10. Walk/trot/canter flat

11. Gamblers choice

12. Possibly another added

class

Saturday, July 27, 2019

Pet and Dog Show

9 a.m. Main Arena

SUPERINTENDENT: Bridgette Powers, 270-668-5399 • Rachael Mangin 270-945-9900

Registration begins at 8:45 a.m. or preregister by calling Bridgette

PRIZES: First \$3, Second \$2, Third \$1.

CHILD'S PETS

Exhibitor 12 years and under

- 1. Child's cat any age
- 2. Child's dog any age
- 3. Child's pet other than cat or dog any age

DOGS

- 4. Puppy under 6 months
- 5. Dog 20 lbs. and under
- 6. Dog over 20 lbs.
- 7. Sporting Dog breeds widely known for hunting, etc.
- 8. Working Dog breeds widely known for herding, pulling, etc.

OTHER

- 9. Cat any age
- 10. Pet other than cat or dog any age
- 11. Best pet trick

CHAMPIONSHIP

Grand Champion and Reserve Grand Champion trophy

Pedal Pull

11 a.m. Sportmans Club

TROPHY AND RIBBONS

Pedal Pull participants in classes 1-4 must be under 12 years old.

CLASSES BOYS & GIRLS

- 1. 30-40 Pounds
- 2. 41-60 Pounds
- 3. 61-80 Pounds
- 4. 81-Pounds and up

Saturday, July 27, 2019

Baby Contest

10 a.m.

Farm Bureau Community Building

SUPERINTENDENT: Bridget Love and Morgan Love, 270-668-5370 or 270-668-5571

PRIZES: Trophy given for first, second and third places.

1. Boy -0 to 5 months

5. Boy -12 to 17 months

2. Girl - 0 to 5 months

6. Girl - 12 to 17 months

3. Boy -6 to 11 months

7. Boy -18 to 23 months

4. Girl - 6 to 11 months

8. Girl - 18 to 23 months

RULES

- 1. Children and at least one parent must reside in Meade County.
- 2. Children will be judged on sight, on apparent good health, charm and personality.
- 3. All children must register with superintendent between 8:30 a.m. and 9:45 a.m. on date of contest.
- 4. Birth certificate REQUIRED for registration!
- 5. Parents must have children in place for judging at 10 a.m.
- 6. There is no dress code children can wear whatever makes them happy!
- 7. There is a \$5 entry fee, per child CASH ONLY! Pay at registration.



Children's Mini-Truck Pull

Noon

In the show barn

SUPERINTENDENT: Greg Shoulders 502-548-0363

CONTRIBUTOR: Uhl Truck Sales/Trivista Company, Louisville, Ky 502-451-8360

CLASSES

2-Wheel Stock 2-Wheel Modified Open Modified First through fifth place in each class will receive a trophy.

RULES

- 1. Each contestant must furnish their own pulling vehicle.
- 2. Each contestant must supply and wear a helmet.
- 3. Draw for pull positions.
- 4. (1) 12-volt or (2) 6-volt batteries in stock class.
- 5. (2) 12-volt batteries in modified classes. (24 volts).
- 6. Stock gears only in all classes.
- 7. Only battery-powered vehicles allowed.
- 8. Tire grooving legal. No screws or metal in tires.
- 9. All vehicles need to have a hitch and must not be higher than 13 inches.
- 10. Track will be 60 feet long for full pull.
- 11. Weights are permitted in all classes.
- 12. All weights must be secured.
- 13. Enter at your own risk.
- 14. Superintendent has final decision on all rules.

Draft Horse and Mule Show

10 a.m. Horse Arena

SUPERINTENDENTS: Matt Fackler, 270-668-7447 • M.J. Popham, 270-547-9510

PAYBACK & RIBBONS: First \$50, second \$40, third \$30, fourth \$20, fifth \$10.

Each entry must have a back number associated to the entry. Failure to due so will result in a disqualification and no refund will be given.

SHOW RULES & REGULATIONS

- 1. Pair classes will be judged 60% match and 40% conformation.
- 2. All entries shall have current negative Coggins test and out-of-state entries shall have current 30-day health papers.
- 3. Show superintendents and judge reserve the right to interpret rules to ensure fairness to all entrants.
- 4. Class 15 shall be judged on the entrants' ability to show the animal and not on the animal itself.
- 5. Anyone under the age of 18 must have parents' permission to compete.
- 6. Classes 15, 17 and 19 will have pattern posted at start of show.
- 7. Protest: A protest must be in writing, signed and addressed to the chairman of the show and accompanied by a deposit of \$25. It must be received by the chairman by the end of the show. If the protest is sustained, the deposit shall be returned. If not sustained, the deposit shall be forfeited to the Meade County Fair Horse Show.
- 8. The horse show committee will not be held responsible in case of accidents or theft. All precautions will be taken for the protection of riders, and their animals, but no responsibility will be assumed by the Meade County Fair Board.
- 9. NO REFUNDS.
- 10. Announcements day of show take precedence over printed material on catalogs or show bills.

Mules	
1. Mule, nondraft type (1 year & under)	\$12
2. Mule, nondraft type (2 yrs. & 3 yrs.)	
3. Mule, nondraft type (4 yrs. & older)	
4. Pair of mules, mare any age	
5. Pair of mules, gelding any age	
6. Draft mule, mare any age	
7. Draft mule, gelding any age	
8. Pair of draft mares, any age	
9. Pair of draft gelding, any age	
3 3, 3 6	
Draft Horses	
10. Draft horse (1 year & under)	\$12
11. Draft horse (2 yrs. & 3 yrs.)	
12. Draft horse (4 yrs. & older)	
13. Pair of draft mares, any age	
14. Pair of draft gelding, any age	
15. Youth Showmanship	
16. Lead Line (riders 10 yrs & under on mule, haflinger of	
100% payback with trophy and ribbon	



Action Classes

ENTRY FEE: \$12 per entry per class, plus gate admission. **PAYBACK & RIBBONS:** First \$50, second \$40, third \$30, fourth \$20, fifth \$10.

17. Snigging Team	\$12
18. Snigging Single	
19. Trail Class	\$12
20. Mule Balloon Derby	\$12
21. Chicken Race	\$12
22. Pantyhose Race	\$12
23. Catalog Race	\$12
24. Boot Race	\$12
25. Mule Rescue Race	\$12
26. Scoop Shovel Race	\$12
•	

CONTRIBUTORS:

Barr Automotive • Popham Stock Farms • The Shop
Dr. Todd Ray – Leitchfield Veterinarian Clinic
Lancaster Electric • Wright's Implement of Hardinsburg
Masterson's Auto Parts & Salvage • Lancaster Electric
Fords Lawn Service • Crop Production Services of Ekron
Hardinsburg Tire • Myers Concrete Products
Medley's Heating, Cooling & Plumbing



Prince and Princess Pageant

6 p.m.
Farm Bureau Community Building

The contest is limited to 25 couples. \$30 ENTRY FEE PAGEANT DIRECTORS:

Anita Hobbs, 270-422-4108 Darla Anderson Robertson, 270-547-4247

PRIZES: Winners – Crown, trophy, sash and \$25 cash each; First runners-up – Trophy; Second runners-up – Trophy; Third runners-up – Trophy; Fourth runners-up – Trophy; People's Choice – Trophy.

CONTRIBUTORS:

Darla's Hair Studio • Hobbs Electric • Meade County Pediatrics

RULES

- 1. Contestants must be residents of Meade County.
- 2. Contestants must enter as a couple.
- 3. Contestants must have reached their 3rd birthday and cannot have reached their 5th birthday by midnight of June 30, 2017.
- 4. Couples shall appear in age appropriate attire. **Girls:** No beads, pearls, rhinestones, or sequins on the dress. **Boys:** No tuxes or any part of a tux.
- 5. Professional models are not eligible. Also no modeling routine can be performed while on stage.



2018 Prince and Princess Lennon Morgan and Wyatt Medley



In no particular order **2018 Winners:** Corri Laine Brown and Cooper Lee Lane, **1st Runners-up:** Paisley Barr and Nixon Darnall, **2nd Runners-up:** Sadie Gerkins and Bow Anderson, **3rd Runners-up:** Tammylee Pike and Kipton Kendall, **4th Runners-up:** Emily True and Bransyn Brown, **People Choice**: Hadley Thomas and Zaxlie Fackler.

Little Mr. and Miss Meade County Fair Pageant

7 p.m.
Farm Bureau Community Building

The contest is limited to 25 couples. \$30 ENTRY FEE PAGEANT SUPERITENDENTS:

Anita Hobbs, 270-422-4108 Darla Anderson Robertson, 270-547-4247.

PRIZES:

Winners – Crown, trophy, sash and \$25 cash each; First runners-up – Trophy and ribbon; Second runners-up – Trophy and ribbon; Third runners-up – Trophy and ribbon; Fourth runners-up – Trophy and ribbon; People's Choice – Trophy

RULES

- 1. Contestants must be residents of Meade County.
- 2. Contestants must enter as a couple.
- 3. Contestants must have reached their 5th birthday and cannot have reached their 8th birthday by midnight of June 30, 2017.
- 4. Couples shall appear in age appropriate attire. **Girls:** No beads, pearls, rhinestones, or sequins on the dress. **Boys:** No tuxes or any part of a tux.
- 5. Contestants will also compete in a 2-minute personal interview wearing denim shorts and T-shirt. (T-shirts will be provided.) Contestants will also wear tennis shoes and socks during the interview.
- 6. Professional models are not eligible. Also no modeling routine can be performed while on stage.
- 7. Winners will advance to competition in the Little Mr. & Miss Kentucky County Fair Pageant held during the Kentucky State Fair

CONTRIBUTORS:

Darla's Hair Studio • Hobbs Electric • Meade County Pediatrics



2018 Little Mr and Miss Kimber Wise and Seth Hockman

61



In no particular order **2018 Winners:** Kimber Wise and Seth Hockman, **1st Runners-up:** Catherine Redmon and Chance Hager, **2nd Runners-up:** Evie Ann Keith and Kaden Roberts, **3rd Runners-up:** Whitleigh Perguson and Evan Embry, **4th Runners-up:** Hadley Gerkins and Easton Anderson, **People's Choice:** Savvy Lambert and Bentley Hager.



O^{*}UP TO 84 + NO PAYMENTS FOR 90 DAYS* OR \$2700 Cash Back* (T-L-B)

Meet the compact and powerful KIOTI® CS Series. With an ergonomic workstation, tight turning radius, and hydrostatic transmission, hard work has never been so easy, or fun. For a limited time, get 0% Financing up to 84 months plus no payments for 90 days* or choose up to \$2700 cash back* on the KIOTI® CS Series. Top this deal off with KIOTI's 6 year unlimited hour* industry leading warranty and you can't beat it. Learn more about the CS Series and this offer at your authorized KIOTI Tractor Dealer.



*Offer available April 1,2018 – June 30, 2018. Cannot be combined with any other offer. Offer based on the purchase of eligible equipment defined in promotional program. Additional fees may apply, Pricing, payments and models may vary by dealer. Customers, must take delivery prior to the end of the program period. Some customers will not qualify, Some restrictions apply. Financing subject to credit approval. Offer available on new equipment only, Prior purchases are not eligible. For Year Warranty for Non-Commercial, residential use only. 6 Year Warranty applies to CS, CK10, DK10 and NX model XIOTI tractors and must be purchased and registered between September 1, 2016 - June 30, 2018. Offer valid only at participating Dealers. Offer subject to change without notice. See your dealer for details. Pricing in USD, Program not available for consumer use transactions involving Kentucky commers.

© 2018 KIOTI Tractor Company a Division of Daedong-USA, Inc.





www.gentrysonline.com

BRING IN THIS AD FOR \$5 off a purchase of \$25 or more!!!

Excludes BG Cellular Devices, Services, and Clearance Items

Gentry's continues to expand our product lines!

Gentry's is your FULL SERVICE Graphic Design and Promotional Products
Partner! From logo design, to apparel selection, embroidery and marketing
materials - we can do it all!

Gentry's can outfit your team, company, church, or civic group with exactly what you need!

COME SEE US IN THE MERCHANT'S BUILDING

Premium Devices.
Best Service.
Great Prices.





1571 East HWY 60 Harned, KY 40144

Gentry's General Store
(O) @gentrys.store

SERVING BRECKINRIDGE AND SURROUNDING COUNTIES

Department E: Fruits & Vegetables

Superintendent: Carroll Fackler

HOME & GARDEN EXHIBIT HALL COORDINATOR:

Jennifer Bridge, Extension Agent for Family and Consumer Sciences Education – Meade County, 270-422-4958

RULES

- 1. Entries will be accepted between 7:30 a.m. and 12:30 p.m. on Monday, July 22. Doors will be closed at 12:30. No exceptions. Judging will be on Monday afternoon.
- 2. No entry should leave the Fruits and Vegetables Department until 2:00 p.m., Sunday, July 28. If entry is removed before this time, it will not receive a premium even if the entry placed in top three of class. All entries must be picked up between 2:00 p.m. - 3:30 p.m. on Sunday, July 28.
- 3. No individual may have more than one entry in each class.
- 4. Item must be homegrown by individual.
- 5. Exhibits are judged on quality. In order to keep all entries uniform, a small or large plate will be provided for all entries other than 'Display' Entries. Entries including the word 'Display' are judged not only on quality but also on variety, creativity, visual appeal, etc. Displays should be self-contained in a basket, tray, crate, etc; the outer measurements cannot exceed 18" X 24" (inches).
- 6. No entries containing glass will be accepted.
- 7. Judging will be done by qualified out of county judges, and they will have the right to disqualify an entry if not of quality to be judged or does not meet category criteria.
- 8. Providing address labels will be extremely helpful and speed up registration.

All categories will receive: 1st \$5; 2nd \$3; 3rd \$2, unless otherwise indicated. Two Grand Champion ribbons will be given. (One for Fruits and one for Vegetables).

In recognition of the late Minnie Lee Richardson's dedication to the Meade County Fair and the Fruit and Vegetables Department, an award has been created. The Minnie Lee Richardson Outstanding Entry will be determined by the department judges and will be awarded on creativity, appearance and quality.

- 1. Vegetable or Fruit Critter Odd shaped vegetable or fruit that 31. Pumpkin pie, small variety, best resembles an animal. Simple embellishments allowed.
- 2. Most unusual shaped vegetable
- 3. Beans Bush, 1 dozen
- 4. Beans Pole, 1 dozen
- 5. Cabbage 1 head (green)
- 6. Cabbage 1 head (red)
- 7. Best large cabbage any variety
- 8. Cantaloupe 1 best large variety
- 9. Cantaloupe 1 best small variety
- 10. Cucumbers -3, small for pickling
- 11. Cucumbers -3, for slicing
- 12. Cushaw
- 13. Eggplant 1
- 14. Okra 6 pods
- 15. Onions -6, white
- 16. Onions 6, yellow
- 17. Onions -6, red
- 18. Banana Pepper, sweet, 3
- 19. Banana Pepper, hot, 3
- 20. Bell Peppers green, large type, 3
- 21. Bell Peppers yellow, 3
- 22. Bell Peppers—red, 3
- 23. Peppers (hot) string of 15-20
- 24. Peppers Jalapeno, 3
- 25. Peppers any other variety, 3
- 26. Collection of Peppers, any variety, 4 or more different kinds
- 27. Potatoes Red Pontiac, 3
- 28. Potatoes Kennebec, 3
- 29. Potatoes sweet, any variety, 3
- 30. Potatoes largest, any variety, 3

- 32. Pumpkin any variety, best
- 33. Pumpkin largest
- 34. Rhubarb red or green variety, 1 bunch of 4
- 35. Squash Zucchini, 3
- 36. Squash Butternut, 3
- 37. Squash Crookneck, 3
- 38. Squash Straightneck, 3
- 39. Largest Zucchini, 1
- 40. Squash any other variety, 3
- 41. Sweet Corn white, 3 ears in husk
- 42. Sweet Corn yellow, 3 ears in husk
- 43. Sweet Corn Bi-color, 3 ears in husk
- 44. Cherry Tomatoes 6
- 45. Tomatoes red, best large variety, 3
- 46. Tomatoes yellow, best large variety, 3
- 47. Tomatoes pink, best large variety, 3
- 48. Tomatoes any other variety, 3
- 49. Tomatoes green, best variety, suitable for fried or other dishes, 3
- 50. Tomatoes collection of 4 different kinds
- 51. Tomatoes Roma, 3
- 52. Grape tomatoes, 6
- 53. Watermelon Any variety
- 54. Watermelon largest, any variety
- 55. Vegetable Display 6 or more different vegetables. (Display should be self-contained, no larger than 18"X24" (inches) and must fit easily on display shelf)
- 56. Collection of gourds, 3, green
- 57. Collection of gourds, 3, dried
- 58. Collection of herbs (seasoning) 4 or more

- 59. Best looking sunflower (head)
- 60. Apples any variety, 3
- 61. Blackberries 1 pint Tame
- 62. Blackberries 1 pint Wild
- 63. Berries, any other variety, 1 pint
- 64. Peaches Any variety, 3
- 65. Pears Any variety, 3
- 66. Grapes, any variety, 3 bunches
- 67. Plums, any variety, 3

- 68. Display of fruit, 4 or more different kinds. (Display should be self-contained, no larger than 18"X24" (inches) and must fit easily on display shelf)
- 69. Nature's Bounty Display may include the following: pawpaws, persimmons, plums, pecans, nuts, fruits, vegetables etc. Minimum of 6 different varieties. (Display should be self-contained, no larger than 18"X24" (inches) and must fit easily on display shelf) (Category will receive: 1st \$10; 2nd \$7; 3rd \$4)
- 70. Garlic 3 bulbs







155 Bypass Rd, Brandenburg, KY

Mon. - Thur. 8 a.m. to 11 p.m. Fri. and Sat.. 8 a.m. to 12 a.m. Sun. 1 - 9 p.m.



10% off on 1.75 liter or half gallon through fair week only

PACKAGE LIQUORS *DRIVE THRU **LOTTERY**

Fum at the 2019 Meade County Fair!

Call Sharon Ledford at PLANTER'S CO-OP INSURANCE

Irvington, Ky. • Since 1904

270-547-8467 • 270-547-3921

Do you have your farm machinery insured?

for a quote today! We also insure seasonal property!

"We love rental property!"



Bim's Trucking

Crushed Stone and Sand for Residential and Farm uses and Driveways and more



Bim's Ready Mix Concrete

Quality Concrete at affordable prices for New Homes, Farms use, Residential projects and more



call us at 270-422-4155 or 270-422-7744 120 Shamrock Rd., Brandenburg, Ky

For "Products You Can Build On"

Department F Field Crops and Forages

In the 4-H Building

All entries must have been grown and/or harvested between July 22, 2018 and July 22, 2019. Entries will be accepted Monday, July 22 between 8 a.m. and 12:30 p.m. Entries may be picked up Sunday, July 28, between 1 p.m. and 2 p.m.

Items 1-15: Blue ribbon, \$5; red ribbon, \$3; white ribbon, \$2; Items 16-17: Blue ribbon, \$6; red ribbon, \$4; white ribbon, \$3;

CORN

- 1. 10 ears yellow corn
- 2. 10 ears white corn
- 3. Single ear white corn
- 4. Single ear yellow corn
- 5. Yellow or white shelled, 1 qt. 12. Orchardgrass, 10 lbs.

WHEAT

6. Winter wheat, 1 qt.

SOYBEAN

7. Soybeans, 1 qt.

HAY

- 8. Alfalfa, 10 lbs.
- 9. Alfalfa/Grass, 10 lbs.
- 10. Timothy, 10 lbs.
- 11. Fescue, 10 lbs.
- 13. Lespedeza/Grass, 10 lbs.
- 14. Red Clover/Grass, 10 lbs.
- 15. White Clover/Grass, 10 lbs.

TOBACCO

16. 1 stick, 5 plants tobacco

AGRICULTURE PRODUCTS

17. Agriculture products display







Department G Plants and Flowers

In the Home and Garden Building

SUPERINTENDENT: Pat Carlson

HOME & GARDEN EXHIBIT HALL COORDINATOR: Jennifer Bridge, Extension Agent for Family and Consumer Sciences Education – Meade County, 270-422-4958

RULES

- 1. Entries will be accepted between 7:30 a.m. and 12:30 p.m. on **Monday, July 22**. Doors will be closed at 12:30 p.m. No exceptions. Judging will be on Monday afternoon.
- 2. No entry should leave the Flower Department until 2 p.m., Sunday, July 26. If entry is removed before this time, it will not receive a premium even if the entry placed in top three of class. All entries must be picked up between 2:00 p.m. 3:30 p.m. on Sunday, July 28. Claim tickets must be presented to workers prior to pick-up.
- 3. No individual may have more than one entry in each class.
- 4. Judging will be done by qualified out of county judges, and they will have the right to disqualify an entry if not of quality to be judged or does not meet category criteria.
- 5. Items must be displayed in a vase tall enough to support the entry.
- 6. Proper container and arrangement of categories 20-27 are considered when judging.
- 7. The miniature category should be no higher than 3" in height including vase.
- 8. Plants that are unusually large or heavy MUST BE HANDLED BY THE ENTRANT.

In recognition of Virgie K. Taylor's dedication to the Meade County Fair and the Plants and Flowers Department, an award has been created. The Virgie K. Taylor Outstanding Entry will be determined by the department judges and will be awarded on Most Creative Entry. All categories will receive: 1st, \$5; 2nd, \$3; 3rd, \$2. One Grand Champion ribbon will be given.

- 1. Roses, container of 1-3
- 2. Arrangement of roses
- 3. Zinnias, large, container of 6
- 4. Zinnias, small, container of 6
- 5. Marigolds, small container of 6
- 6. Marigolds, large container of 6
- 7. Collection of 5 or more flowering herbs
- 8. Dahlias, large, container of 3
- 9. Dahlias, small, container of 3
- 10. Gladioli, container of 3
- 11. Flowering Begonia
- 12. Flowering Geranium
- 13. Foliage plant
- 14. Flowering houseplant
- 15. Miscellaneous plant
- 16. African Violet
- 17. Cacti
- 18. Jade Plant
- 19. Arrangement of garden flowers (kitchen)
- 20. Arrangement of garden flowers (dining table arrangement)
- 21. Arrangement of garden flowers (living room)
- 22. Miniature arrangement of garden flowers (No higher than 3" in height including vase)
- 23. Arrangement of silk flowers
- 24. Succulent plant
- 25. Miscellaneous arrangement of fresh flowers
- 26. Small bloom daylily, 5 stems per container, no filler
- 27. Large bloom daylily, 5 stems per container, no filler
- 28. Ornamental daylily, 3 per container, no filler, no Resurrection lilies
- 29. Lily, any kind, not mentioned, 3 per container, no filler
- 30. Coleus, any variety
- 31. Hanging basket (flowering)
- 32. Hanging basket (non flowering)
- 33. Sunflowers any size or variety
- 34. Miscellaneous flowers

- 35. Most unusual plant or flower
- 36. Terrarium
- 37. Combo planter, 3 or more variety
- 38. Fairy Garden Must contain at least one (1) live plant



Department H: Home Economics

In the Home and Garden Building

SUPERINTENDENT: Janet Hobbs

HOME & GARDEN EXHIBIT HALL COORDINATOR: Jennifer Bridge, Extension Agent for Family & Consumer Sciences Education - Meade County, 270-422-4958

RULES

- 1. All entries must be handmade and be owned or made by the within last four (4) years.
- Home & Garden Exhibit Hall between 7:30 a.m. and 12:30 p.m. on Monday, July 22. Doors will close at 12:30 p.m. Judging will take place on Monday at 1:30 p.m. The building is closed to the public during judging.
- Viewing hours will be 6:00 p.m. until 9:00 p.m. on Monday; 5:00 p.m. until 9:00 p.m. on Tuesday, Thursday, Friday and Saturday; 1:00 p.m. until 9:00 p.m. on Wednesday.
- Exhibitors MUST remove articles from this department on Sunday, July 28 between 2:00 p.m. and 3:30 p.m. Any article removed before this time will not receive a premium, even if it is placed in the top three of its category.
- 5. No individual may have more than one entry in each category.
- 6. Previous blue ribbon articles cannot be entered again. Items 14. A special ribbon award titled "The Charlotte Lawson Creative not receiving a blue ribbon can be entered 3 times maximum.
- All entries must be clean and prepared for exhibit.
- Miscellaneous categories are only for those entries that cannot 15. All pictures must be framed and have finished back suitable be entered in other listed categories.
- 9. All entries must be labeled. Canned goods will be accepted 16. A collection must consist of three (3) or more items. in clear standard canning jars with rings (Mason, Kerr, Ball, etc... not mayonnaise or other jars used for other purposes) and must have exhibitor's initials on the bottom of the jar and

COOKING - Display food on 6-inch or less plate

Breads

- 1. Plate of 3 biscuits
- 2. Plate of 3 corn sticks or corn muffins
- 3. Plate of 3 yeast rolls.
- 4. ½ loaf of quick bread
- 5. ½ loaf of yeast bread
- 6. Plate of 3 muffins
- 7. ½ loaf of sour dough bread
- 8. Other breads

<u>Cakes</u> (no refrigerated types and no cream cheese frosting)

- 9. ¹/₄ Jam cake, iced
- 10. 1/4 Pound cake
- 11. ½ Coffee cake
- 12. 1/4 Layer Cake, iced
- 13. ½ Low-fat/Sugar-free cake
- 14. Plate of 2 cupcakes, frosted
- 15. 1/4 Miscellaneous cake

Cookies

- 16. Plate of 3 brownies
- 17. Plate of 3 oatmeal cookies
- 18. Plate of 3 sugar cookies
- 19. Plate of 3 chocolate chip cookies
- 20. Plate of 3 miscellaneous cookies (all one kind)

Candy

- 21. Jar of at least 10 pieces hard candy
- 22. Plate of 3 pieces of peanut butter fudge

- made within the last two (2) years.
- exhibitor unless entering in vintage category; must be made 10. If there is more than one article (i.e. sets, pairs) in any exhibit, they should be fastened together securely.
- Entries will be accepted in the Home Economics section of the 11. The management will not be responsible for any article exhibited, but due care will be given to the handling of the articles and attendants will be furnished to give reasonable protection to exhibit at all times.
 - 12. Judging will be conducted by out of town judges whose decision will be final. Judges will have the right to disqualify an entry if not of quality to be judged.
 - 13. Grand Champion ribbons will be given to twelve (12) Home Economics entries: 1-Cooking, 1-Canning, 1-Quilts, 1-Crocheted/Knitted, 1-Clothing, 1-Handicrafts, 1-Wall Hangings, 1-Christmas, 1-Men's Corner, 1-Hobbies, 1-Children's Corner, 1-Teen Corner. No prize money will be given for Grand Champion winners.
 - Writing Award" will be given to an outstanding entry in the Writer's Corner. No prize money will be given.
 - and safe for hanging.

 - All categories will receive: 1st, \$5; 2nd, \$3; 3rd, \$2, unless otherwise indicated.
 - 23. Plate of 3 pieces of chocolate fudge
 - 24. Plate of 3 pieces miscellaneous candy (all one kind)

Pies

- 25. ¹/₄ Apple pie
- 26. ½ Cherry pie
- 27. ¹/₄ Peach pie
- 28. ¹/₄ Blackberry pie
- 29. 1/4 Other fruit pie
- 30. ¹/₄ Miscellaneous pie (cream pies will not be accepted)

Teen's Cooking: (Ages 13-17)

- 31. Plate of 3 biscuits
- 32. Plate of 3 yeast rolls
- 33. ½ loaf of quick bread
- 34. ¼ layered cake, iced
- 35. Plate of 2 cupcakes, frosted
- 36. Plate of 3 brownies
- 37. Plate 3 oatmeal cookies
- 38. Plate of 3 chocolate chip cookies
- 39. Plate of 3 pieces of peanut butter fudge
- 40. Plate of 3 miscellaneous cookies (all one kind)

Children's Cooking: (Ages 12 and under)

- 41. ½ loaf of quick bread
- 42. Plate of 2 cupcakes, frosted
- 43. Plate of 3 brownies
- 44. Plate of 3 oatmeal cookies
- 45. Plate of 3 chocolate chip cookies
- 46. Plate of 3 peanut butter cookies

- 47. Plate of 3 no-bake cookies
- 48. Plate of 3 pieces of candy
- 49. Plate of 3 miscellaneous cookies (all one kind)

CANNING (Either quarts, pints or half pints)

Fruits (Quarts or Pints)

- 50. Peaches
- 51. Apples
- 52. Cherries
- 53. Pears
- 54. Applesauce
- 55. Blackberries
- 56. Miscellaneous fruits

Vegetables (Quarts or pints)

- 57. Green beans
- 58. Corn
- 59. Tomatoes
- 60. Tomato juice
- 61. Sauerkraut
- 62. Soup mixture
- 63. Miscellaneous vegetable

Pickles or relish (Quarts or pints)

- 64. Cucumber pickles
- 65. Bread and butter pickles
- 66. Dill pickles
- 67. Beet pickles
- 68. Miscellaneous pickles
- 69. Pickled vegetables
- 70. Pickled peppers
- 71. Cucumber relish
- 72. Corn relish

- 73 Salsa
- 74. Miscellaneous relish

Sauces (Quarts or pints)

- 75. Barbeque sauce
- 76. Spaghetti sauce
- 77. Ketchup
- 78. Miscellaneous sauce

Jellies, preserves and jams (Pints or half pints)

- 79. Apple jelly
- 80. Grape jelly
- 81. Blackberry jelly
- 82. Sugar-free jelly
- 83. Miscellaneous Jelly
- 84. Strawberry preserves
- 85. Peach preserves
- 86. Sugar-free preserves
- 87. Miscellaneous Preserves
- 88. Strawberry jam
- 89. Blackberry Jam
- 90. Sugar-free jam
- 91. Miscellaneous Jam
- 92. Fruit butter
- 93. Honey without comb

Teen's Canning (Ages 13-17)

- 94. Salsa
- 95. Jellies, preserves and jams
- 96. Miscellaneous relish

Children's Canning (Ages 12 and under)

- 97. 1 canned vegetable
- 98. 1 canned fruit



Kentucky Land Company of Invinction Buying and selling

Company of Irvington

"We Buy and Sell Land"

NO CREDIT CHECK OWNER FINANCING

NEED TO SELL YOU HOME OR LAND?

Give us a call; we pay cash same day



NEW OFFICE HOURS:

Mon - Fri 8 a.m. - 5 p.m. •

Sat. 8 a.m. - 3 p.m. and Sun. CLOSED

WWW.KY-LANDCO.COM

498 South Woodlawn Street, Irvingron, KY 40146 E-Mail: kyland@bbtel.,com

Office: 270-547-4222 • 270-828-4926 • 270-877-1350



Since 1988

99. 1 miscellaneous canning

QUILTS

- 100. Appliquéd quilts
- 101. Hand embroidered
- 102. Machine embroidered
- 103. Hand pieced machine quilted
- 104. Machine pieced, machine quilted
- 105. Machine pieced, hand quilted
- 106. Hand pieced, hand quilted
- 107. Most creative quilt
- 108. Baby quilt, machine pieced, machine quilted
- 109. Baby quilt, hand pieced, hand quilted
- 110. Baby quilt, mixed techniques
- 111. Vintage quilts (20 years or older) in good condition
- 112. Mixed, Pieced and Appliqué
- 113. Quilt from kit
- 114. First time quilt (Ages 17 and under)
- 115. First time quilt (Ages 18 and over)
- 116. Group quilt
- 117. Senior adult (Ages 65 and over) quilt
- 118. Theme quilt
- 119. Lap quilt
- 120. T-shirt quilt
- 121. Miniature pieced quilt, 18" or less, must quilt block
- 122. Unquilted, pieced quilt tops
- 123. Miscellaneous quilt
- 124. Miscellaneous coverlet

Crocheted Goods

- 125. Granny square afghan (no larger than 60" x 72")
- 126. Crocheted afghan (no larger than 60" x 72")

- 127. Baby crocheted afghan (no larger than 45" x 60")
- 128. Sweater for infant (Ages 0-3)
- 129. Sweater for child (Ages 4-12)
- 130. Crocheted baby booties or shoes
- 131. Crocheted baby hat/bonnet
- 132. Table runner (up to 72" in length)
- 133. Doily
- 134. Scarf
- 135. Cape, shawl, shrug, stole or poncho
- 136. Crocheted doll clothes
- 137. Crocheted item (Ages 13-17)
- 138. Miscellaneous crochet clothing
- 139. Miscellaneous crochet (other than mentioned)

Knitted Goods

- 140. Baby afghan (no larger than 45" x 60")
- 141. Adult sweaters
- 142. Baby sweater (Ages 0-3)
- 143. Sweater for child, (Ages 4-12)
- 144. Baby booties or shoes
- 145. Baby Hat/Bonnet
- 146. Scarf & hat or scarf & mittens
- 147. Cape, shawl, poncho, shrug or stole
- 148. Scarf only
- 149. Mittens or gloves
- 150. Knitted item (Ages 13-17)
- 151. Miscellaneous knitted item

CLOTHING and TEXTILES

- 152. Adult sports clothing
- 153. Adult casual clothing
- 154. Adult special occasion



POWERS













We Beat Any Big City Deal

1065 E. HWY. 60 HARDINSBURG, KENTUCKY 40143 (270) 756-5212 (888) 655-5212 FAX: (270) 756-6063

1517 ELIZABETHTOWN RD. LEITCHFIELD, KENTUCKY 42754 (270) 259-CHEV(2438) FAX: (270) 259-0026

www.danpowersgmcenter.com

- 155. Adult clothing miscellaneous
- 156. Children's clothing, special occasion
- 157. Children's clothing, casual
- 158. Children's clothing, miscellaneous
- 159. Accessory
- 160. Vest
- 161. Handmade Doll Clothing
- 162. Apron full
- 163. Apron half
- 164. Purse or tote
- 165. Costume
- 166. Miscellaneous clothing

Handicrafts

- 167. Decorative towels
- 168. Embroidered pillowcase (bring 1)
- 169. Miscellaneous pillowcase (bring 1)
- 170. Pin cushion
- 171. Handmade doll
- 172. Handmade animal
- 173. Placemat
- 174. Potholders/Hot Dish Mat
- 175. Tablecloth
- 176. Table runner (up to 90" long)
- 177. Hand towel
- 178. Kitchen tea or dish towel
- 179. Recycled handicraft
- 180. Decorative painted handicraft
- 181. Miscellaneous handicraft
- 182. Machine embroidered item
- 183. Grapevine items

- 184. Handmade holiday wreaths (other than Christmas)
- 185. Handmade door or wall decorations other than holiday
- 186. Handmade jewelry, original design (placed in box or bag)
- 187. Handmade jewelry, beaded design (placed in box or bag)
- 188. Handmade jewelry, mixed media (placed in box or bag)
- 189. Recyclable wearable or accessory
- 190. Painted or decorated gourds
- 191. Nature crafts
- 192. Decorated hats (Derby, etc.)
- 193. Tatted items
- 194. Felting
- 195. Handmade Rug
- 196. Miscellaneous decorated shirts
- 197. Miscellaneous wood item

Baskets

- 198. Basket made from natural materials
- 199. Decorated basket
- 200. Miscellaneous basket


Wall Hanging (equipped to hang)

- 201. Quilted pieced wall hanging
- 202. Quilted non-pieced wall hanging
- 203. Embroidered wall hanging
- 204. Miniature wall hanging, 24" maximum per side or maximum of 96" around outside edge
- 205. Miscellaneous wall hanging

Pillows

- 206. Quilted pillow
- 207. Pieced quilted pillow
- 208. Baby pillow
- 209. Needlecraft





www.SouthernStates.com

matthew.walden@sscoop.com

210. Miscellaneous pillow

Stitchery

- 211. Swedish Weaving
- 212. Hardanger
- 213. Miscellaneous cross-stitched article
- 214. Miscellaneous stitchery

Needlework Pictures (framed)

- 215. Up to and including 14-count cross-stitchery
- 216. 16- to 32- count framed cross stitchery
- 217. Sampler stitchery
- 218. Miscellaneous stitchery framed

Christmas

- 219. Crocheted Christmas item
- 220. Cross-stitched Christmas decoration
- 221. Christmas door decoration
- 222. Christmas table decoration
- 223. Christmas wreath
- 224. Cross-stitched Christmas ornament
- 225. Ceramic Christmas ornament
- 226. Plastic canvas ornament
- 227. Christmas stockings, any kind
- 228. Christmas quilted wall hanging
- 229. Christmas wall decoration
- 230. Ceramic item
- 231. Miscellaneous handmade Christmas item
- 232. Miscellaneous Christmas ornament

Hobbies (Adult)

- 233. Best collective hobby, (3 items)
- 234. Best handmade creative hobby
- 235. Scrapbook

- 236. Scrapbook pages (3-5 attached)
- 237. Handmade Book
- 238 Handmade Card
- 239. Leathercraft
- 240. Miscellaneous woodcraft

WRITER'S CORNER

(no item should be larger than $8 \frac{1}{2} \times 11$ (regular size paper)

- framed items will not be accepted)
- 241. Original poems, adult
- 242. Original poems (young adult (Ages 13-21)
- 243. Original poems, children (Ages 12 and under)
- 244. Original short story, adult
- 245. Original short story, young adult (Ages 13-21)
- 246. Original short story, children (Ages 12 and under)
- 247. Memoir adults
- 248. Letter to Santa, children (Ages 12 and under)

MEN'S CORNER

- 249. Large (over 24") wood item
- 250. Small (24" and under) wood item
- 251. Miscellaneous woodcraft item
- 252. Home furnishings (not wooden)
- 253. Walking sticks
- 254. Cornhole board
- 255. Wood carving
- 256. Wall hanging
- 257. Tabletop item
- 258. Leather
- 259. Miscellaneous item

TEEN'S CORNER (Ages 13-17)

260. Fabric garment



Amazing Inflatables 270-668-2254 Outdoor/Indoor • Wet/Dry Slides & Bouncers • Fully Insured *Delivery & Setup Included!* Brandenburg Ky www.amazinginflatables.net

- 261. Handmade jewelry
- 262. Best creative hobby
- 263. Models
- 264. Scrapbook
- 265. Scrapbook pages (3-5 attached)
- 266. Legos creation (kit)
- 267. Legos creations (no kit)
- 268. Woodcraft item
- 269. Miscellaneous handicraft

CHILDREN'S CORNER (12 and under)

- 270. Fabric item
- 271. Fabric garment
- 272. Wood item
- 273. Embellished clothing
- 274. Handmade jewelry (Ages 5 and under)

- 275. Handmade jewelry (Ages 6-12)
- 276. Ceramic item
- 277. Best creative hobby
- 278. Model
- 279. Children's crafts (Ages 5 and under)
- 280. Children's crafts (Ages 6 -12)
- 281. Scrapbook pages (3-5 attached)
- 282. Best collective hobby (3 items)
- 283. Legos creation (kit Ages 5 and under)
- 284. Legos creation (no kit Ages 5 and under)
- 285. Legos creation, (kit Ages 6-12)
- 286. Legos creation (no kit Ages 6-12)
- 287. Recycled Handicrafts (Ages 7 and under)
- 288. Recycled Handicrafts (Ages 8 to 12)
- 289. Miscellaneous item





Department I Fine Arts

In the Home and Garden Building

SUPERINTENDENT: Marilyn Craycroft, 270-422-3772 **HOME & GARDEN EXHIBIT HALL COORDINATOR:**

Jennifer Bridge, Extension Agent for Family and Consumer Sciences Education – Meade County, 270-422-4958

- 1. All entries must be original and done by exhibitor. Works must have been completed in last two years.
- 2. In the ADULT categories, all oils must be framed, all other pictures in that category must be matted, mounted or framed. If entry is non-framed, use only one mat.
- 3. All pictures in the ADULT category must be ready for hanging with wire, string or built-in-hanger. If the frame has two hangers, use wire or string to connect.
- 4. No artist may have more than ONE entry in each individual category. Artists who have derived \$500 or more income in the past year from the sale of any artwork may enter only in the professional category.
- 5. JUNIOR ARTISTS (ages 8-12) and BUDDING ARTISTS (ages 7 and under) may frame only oil paintings. All other artwork will be mounted, matted, *NOT FRAMED nor painted on FRAMED CANVAS*. Use only one mat.
- 6. Due to limited space available for showing, all artwork, except oils, are limited to no larger than 24" x 24" finished work, including frame.
- 7. Once an article has received a blue ribbon, that article cannot be entered again.
- 8. The department has the right to refuse any article in any category that does not meet the above criteria.
- 9. Entries will be accepted 7:30 a.m. to 12:30 p.m., Monday, July 22. Doors will be closed at 12:30 p.m. No exceptions. Judging will be on Monday afternoon.
- 10. Exhibitors MUST remove articles from this department on Sunday, July 28, from 2 p.m. to 3:30 p.m.
- 11. ANY ARTICLE REMOVED BEFORE THIS TIME WILL NOT RECEIVE A PREMIUM, EVEN IF IT PLACED IN THE TOP THREE OF ITS CATEGORY!
- 12. Judging will be done by qualified judges, whose decisions will be final.

The management will not be responsible for any article exhibited, but due care will be given to the handling of the articles and guards will be furnished to give reasonable protection to exhibits at all times.

Four Grand Champions will be selected, one from the adult division, one from the young adult division and one from the junior/budding artists, one from photography or computer generated. Each will receive a rosette plus their ribbon and premium money. Categories 1-71, First, \$5; Second \$3, Third, \$2. Categories 72-83, First, \$3, Second \$2, Third, \$1. Categories I-XIII, First, \$5; Second, \$3; Third, \$2.







Is your weight causing extra joint stress and pain? KORT Physical Therapy offers a Personalized Orthopedic Weight Reduction (POWR) program. We will help you lose weight and live a healthier lifestyle while also improving your pain and mobility.



Aquatic Therapy has long been recognized as one of the safest, most effective forms of rehabilitation. The natural buoyancy of water provides a safe environment that protects against falls, relieves stress on joints, and makes movement easier.

CALL US TODAY TO SCHEDULE YOUR
COMPLIMENTARY CONSULTATION
AND BEGIN YOUR JOURNEY TO
A HEALTHIER LIFESTYLE.
NO REFERRAL NEEDED!

KORT Brandenburg • 815 Hillcrest Dr., Suite C Brandenburg, KY • 270-422-3366 • www.KORT.com

ADULT ARTISTS

- 1. Oil Painting
- 2. Acrylic painting
- 3. Watercolor painting
- 4. Miscellaneous painting
- 5. Portrait, any medium
- 6. Drawing pastels, charcoal
- 7. Drawing pen, ink, marker
- 8. Drawing pencil, colored pencil
- 9. Sculpture /Pottery
- 10. 3-D object
- 11. Hand painted china
- 12. Stained glass
- 13. Miniature painting (10" x 10" or less)
- 14. Photography of human B&W
- 15. Photography of human Color
- 16. Photography of other B&W
- 17. Photography of other Color
- 18. Photography of animals B&W
- 19. Photography of animals Color
- 20. Multiple pictures in one frame (24"x24" limit)
- 21. Computer generated or assisted design
- 22. Calligraphy (art of fine writing)

YOUNG ADULT ARTISTS (ages 13-15)

- 23. Oil painting
- 24. Acrylic painting
- 25. Watercolor painting
- 26. Miscellaneous painting
- 27. Drawing pastels, charcoal
- 28. Drawing pen, ink, marker

- 29. Drawing pencil, colored pencil
- 30. Sculpture/Pottery
- 31. 3-D object
- 32. Mixed media
- 33. Photography of human B&W
- 34. Photography of human Color
- 35. Photography of other B&W
- 36. Photography of other Color
- 37. Photography of animals B&W
- 38. Photography of animals Color
- 39. Computer generated or assisted design
- 40. Sand art
- 41. Mechanical drawing (drafting)
- 42. Calligraphy (art of fine writing)
- 43. Collage
- 44. Print Making
- 45. Tempera Paint

YOUNG ADULT ARTISTS (ages 16-18)

- 46. Oil painting
- 47. Acrylic painting
- 48. Watercolor painting
- 49. Miscellaneous painting
- 50. Drawing pastels, charcoal
- 51. Drawing pen, ink, marker
- 52. Drawing pencil, colored pencil
- 53. Sculpture/Pottery
- 54. 3-D object
- 55. Mixed media
- 56. Photography of human B&W
- 57. Photography of human Color



Come join us at The Meade County Fairgrounds.



HARDINSBURG, KY

1063 SOUTH HWY 261 HARDINSBURG, KY 40143 270-547-6221

To find an office near you call 800-444-FARM or go to e-farmcredit.com



Tue.-Fri., 10 a.m.-6 p.m.; Sat., 10 a.m.-2 p.m.

Locally owned and operated by Linda Shelman, Lynn Shelman,

Dana Flaherty, Leslie Ory and Alicia Tinelli


- 58. Photography of other B&W
- 59. Photography of other Color
- 60. Photography of animals B&W
- 61. Photography of animals Color
- 62. Computer generated or assisted design
- 63. Sand art
- 64. Mechanical drawing (drafting)
- 65. Calligraphy (art of fine writing)
- 66. Miscellaneous (does not fit any other category)
- 67. Collage
- 68. Print Making

JUNIOR ARTISTS (age 8-12) (no framed pictures)

- 69. Oil painting
- 70. Acrylic painting
- 71. Watercolor painting
- 72. Drawing crayon
- 73. Drawing pen, ink, marker
- 74. Drawing pencil, colored pencil
- 75. Mixed media
- 76. Sculpture/Pottery
- 77. 3-D object
- 78. Collage
- 79. Photography of human B&W
- 80. Photography of human Color
- 81. Photography of other B&W
- 82. Photography of other Color
- 83. Photography of animals B&W
- 84. Photography of animals Color
- 85. Computer generated or assisted design
- 86. Sand art
- 87. Tempera Paint
- 88. Print Making

BUDDING ARTISTS (ages 7 & under) (no framed pictures)


- 89. Watercolor painting
- 90. Tempera paint



- 91. Drawing crayon
- 92. Drawing pen, ink, marker
- 93. Drawing pencil, colored pencil
- 94. Mixed agenda
- 95. Collage
- 96. Sculpture/Pottery
- 97. 3-D object
- 98. Color book art
- 99. Photography of human B&W
- 100. Photography of human Color
- 101. Photography of other B&W
- 102. Photography of other Color
- 103. Photography of animals B&W
- 104. Photography of animals Color
- 105. Computer generated or assisted design
- 106. Miscellaneous

PROFESSIONAL ARTISTS

- I. Oil painting
- II. Acrylic painting
- III. Watercolor painting
- IV. Mixed medium
- V. Portrait any medium
- VI. Charcoal/pastel drawing
- VII. Photography B&W
- VIII. Photography Color
- IX. Miscellaneous entry
- X. Pencil drawing
- XI. Pen/ink drawing
- XII. Sculpture/Pottery
- XIII. 3-D object



Proud supporter of The Meade Lounty Fair

WesBanco is proud to be ranked as a Top Ten Best Bank in America by Forbes Magazine!

Forbes 2019

WORLD'S BEST BANKS

Powered by STATISTA

BRANDENBURG

Regina Foushee 416 E. Broadway Brandenburg, KY 40108 270.422.2172

wesbanco.com | 800.905.9043

FLAHERTY

Janice Kessinger 4055 Flaherty Road Vine Grove, KY 40175 270.828.8181

WesBanco Bank, Inc. is a Member FDIC

WesBanco

Department K FFA

In the 4-H Building

SUPERINTENDENT: Noel Pack **CHAIRPERSON:** Cecilia Banks

COMMITTEE: Kaley Mills and Jaycie Barger

GENERAL RULES FOR EXHIBITS

- A. FFA members who are in good standing and who are doing approved experience program work under supervision of the teacher of agriculture are eligible to exhibit.
- B. Exhibitors in this department will be required to submit to the superintendent of the department the record book on the project completed to date.
- C. Exhibitors in the FFA Department are required to abide by the General Rules and Regulations of the fair.
- D. Only members of the FFA in Meade County are eligible to enter in this department.
- E. All exhibits must be a part of the member's program.
- F. Exhibits must be entered by 12 p.m., July 22, and picked up between 2 3:30 p.m., July 28.

FFA CROPS

TOBACCO:

- 1. Stick, five (5) plants
- 2. Potted plant

CORN:

- 3. Single ear
- 4. Ten ears
- 5. One quart, shelled

HAY (10 lbs.)

- 6. Alfalfa
- 7. Mixed
- 8. Red clover

SMALL GRAIN:

- 9. Wheat
- 10. Soybeans

VEGETABLES: (Plate of 5)

- 11. Cucumbers
- 12. Bell peppers
- 13. Banana Peppers
- 14. Squash
- 15. Zucchini
- 16. Green Beans
- 17 Tomatoes
- 18. Sweet Corn
- 19 Salsa
- 20. Potatoes

FLOWERING HANGING BASKETS AG MECHANICS AGRISCIENCE FAIR PROJECTS





3190 Payneville Road Brandenburg, KY 40108 270-496-4504

HVAC License # M01660 • Flectric License # CF4780

Wiring · Heating & Cooling New Work & Repairs

We service all types of furnaces and air conditioners.

We sell and install Hardy wood furnaces.

We are your local Lennox dealer.



FOR RENT 270-496-4504

Houses • Apartments
Mobile Homes
and Lots

Department L

In the 4-H Building

SUPERINTENDENT: David Hobbs, 270-422-4958

ADVISORY COMMITTEE: Kevin Mills, Patrick Hobbs, Patrick McCoy, Ruth Ann Nash, Mary Gavin, Olivia Martin, Scott

Martin, Laura Gayle Stith

Premiums: Blue-\$4.50, Red-\$2.50, White \$1.50

RULES

- 1. All exhibits (except livestock) to be entered Thursday, July 18, beginning at 5:00 pm to 7:00 pm and Friday, July 19 beginning at 9:00 am to 11:00 am
- 2. Exhibits must be picked up from 1:00 p.m. to 2:00 p.m. Sunday, July 28. All exhibits that are not picked up will be returned to the Extension Office and held for one week.
- 3. Entries will only be accepted for the 4-H classes listed below. NO NEW classes will be created on entry day. Entries that do not fit the listed 4-H classes, MAY BE eligible for entry in the Home and Garden Exhibit Hall.
- 4. All entries must be made by the 4-H member exhibiting, made in the current project year (September 1, 2018 July 19, 2019) and according to category/project requirements.
- 5. Judging will be done on the Danish System. Premiums will not exceed the amounts shown above. (This is not a minimum guarantee, but a maximum).
- 6. All livestock must meet general rules approved by the state.

DIVISION I – 4-H SEWING

Unique Rules or Instructions:


- will be accepted for judging.
- show wear.
- entry unless it was constructed as a part of the project.
- **d.** Specific number of items: In classes where there is to be a specified number of articles exhibited and the entry contains more, the

judges will be instructed to have the agent who submits the article(s) make the decision on which item(s) are to be judged. In those cases a. Items must be "handmade"; no ready-to-wear/factory made items where the situation was not discovered before entry was made, the article(s) to be judged will be left to the discretion of the judges.

b. Items must be CLEAN, however it is permissible for garment to e. Complete outfit: The definition of a "complete outfit" is an item or items that cover the top and bottom of the body. To be considered a c. Send NO additional accessories or undergarment with any sewing top, a jacket or robe, it must include a front closure. Open front tops that require an under shirt do not count as a complete outfit unless the under shirt is also constructed by the member.

Additional Documentation Required:





- **a.** 4-H Sewing Project Card: **no longer** required.
- **b.** Documentation is required only in Junior Unit VI non-clothing option, Up Cycle Jr & Sr. and Smart Clothing Jr & Sr projects. Documentation may be handwritten or printed by computer on 8.5" X 11" paper. Insert documentation into an inexpensive folder or plastic sheet protector. Attach it to the item using a safety pin or binder clip. **Awards:**
- a. Each entry that meets class requirement will receive a ribbon.
- b. A champion will be named in each class.
- c. An overall grand champion and reserve champion will be selected. **Junior Division for 4-H'ers Ages 9-13**

Junior members may complete the projects in any order and may repeat a level more than one year. The curriculum includes instructions for making "practice" items; the practice items do not fit in classes in the Clothing Division.

Unit I – Let's Learn to Sew: Beginner skills; See Publication: http://www.ca.uky.edu/agc/pubs/4jd/4jd01pb/4jd01pb.pdf , pages 3-20 and 55-56.

L-1 Unit I Clothing Option: Shorts, pants, or skirt with casing waist-line (elastic and/or drawstring). Garment must be made from woven fabric and include the following: straight machine stitching, appropriate visible seam finish, and machine stitched hem.

L-2 Unit I Non Clothing Option: Drawstring backpack OR tote bag with fabric handles OR a laundry bag. Item must be made from woven fabric and include the following: straight machine stitching, appropriate visible seam finish, and a casing or machine stitched hem.

Unit II – Let's Get to the Bottom: Beginner skills; See Publication: $http://www.ca.uky.edu/agc/pubs/4jd/4jd01pb/4jd01pb.pdf\ , pages\ 21-38\ and\ 55-56.$

L-3 Unit II Clothing Option: Skirt, shorts or pants. Exhibit must be made from woven fabric and include the following: enclosed seams, appropriate seam finish, interfacing, zipper, and a facing or waistband.

L-4 Unit II Non Clothing Option: Zippered tote bag, purse, garment bag, or gym bag. Exhibit must be made from woven fabric and include the following: enclosed seams, appropriate seam finish, interfacing, and zipper. (Pre-quilted woven fabric and recycled woven fabric are acceptable fabric choices but use is not required.)

Unit III – Top It Off: Beginner skills; See Publication: http://www.ca.uky.edu/agc/pubs/4jd/4jd01pb/4jd01pb.pdf , pages 39-52 and 55-56.

L-5 Unit III Clothing Option: Shirt, simple jacket, one piece dress with no waistline, cape with a hood or collar, bathrobe, or vest with lining or facing. Garment must be made from woven fabric and include the following: buttons and buttonholes. A simple lining, trim, collar, and sleeves may be included but are not required.

L-6 Unit III Non Clothing Option: Backpack with lining, applied trim, and button/buttonhole closure.

Unit IV – Stretch Your Knit Skills: Beginner skills; See Publication: http://www.ca.uky.edu/agc/pubs/4jd/4jd01pb/4jd01pb.pdf, pages 45-48 and 55-56.

L-7 Unit IV Stretch Your Knit Skills: 1 or 2 piece complete outfit made from knit fabric; such as a dress, top and bottom, pajamas, or nightshirt. All garment pieces must be made from knit fabric with a limited amount of one-way stretch; rib knit may be included for neckband and arm/leg band trim only.

Unit V – Moving on Up: Intermediate skills; See publication: http://4-h.ca.uky.edu/sites/4-h.ca.uky.edu/files/junior_unit_v_moving on up.pdf





L-8 Unit V Moving on Up: one-piece complete outfit made from woven fabric; such as a dress, coveralls, or jumpsuit. Item must include at least a zipper and/or buttons and buttonholes. A waistline simple lining, trim, collar, and sleeves may be included but are not required.

Unit VI – Put it All Together; See Publication: http://www.ca.uky. edu/agc/pubs/4jd/4jd01pb/4jd01pb.pdf, pages 49-56

L-9 Unit VI Put It All Together Clothing Option: 2 or 3 piece complete coordinating outfit; such as warm up suit; dress with jacket or coat, swimwear with cover-up, jacket or shirt with slacks/ skirt. At least one piece must include sleeves and a collar/hood. No simple casings. Fabric choice may be woven, knit or a combination of the

L-10 Unit VI Put It All Together Non Clothing Option: Original design tote bag or bicycle carrier and documentation folder – made using Wild Ginger Software, Inc. Wild Things! Software program download free at: https://www.wildginger.com/products/wildthings. htm. Select the "Tote Bag" or "Bicycle Carrier" option and design a bag that includes at least 2 pockets. Be creative with your design. Required elements: at least 2 pockets; minimum size of 12 inches in height and 12 inches in width. Item must have at least one functional zipper; and creative stitchery or applied trim to personalize your bag. If bag is not lined, the seam allowances must be finished with a bound seam finish. Optional elements: lining, other type closure as design dictates [button(s), hook and loop tape, or snap(s)]. In the documentation include: your name, your county, the name of the unit, class entered, number of years you have been sewing, cost, and the printed design sheets (one for each pocket selected) from the program, and answers to the following questions:

the default settings in the program?

- 2. Did you have any trouble using the software or printing your pattern? Explain
- 3. Did you download the Wild Things! Program to your home computer or use the program at your county extension office?
- 4. Did you make any changes to your pattern after it was printed? If so, tell what you changed.

Unit: Up Cycle It!—for youth ages 9-13 with advanced sewing skills; See publication: https://4-h.ca.uky.edu/sites/4-h.ca.uky.edu/ files/upcycle project ir and sr.pdf

L-11 Up Cycle It! Junior-item sewn from recycled/repurposed garments and documentation folder: Sew a garment or fashion accessory from previously worn garments. Recycled fabric is to be the major component of the item. Recycled garments may be cast-offs from the member's family/friends or purchased at a yard sale or similar low cost source. *Documentation is required*. In documentation include the following: your name, your county, the name of the unit, class entered, number of years you have been sewing; a "before" photo of all recycled items used; source of the recycled garment; how the design was created; and any design drawings that were used in the creation. Place documentation in a folder or plastic sheet protector. "Deconstructed" t-shirts which do not include sewing skills do not fit this class. Items for the home do NOT fit this class. Items which do not include sewing as a major means of reconstruction are not eligible for this class.

Unit: Style Engineers-for guys and girls ages 9-13

L-11A Smart Clothing and documentation: one soft circuit item created using conductive thread and hand sewing and/or machine sewing skills, LEDs, and battery pack. May include items such as an LED bracelet, an illuminating fashion applique, an illuminating fashion





accessory, or an illuminating garment constructed by the member. **Documentation**: Attach diagram of the circuitry in your item. Website: http://styleengineers.org/module/smart-clothing/

Senior Division for 4-Hers, age 14-18. Senior members may complete the projects in any order and may repeat a level more than one year.

Unit: Let's be Casual- for ages 14-18. (See publication: http://4-h.ca.uky.edu/sites/4-h.ca.uky.edu/files/senior_unit_1_a_lets_be_casual.pdf)

L-12 Let's Be Casual - Clothing Option: 1 or 2 piece complete outfit made from knit or woven fabric such as a dress, top and bottom, simple pajamas, or robe.

L-13 Let's be Casual - Non Clothing Option: 2 coordinating fashion accessories from the following: wallet, garment bag, purse, backpack or duffel bag. At least one piece must have a zipper.

Unit: Dress it Up- for ages 14-18. (See publication: https://4-h.ca.uky.edu/files/senior_unit_1_b_dress_it_up_0. ndf)

L-14 Dress It Up - 1 or 2 piece complete "dressy" outfit, such as a dress, suit, pantsuit, sport coat and slacks. Fabric choice may be woven, knit or a combination of the two.

Unit: Match it Up - for ages 14-18. See publication: https://4-h.ca.uky.edu/sites/4-h.ca.uky.edu/files/senior_unit 1_c_mathc_it_up.pdf)

L-15 Match It Up--Clothing Option: Choose at least one item from each group to make a complete 3 or 4 piece coordinated outfit:

- Shorts, pants, or skirt
- Top, blouse, shirt
- Vest, jacket, sweater

At least one piece is required to have regulation set in sleeves. Fabric

choice may be woven, knit or a combination of the two. An accessory item may be included as the fourth piece.

L-16 Match It Up-Non Clothing Option: 3 or 4 piece coordinating luggage/travel accessories set. Each piece must have an applied border/trim, pocket and one 14 inch or longer zipper.

Unit: Creative Expressions- for ages 14-18. (See publication: https://4-h.ca.uky.edu/sites/4-h.ca.uky.edu/files/senior_unit_1_d_creative expressions.pdf)

L-17 Creative Expression-Clothing Option: Construct a complete outfit for one of the following activities:

- Halloween, theater, or historic costume
- Uniform for medical profession, cheerleader, dancer, etc.
- Riding apparel

L-18 Creative Expression-Non Clothing Option: Select one of the following and construct a:

- Fabric doll or animal with a wardrobe of two outfits
- Machine appliquéd specialty flag or decorative banner (minimum size 24 inches x 24 inches)

Unit: Leisure Time- for ages 14-18 with advanced skills. (See publication: https://4-h.ca.uky.edu/sites/4-h.ca.uky.edu/files/senior_unit_2 a leisure time 1.pdf)

L-19 Leisure Time--Clothing Option: 2 or 3 piece complete outfit. Choose from the following:

- Athletic wear such as leotard, cycling wear, warm-up suit, bathing suit and cover-up, tennis wear
- Pajamas and robe (must use specialty fabric such as terry cloth, flannel, fleece, nylon tricot)
- Raincoat and hat or rain suit

Unit: Formal Affair- for youth ages 14-18 with advanced skills. (See publication: https://4-h.ca.uky.edu/sites/4-h.ca.uky.edu/files/







Bridging the gap from hospital to HOME!

- We admit patients 24/7.
- We offer Physical, Occupational, and Speech Therapy
 - We are a 57 skilled bed center.
- We accept Medicare, Medicaid, Private Pay, and most Private Insurance.

Brandenburg Nursing & Rehabilitation Center

A Nursing and Rehabilitation Center 814 Old Ekron Road, Brandenburg, Ky 270-422-2148

senior_unit_2 b formal affair 2.pdf

L-20 Formal Affair-1 or 2 piece complete outfit, such as a prom dress, bridesmaid dress, or tuxedo. Fabric choice may be woven, knit or a combination of the two.

Unit: Tailor Made- for youth ages 14-18 with advanced skills. (See publication: https://4-h.ca.uky.edu/sites/4-h.ca.uky.edu/files/senior-unit-2-c-tailormade.pdf)

L-21 Tailor Made of Wool-Suit, jacket, or coat, made from 100% wool or at least 60% wool blend fabric. Traditional or speed tailoring techniques must be used to create structure in the areas of the neck, shoulder, and hemlines. **Do not include non-wool/wool blend coordinates.**

Unit: Up Cycle It!-for youth ages 14-18 with advanced sewing skills; See publication: https://4-h.ca.uky.edu/sites/4-h.ca.uky.edu/files/upcycle project jr and sr.pdf

L-22 Up Cycle It! Senior-item sewn from recycled/repurposed garments and documentation folder: Sew a garment or fashion accessory from previously worn garments. Recycled fabric is to be the major component of the item. Recycled garments may be cast-offs from the member's family/friends or purchased at a yard sale or similar low cost source. *Additional documentation is required*. In documentation include the following: your name, your county, the name of the unit, class entered, number of years you have been sewing; a "before" photo of all recycled items used; source of the recycled garment; how the design was created; and any design drawings that were used in the creation. Place documentation in a folder or plastic sheet protector. "Deconstructed" t-shirts which do not include sewing skills do not fit this class. Items for the home do NOT fit this class. Items which do not include sewing as a major means of reconstruction are not eligible for this class.

Unit: Style Engineers-for guys and girls ages 14-18

L-22A Smart Clothing and documentation: one soft circuit item using conductive thread and hand sewing and/or machine sewing skills, LEDs and battery pack. May include items such as an LED bracelet, an illuminating fashion applique, an illuminating fashion accessory, or an illuminating garment constructed by the member. Documentation: Attach a diagram of the circuitry in your item. Website: http://styleengineers.org/module/smart-clothing/

DIVISION 2 – 4-H NEEDLEWORK DEPARTMENT

- 1. Classes are not restricted to specific ages.
- 2. Number of Entries Permitted:
- a. ONE entry per class.
- b. Member may enter ONE class per category (categories are crochet, knitting, tatting, embroidery, and quilting) in the Needlework Division.

3. General Rules:

- a. Item must meet the requirements for the class; otherwise, the entry may be disqualified.
- b. Items entered must have been completed by the exhibitor within the current program year.

4. Unique Rules or Instructions:

- a. Items must be "handmade" by the 4-H member.
- b. Item(s) must be clean to be accepted for judging. Previous wearing/using is acceptable (and strongly encouraged!), but item must be clean.

5. Additional Documentation Required:

a. If the pattern/instructions are not from the Kentucky 4-H Needlework Notebook, a copy of the pattern must be submitted with the exhibit. Label the pattern with entrant's name and attach to exhibit. Attach to item with a safety pin or binder clip.

CROCHET



L-23 Small Crochet Item(s) made of medium (4) weight yarn: Must include rows of single, half double and/or double crochet stitches, Such as: scarf, purse, belt, hat, pillow, two wash cloths (made from cotton yarn), or pair of slippers.

L-24 Large Crochet Item(s) made of medium (4) weight yarn: Must include rows of single, half double and/or double crochet stitches. Such as: afghan, shawl, or vest.

L-25 Crochet Item made entirely with novelty yarn: Do not use standard medium (4) weight yarn. Must include rows of single, half double, and/or double crochet stitches: Such as: scarf, purse, belt, hat, pillow, pair of slippers, afghan, shawl, or vest. Scarf must be at least 24" long. Novelty yarn is any yarn other than medium (4) worsted weight yarn

L-25A Crochet Item made using the Granny Square technique: May use any weight yarn; single or multiple colors of yarn. Such as: purse, shawl, afghan, or hat.

L-26 Crochet Item(s) made using intermediate skills/pattern crochet stitches: Such as: toy, hat, belt, scarf, pair of mittens, pillow, sweater, vest, shawl or baby blanket, doily (made from bedspread (0) weight thread) or set of 5 different ornaments (made from bedspread (0) weight thread using intermediate skills/stitches). Include one or more pattern stitches—shell, arch, diamond, bobble, snapdragon, popcorn, cross, puff, cluster, or seed/granite. Can include one or more colors in alternating rows (stripes). Scarf must be at least 24" long.

L-26A Crochet Item using intermediate skills for shaping and fitting multiple pieces together: Items must include increase and decrease. Such as stuffed toys or pair of slippers.

L-27 Item or pair of items using advanced crochet skills: include one or more of the following advanced skills: afghan stitch, beadwork, camel crochet, filet crochet, Irish crochet, Cro-knit/hook, Cro-tat,

We are glad you are here?

Enjoy the Fair, and come back and see us...Any fime?

270-422-3626 • www.visitmeadecounty.org

MEADE

Weade County TOURISM

"like" us on facebook

hairpin lace, or broomstick lace; combining pattern stitches with crocheted buttons and/or buttonholes; creating plaids, geometric designs or checks; making novelty crochet articles; or creating your own design. Original designs must include a copy of directions, notes and diagrams used to create the items(s). Suggested items include: multi-colored hat, purse, collar (made with bedspread-weight cotton thread), sweater, jacket, afghan or coat.

HAND EMBROIDERY Category

All embroidery projects are to be a "finished" item (for example: the stitchery is framed or made into an item such as a pillow, wall hanging, pot holder, eyeglass holder, etc.) The stitchery can be created on a purchased item, such as a pillowcase, clothing, tote bag, purse, bib, or dishtowel. Items may be made from purchased kits that meet the individual project guidelines.

The sizes mentioned in the classes below (such as 5" X7") relate to the amount of stitching, not the size of the fabric, frame, or finished item.

One type of embroidery stitch:

L-28 Redwork: Embroidery item made with a single color of floss such as "Redwork," using red floss. Must use the stem stitch and have an embroidered area equivalent to 5 x 7 inches or larger.

L-28A Stamped Cross Stitch: Cross stitched design stamped (printed/drawn) on plain woven fabric and have an embroidered area equivalent to 5 x 7 inches or 2" x 16" border or larger.

Item using multiple types of embroidery stitches from the following:

L-29 Candlewicking: Candlewicking design stamped on plain woven fabric. Must include stem/outline, satin and colonial knot stitches and have an embroidered area equivalent to 5 x 7 inches or larger.

L-29A Stamped Embroidery: Embroidery design printed/drawn on plain woven fabric or felt. Must include three or more of the fol-



198 Lawrence St. Brandenburg, Ky. www.bjsfunerals.com email:bjsfhome@bbtel.com lowing different stitches (stem/outline, lazy daisy, running, straight, French knot, satin, blanket, chain, or back stitch). May use more than one color of floss. Must have an embroidered area equivalent to 5 x 7 inches or larger.

L-29B Free Embroidery: Embroidery design used to embellish a base fabric without the design being drawn on the fabric. Must include three or more of the following different stitches (stem/outline, lazy daisy, running, straight, French knot, satin, blanket, chain, or back stitch). May use more than one color of floss. Must have an embroidered area equivalent to 5 x 7 inches or larger. Embroidery may embellish design lines on the item.

Item of charted embroidery using large cross or snowflake stitches:

L-30 Cross Stitch on Gingham: Cross stitch on ¹/₄-inch gingham and have an embroidered area equivalent to 5 x 7 inches or larger.

L-30A Counted Cross Stitch on 11 Count Aida Cloth: Must have an embroidered area equivalent to 5 x 7 inches or larger.

L-30B Chicken Scratch on gingham: Chicken Scratch (also known as Snowflake embroidery) on $\frac{1}{4}$ inch or smaller checked gingham fabric. Must have an embroidered area equivalent to 5 x 7 inches or larger.

Crewel Embroidery:

L-31 Item of crewel embroidery: Crewel embroidery design on linen or cotton twill fabric using crewel or Persian yarn. Must have an embroidered area equivalent to 5 x 7 inches or larger.

Charted Embroidery Using Specialty Cloth:

L-32 Counted cross stitch on 14 Count Aida Cloth: Must have an embroidered area equivalent to 5 x 7 inches or larger.

L-32A Counted Cross Stitch using Waste Canvas: Must have an

embroidered area equivalent to 5 x 7 inches or larger.

L-32B Huck embroidery: Huck embroidery on huck towel/toweling creating a minimum 2 inch wide border design.

L-32C Swedish Weaving: Swedish weaving on monk's cloth creating a minimum of 6-inch wide border design.

Embroidery Using Advanced Skills:

L-33 Ribbon Embroidery Using Silk Ribbon for 5 or More Embroidery Stitches: Design may also include use of embroidery floss in addition to the silk ribbon.

L-33A Crazy Quilt Patchwork: Constructed of irregularly shaped fabric pieces embellished with a combination of ribbon work, specialty thread, embroidery stitches, and/or beadwork creating a finished crazy quilt design.

L-33B Counted Cross Stitch on 18 or 22 Count Even Weave or Aida Cloth: Must have an embroidered area equivalent to 5 x 7 inches or larger.

L-33C English Smocking: Smocked area must be equivalent to 4 x 6 inches or larger. Design must include at least 5 different smocking/embroidery stitches.

KNITTING

The objective is for youth to learn the skills involved in hand knitting with needles. Therefore items made on a knitting loom or knitting machine are NOT to be entered and will not be judged.

L-34 Small/simple knitted item(s): Items such as a hat, pillow, purse, scarf, belt, doll afghan, or two wash cloths Use medium (4) worsted weight yarn. Solid color or variegated yarn is acceptable. Wash cloths should be made from worsted weight <u>cotton</u> yarn. Items are limited to those that include garter stitch, stockinette stitch, and/ or ribbing stitch. Scarf must be at least 24" long. Items made on a



knitting machine or looms do not fit in this class.

L-35 Knitted Item Created with Novelty/Decorative Yarn(s): Use some yarn other than medium (4) worsted weight yarn. Such as a purse, scarf, hat, leg warmers, etc. Scarf must be at least 24" long. Items made on a knitting machine or looms do not fit in this class.

L-36 Larger/simple knitted item(s): Items such as a pair of mittens; pair of slippers, shawl; or afghan (minimum size equivalent to 36" x 36"). May use yarn other than worsted weight yarn. Two colors and one pattern stitch may be used in addition to garter stitch, stockinette stitch, and/or ribbing stitch. Items made on a knitting machine or loom do not fit in this class.

L-37 Knitted project focused on Shape-Garment of Fashion Accessory: Exhibit one item or a pair of items using pick up stitches, and/or knitting in the round. Item must include increase or decrease. May use yarns other than medium (4) worsted weight yarn. May include simple color changes (stripes or duplicate stitch). Ideas such as: gloves, hat, mittens, socks, leggings, skirt, sweater, or vest. Items made on a knitting machine or looms do not fit in this class.

L-38 Knitted project focused on Shape-Stuffed Tov: Exhibit one item using pick up stitches, and/or knitting in the round. Item must include increase or decrease. May use yarns other than medium (4) worsted weight yarn. May include simple color changes (stripes or duplicate stitch). Items made on a knitting machine or looms do not fit in this class.

L-39 <u>Knitted project focused on Color Design</u>: Exhibit one item or a pair of items using charted designs or design your own. Charted designs may include color changes such as Fair Isle Intarsia, and Mosaic knitting. Original designs must include a copy of directions, notes, and any diagrams used to create the item. Ideas such as: pillow, afghan (minimum size 45-x 60-inches), holiday stocking (minimum

18-inches in length), purse, pair of socks, sweater. Items made on a knitting machine or looms do not fit in this class.

L-39A Knitted project focused on Textural Design: Exhibit one item or pair of items using charted designs or design your own. Charted designs must include multiple pattern stitches such as Aran Isle knitting or lace knitting. Knitting with beads is also acceptable. Original designs must include a copy of directions, notes, and any diagrams used to create the item. Ideas such as: cell phone holder, amulet, pillow, afghan (minimum size 45-x 60-inches), holiday stocking (minimum 18-inches in length), purse, pair of socks, sweater. Items made on a knitting machine or looms do not fit in this class.

LACEWORK - TATTING

L-40 One thread tatting: Tatted item or item embellished with tatted edging or tatted motifs using a tatting needle or shuttle and single thread. Item should include rings with picots and double stitches only. Item to which the tatting is attached may be purchased, made by member or by someone else. Judging is based on tatting and quality of workmanship in attaching it to the item.

L-41 Two thread tatting: Bookmark, jewelry, tatted embellishment on clothing or other item using size 5 needle or shuttle and 2 appropriate sized threads. Item must include chains and rings with picots and double stitches, may use one or two colors of thread. Item to which the tatting is attached may be purchased, made by member or by someone else. Judging is based on tatting and quality of workmanship in attaching it to the item.

L-42 Advanced Tatting: Exhibit one of the following items:

• Item of shuttle tatting using size 20 or 30 tatting thread. Options: Bookmark, jewelry, embellishment on clothing or other item. Item must include chains and rings with picots and double stitches, may use one or two colors of thread.



- Item of needle tatting using size 7 needle and appropriate sized tatting thread. Options: Bookmark, jewelry, embellishment on clothing or other item. Item must include chains and rings with picots and double stitches, may use one or two colors of thread.
- Item using either shuttle or needle tatting with the use of two threads and beads. Options: jewelry, advanced motif as embellishment on clothing or other item.

Item to which the tatting is attached may be purchased, made by member or by someone else. Judging is based on tatting and quality of workmanship in attaching it to the item.

QUILTING

All projects are to be a completed item that includes a pieced top, batting, backing fabric, and a finished outer edge. Quilting on long arm quilting machines or hooped embroidery machines is not an option for the Needlework-Quilting project. Quilting or tacking should be done by hand or with the use of a conventional sewing machine. Refer to 4-H Quilting publications.

L-43 Quilted Mat (12" x 12" finished size)

Exhibit a 2 x 2 "quilt" made with four six-inch squares. At least two of the 6-inch squares must be patchwork designs in which square and/or rectangle pieces are pieced together (do not include triangle pieces). *Piecing technique: stitch by hand or sewing machine*

Quilting technique: machine tack or hand tie, stitch by hand or use a conventional sewing machine (Do NOT use a long arm quilting machine or hooped embroidery machine.)

L-44 Quilted Runner - machine tacked or hand tied (12" x 36" finished size)

Exhibit a 1 x 3 four-block runner "quilt". Each four-block must include at least two 6-inch square patchwork blocks made with square and/or rectangle pieces (do not include triangle pieces).

Piecing technique: stitch by hand or sewing machine Ouilting technique: machine tack or hand tie.

L-45 Quilted Runner - quilted by hand or sewing machine (12" x 36" finished size)

Exhibit a 1 x 3 four-block runner "quilt". Each four-block must include at least two 6-inch square patchwork blocks made with square and/or rectangle pieces (do not include triangle pieces). *Piecing technique*: stitch by hand or sewing machine

Quilting technique: stitch by hand or use a conventional sewing machine (Do NOT use a long arm quilting machine or hooped embroidery machine.)

L-46 Hand Quilted Wall Hanging or Small Quilt (36" x 36")

Exhibit a 4 or 9 block quilt or quilted wall hanging. Each block must measure 12 inches by 12 inches for the 4-block version or 9 inches by 9 inches for the 9-block version. Finished project must include appliqué and/or triangle pieces with sashing and/or borders. Finished quilt not to exceed 36 inches by 36 inches.

Piecing technique: stitch by hand or sewing machine

Quilting technique: stitch by hand using cross hatching, stitching in the ditch, or echo/outline quilting.

Edge finishing technique: Applied binding with mitered corners, hanging sleeve optional.

L-47 Machine Quilted Wall Hanging or Small Quilt (36" x 36")

Exhibit a 4 or 9 block quilt or quilted wall hanging. Each block must measure 12 inches by 12 inches for the 4-block version or 9 inches by 9 inches for the 9-block version. Finished project must include appliqué and/or triangle pieces with sashing and/or borders. Finished quilt not to exceed 36 inches by 36 inches.

Piecing technique: stitched by hand or sewing machine Quilting technique: stitch using a conventional sewing machine using



cross hatching, stitching in the ditch, or echo/outline quilting. (Do NOT use a long arm quilting machine or hooped embroidery machine.) Edge finishing technique: Applied binding with mitered corners, hanging sleeve optional.

L-48 Creative Quilt or Quilted Wall Hanging (at least 24" x 24" up to 48" x 48")

Exhibit a creative quilt, minimum finished size 24 inches by 24 inches, maximum size 48 inches by 48 inches. Quilt top should include advanced piecing techniques joined by hand and/or machine that may include dimensional pieces, appliqué, foundation piecing, English paper piecing, miniature scale, and/or landscape design.

Piecing technique: stitch by hand or sewing machine

Quilting technique: Stitch by hand or conventional sewing machine using stippling or patterned/stenciled motifs. (Do NOT use a long arm quilting machine or hooped embroidery machine.)

Edge finishing technique: Applied binding with mitered corners, hanging sleeve optional.

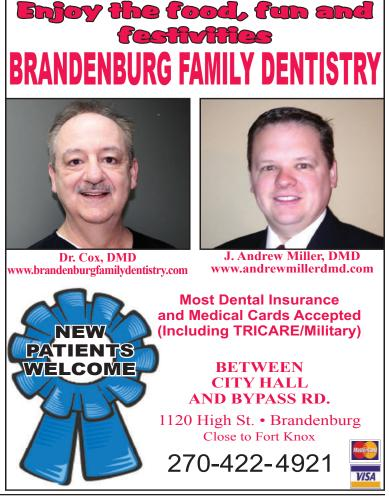
DIVISON 3 – 4-H LEADERSHIP & WORKFORCE PREPARA-TION PROJECT

- 1. Exhibits MUST correspond to:
- a. Any project or activity from the Leadership (4-H Step Up to Leadership and Unlock Your Leadership Potential) and/or Communications
- b. Only pages relevant to project are needed. Additional pages are allowed but will not be considered by the judges.
- c. The 4-H ID card (4LO-11SO) should be securely attached to the lower right corner of the outside cover. Inside, clearly indicate the pages that are to be judged. If the pages to be judged are not clearly marked then the last 2-4 pages of the book will be reviewed.
- d. THIS IS NOT A GENERAL SCRAPBOOKING CATEGORY.

The scrapbook format is a method of recording the Leadership and/ or Communications experiences of youth who participate in these project areas.

- 2. One exhibit per county per class. Exhibits that do not meet the established criteria will not be considered for judging.
- 3. An exhibitor is limited to one entry in each division for a total of
- 4. Exhibit Format: Leadership: scrapbook must be 12" x 12" or 8 ½" x 11" scrapbook or notebook. Resume: must be in sheet protector on 8 ½ "x 11" paper.
- 5. Refer to the class entry to determine the required number of pages.
- 6. Photos should clearly address the theme or activity corresponding to the selected leadership project project. Each photo should be explained with a 2-3 sentence journaling caption. One or two paragraphs of narrative explaining the project or activity should be included on the scrapbook pages. Clearly indicate pages to be judged. Additional pages beyond those required by the project will not be reviewed.
- 7. The Leadership Project should contain the following:
- a. 2 or more photos on each page;
- b. Each photo should be explained with captions (see #9);
- c. 1-2 paragraphs of narrative (see #9) on one of the pages;
- d. No additional pages of narrative are needed
- 8. Photos can be taken by the 4-Her or another person. The pictures should clearly address the Leadership project that is selected. Pictures may be cropped as desired.
- 9. Pages will be scored on: organization of project (easy to follow and relevant to a Leadership Project), neatness, narrative content, caption content, photo content, and overall effectiveness of the project.
- 10. Resume should contain the following:
- a. Completed resume (only the first page of the resume will be judged).





- b. Resume will be judged based on visual appeal, organization, reverse chronological format, grammar/spelling.
- c. Resume should follow guidelines from the Kentucky 4-H Workforce Preparation Curriculum.
- 11. A class champion will be selected for each individual class. A grand champion will be select from BOTH the Leadership and Workforce Preparation entries.
- 12. Entries that do not meet the established criteria may not be judged. **4-H WORKFORCE PREPARATION PROJECT:**
- **L-49** Junior Division: Resume one page resume using Microsoft Word. See the Kentucky 4-H Workforce Preparation Curriculum https://4-h.ca.uky.edu/rg/workforce-prep
- **L-50** Senior Division: Resume one page resume using Microsoft Word. See the Kentucky 4-H Workforce Preparation Curriculum https://4-h.ca.uky.edu/rg/workforce-prep

4-H LEADERSHIP PROJECT:

L-51 Junior Level - 2 pages based on an activity, program or project from the 4-H Leadership

Curriculum. (i.e. club, activity, project, event) All activities must be conducted as part of your 4-H year.

L-52 Senior Level - 4 pages based on an activity, program or project from the 4-H Leadership

Curriculum or program. (i.e. club, activity, project, event). All activities must be conducted as part of your 4-H year.

SECRETARY SCRAPBOOK

L-53 4-H Club Scrapbook – Using pictures and captions tell about your 4-H Clubs year focusing on leadership, communications and community service activities. All activities must be conducted as part of your 4-H year. (No limit on page numbers)

DIVISION 4 - 4-H ARTS

- 1. See General Rules applying to all 4-H exhibitors and general rules applying to 4-H
- exhibits listed previously in this catalog.
- 2. All classes are from Portfolio Pathways (Section A) and Sketchbook Crossroads
- (Section B) 4-H Core Curriculum except for Trends and Heritage Crafts.
- 3. Junior: Any member age 9-13. Senior: Any member age 14-19.
- 4. Seniors must submit an artist statement label card. This card can be found on the state fair agent resource page. Information on writing an artist statement may be found here. http://www.dl.ket.org/humanities/connections/class/more/statement.htm
- 5. Each Exhibitor may enter only two (2)
- classes per sections A & B per year, and one (1) per section C per year. 6. All items must have been made since the last State Fair.
- 7. Tags (4LO-11SO) must be attached to the lower right front corner of paintings, drawings, etc. For other exhibits, neatly secure the ID card where it can be seen by the public with tape, or punch a hole in the corner of the tag and attach with string or rubber band. For items with more than one piece, a description on the back of the ID card is suggested with number of pieces, color, etc. In addition, label each item in an inconspicuous location; include a minimum of name and county (clothing label 4LO-12SO may be utilized).
- 8. Exhibits will be disqualified if:
- a. Pictures or other hanging items do not have an attached hanger (wire hangers must be secure and attached to the frame for paintings and drawings only). No wire hooks taped to back. All hangers must support the weight of item. Pictures should be ready for hanging. May include frame or securely attached hanger (canvas).
- b. Pictures are not mounted on firm mat, not foam core and/or framed

PTA Physical Therapy Associates, Inc.

We treat
Low Back Pain
Knee & Shoulder Pain
Plantarfasciitis
Orthopedics
Pre/Post surgery

We offer
Dry Needling
Kinesio Taping
IASTM
Prehab programs
Custom Orthotics

"Friends Helping Friends" 505 HIGH STREET, BRANDENBURG, KY 270-422- 5004 with attached hanger. No poster board allowed.

- c. Seniors do not have an artist statement.
- d. If subject matter is not "family friendly" in context.
- 9. Small items, which are easily separated or destroyed, may be placed in small plastic bags. For items with more than one piece, a description on the back of the ID card is suggested with number of pieces, color, description, etc. In addition, label each piece in an inconspicuous location include a minimum of name and county (the clothing label can be utilized [4LO-12SO]).
- 10. Reserve and Grand Champion will be selected from class champions in both the junior

and senior categories.

SECTION A: Portfolio Pathways

Painting

L-54 Junior Acrylic Still Life: (pg.12) Using acrylic paint to create a Still Life.

L-55 Senior Acrylic Still Life: (pg.12) same as Junior.

L-56 Junior Water Color: (pg.14) Using watercolors and a variety of techniques to complete a painting on watercolor paper.

L-57 Senior Water Color: (pg. 14) same as Junior.

L-58 Junior Abstract: (pg.18) Using acrylic paints experiment with abstract designs to complete a painting.

L-59 Senior Abstract: (pg. 18) same as Junior

L-60 Junior Sand Painting: (pg.20) On an 8"x10" x1/4" sanded plywood or particle board. Explore painting with colored sand mixed with glue.

L-61 Senior Sand Painting: (pg.20) same as Junior.

L-62 Junior Self Portrait: (pg.22) Using acrylic or watercolor paints. Complete a self- portrait using any drawing or painting technique.

L-63 Senior Self Portrait: (pg. 22) same as Junior.

L-64 Junior Human Action: (pg.24) Using acrylic or watercolor paints, capture human action through the use of vivid colors, lines, and texture when painting.

L-65 Senior Human Action: (pg.24) same as Junior.

L-66 Junior Oil Painting: (pg.26) Using oils on canvas or canvas board. Experiment with different techniques of laying oil to canvas to create a finished painting.

L-67 Senior Oil Painting: (pg.26) same as Junior.

L-68 Junior Oil Landscape: (pg.30) On a 16"x18" stretched and primed canvas, canvas board or sheet of Masonite coated in gesso. Lay out a one –point landscape perspective drawing and use oil paints to show atmosphere and distance.

L-69 Senior Oil Landscape: (pg.30) same as Junior.

Printing

L-70 Junior Intaglio Collagraph Print: (pg.38) On 8 ½" x 11" paper. Create a collagraph block at least 6" wide and create any color print using intaglio printing method.

L-71 Senior Intaglio Collagraph print: same as Junior.

L-72 Junior Blueprint Paper Print: (pg.40) On blueprint paper create a sun print; at least 5 ½ x 8 ½ in. using cyanotype or Light or sun sensitive paper.

L-73 Senior Blueprint Paper Print: same as Junior.

L-74 Junior Etched Plexiglas: (pg. 42) Create an original print using an etched Plexiglas plate. The print should be at least 5 ½"x 81/2" in. Plexiglas etching uses the intaglio method of printing.

L-75 Senior Etched Plexiglas: same as Junior.

L-76 Junior Wax Resist Print: (pg.44) Create intricate designs for printing using a wax resist method.

L-77 Senior Wax Resist Print: same as Junior.

L-78 Junior Tire Stamp Print: (pg.46) Cut pieces of inner tube tire,



glue it onto a wood block, and print using a stamp pad.

L-79 Senior Tire Stamp Print: same as Junior.

L-80 Junior Linoleum Print: (pg.48) Create linoleum print using linoleum block on paper.

L-81 Senior Linoleum Print: same as Junior

L-82 Junior Hand Drawn Negative Photograph: (pg.51) You will draw a negative on frosted acetate, then print onto photographic paper (8"x10" in.) as a positive, using a photographic process.

L-83 Senior Hand Drawn Negative Photograph: same as Junior.

Graphic Design

L-84 Junior 5 Color Design: (pg.62-63) Create (2) two 8"x 10"in. landscapes. 5 color

designs are identical except for (1) one color. Change (1) one color to create a second design. Use paint, paper or computer graphics program. Mount on a matt board.

L-85 Senior 5 Color Design: same as Junior

L-86 Junior Computer Drawing: (pg.70) Explore the use of computer tools and techniques to

doodle, draw and replicate images. Print out each design showing the use of various tools.

L-87 Senior Computer Drawing: same as Junior.

Section B: Sketchbook Crossroads Drawing

L-88 Junior Contour Drawing: (pg.12) Draw objects using the contour drawing method. Do 2-3 drawings of the same object from different

L-89 Senior Contour Drawing: same as Junior

L-90Junior Two Point Perspective: (pg. 16) on sketch paper, draw a two point perspective that has a point at each end of a horizontal segment.

L-91 Senior Two Point Perspective: same as Junior.

L-92 Junior Circular Shape Object: (pg.18) Draw a subject to fit a circular shape.

L-93 Senior Circular Shape Object: same as Junior.

L-94 Junior Color or Black Pencil: (pg.20) Draw with colored or black pencils.

L-95 Senior Color or Black Pencil: same as Junior.

L-96 Junior Pen and Ink: (pg.22) Sketch animals or other objects using pen and ink.

L-97 Senior Pen and Ink: same as Junior

L-98 Junior Calligraphy: (pg. 24) on 8 ½ by 11 paper, rewrite a quote, poem or pledge using Calligraphy. Make sure to include the author on the piece.

L-99 Senior Calligraphy: Same as Junior

L-100 Junior Cartooning: (pg.27) Cartooning is a simple process of making line drawings show sequential motion. Create your own cartoon character showing motion. Must create at least three blocks.

L-101 Senior Cartooning: same as Junior.

L-102 Junior Felted Wool Applique Mat: (pg31) Felt wool to create a design. Applique

design to a felted wool mat. Max size of mat 18" x 24" in. Use 100% wool to felt.

L-103 Senior Felted Wool Applique Mat: same as Junior.

L-104 Junior Cotton Linter Bowl: (pg. 34) Experiment with cotton linter using molds and shaping the linter to form bowls. Enhance the cotton with colored pencils, threads, floss, dried flowers to make a unique creation.

L-105 Senior Cotton Linter Bowl: same as Junior.

L-106 Junior Batik Fabric: (pg.37) Using natural fiber fabric. Create a unique fiber artwork using dyes and the wax resist method.



L-107 Senior Batik Fabric: same as Junior.

L-108 Junior Lap Loom Woven Place Mat: (pg.40) Set up a lap Loom. Using several colors or types of yarn create a woven placemat.

L-109 Senior Lap Loom Woven Place Mat: same as Junior

L-110 Junior Inkle Loom Basket: (pg.44) Weave 4-6 stripes that are identical. Sculpt a basket out of several woven strips by stitching them together in a spiral. Manipulate the strips to form the bottom of the basket.

L-111 Senior Inkle Loom Basket: same as Junior.

Sculpting

L-112 Junior Clay Container: (pg.55) Create a functional container from clay either self-hardening or firing required.

L-113 Senior Clay Container: same as Junior.

L-114 Junior Clay Bust: (pg.57) Sculpt a head with facial features out of clay.

L-115 Senior Clay Bust: same as Junior

L-116 Junior Mask: (pg.61) Create a mask using clay emphasizing unique form and texture to portray feelings.

L-117 Senior Mask: same as Junior.

L-118 Junior Cardboard Sculpture: (pg.65) Create a piece of textured relief sculpture using corrugated cardboard stacked and glued together. Sculpt with an Exacto® knife.

L-119 Senior Cardboard Sculpture: same as Junior.

L-120 Junior Flower Wire Sculpture: (pg.67) Using wire and nylon cloth create a freestanding flower sculpture.

L-121 Senior Flower Wire Sculpture: same as Junior.

L-122 Junior Plaster of Paris Carving: (pg.69) Using a plaster of paris block, carve a form that has a concave and convex surface and allows space to flow around and through it.

L-123 Senior Plaster of Paris Carving: same as Junior.



Art Trends and Heritage Arts

This section will be highlighting the latest trends in art while honoring our heritage. Art trends will be selected every two years. Heritage arts will have specific areas as well as an "Other" category where youth may choose what they exhibit. Documentation for the Heritage Arts Classes is REQUIRED. If required documentation is not attached the item will be disqualified. You may enter two entries per year in this section.

Trends

L-124 Junior Art Trends – Mixed Media Canvas. Mixed media is defined employing more than one medium. Examples include decoupage and paint; pencil and water colors; fabric, paint and paper. Canvas size is open to artist.

L-125 Senior Art Trends - Mixed Media Canvas: Same as above. Heritage Arts

L-126 Junior Heritage Arts Other- See below for definition.

L-127 Senior Heritage Arts Other

L-128 Junior Basket Making – Natural materials, any size, shape or design. Non-natural materials may be woven into design.

L-129 Senior Basket Making – Natural materials, any size, shape or design. Non-natural materials may be woven into design.

L-130 Junior Jewelry – One piece of jewelry created by youth (Jewelry quality only). No kits or pony beads allowed. Glass, clay or wooden beads (painted or carved) permitted only.

L-131 Senior Jewelry – One set (at least two items) of jewelry created by youth (Jewelry quality only). No kits or pony beads allowed. No elastic material used to string beads. Glass, clay or wooden beads (painted or carved) permitted only. Examples: earring(s) and necklace or bracelet and necklace, etc.

L-132 Junior Leather Craft – Item made from leather. May or may



not be tooled. Kits allowed.

L-133 Senior Leather Craft – same as above. No kits allowed.

Heritage Crafts

According to various sources, heritage can refer to practices or characteristics that are passed down through the years, from one generation to the next. Kentucky 4-H believes in celebrating one's heritage through recognition of crafts that may be representative of one's culture examples may be baskets, brooms, etc. To successfully enter Heritage Crafts the 4-H'er must create the Heritage Craft piece after State Fair of the previous year, complete the following description and visibly attach it to the piece.

DIVISION 5 - 4-H FOODS

- 1. General Rules:
- a. See "General Rules Applying to All 4-H Exhibitors in the Kentucky State Fair" at www.kystatefair.org. Click on "Compete," then "Premium Book", then 4-H Exhibits.
- b. Item must meet the requirements for the class; otherwise, the entry may be disqualified.
- c. Items entered must have been completed by the exhibitor within the current program year.
- d. The decision of the judges is final.
- 2. Unique Rules or Instructions:
- a. Recipes: Entries are to be made using recipes specified in the class description. All recipes can be found in the 4-H Fair Recipe Book at http://4-h.ca.uky.edu/content/food-and-nutrition, in the 4-H Cooking 101-401 Series or contact your county Extension agent for 4-H YD. b. Place the baked product on a disposable plate. Place the plate inside a re-closable zip-type bag to maintain freshness and prevent damage. (Exhibit will not be disqualified if the plate is not inside the bag.
- c. Use of plastic film or aluminum foil to wrap product is not allowed.

- d. To prevent damage, wrapped cakes should be transported in a sturdy container such as a cardboard box. *Containers, pie pans, etc. will NOT be returned to the exhibitor.*
- 3. Class Descriptions: 4-H food entries will be divided into the following levels and classes:

All recipes are located in the *4-H Fair Recipe Book* at http://4-h.ca.uky.edu/content/food-and-nutrition and also in the publication identified in the class description.

Muffins

L-134 Three Oatmeal Muffins: Use recipe in 4-H Cooking 101, p. 54. L-135 Three Cheese Muffins: Use recipe in 4-H Cooking 201, p. 49. Biscuits

L-136 Three Rolled Biscuits: Use recipe in *4-H Cooking 201*, p. 50. L-137 Three Scones: raisins may be substituted for dried cranberries. Use the recipe in the *4-H Fair Recipe Book--Food* at http://4-h.ca.uky.edu/content/food-and-nutrition.

Quick Breads

L-138 Three Cornmeal Muffins: Use the recipe in the 4-H Fair Recipe Book--Food at http://4-h.ca.uky.edu/content/food-and-nutrition.

L-139 Three pieces of **Coffee Cake with Topping**: Use recipe in **4-H Cooking 101**, p. 59. Nuts are optional.

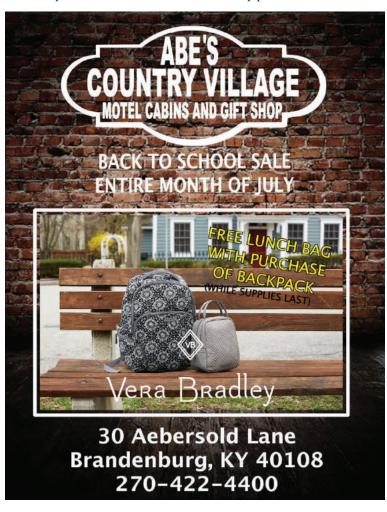
Cookies

L-140 Three **Chewy Granola Bars** (gluten-free): Use recipe in **4-H Cooking 101**, p. 35.

L-141 Three **Brownies**: Use recipe in *4-H Cooking 101*, p. 67. Nuts are optional.

L-142 Three **Snickerdoodle Cookies**: Use the recipe in the **4-H Cooking 201,** p. 88

Cakes





Use recipe in **4-H Cooking 301**, p. 116.

p. 118. Do not use variations.

Pies

disposable pie pan and place all in a zip-type plastic bag. May use edu/publications/publications usda.html may be helpful. spice variation if desired.

Yeast Breads

ing 301, p. 42 & 44.

Use any one topping listed.

Bread Made in a Bread Machine

L-150 One loaf Honey Whole Wheat Bread made in a bread machine: Use the recipe in the

4-H Fair Recipe Book--Food at http://4-h.ca.uky.edu/content/food- and-nutrition. May be a 1-pound,

1 ½-pound, or 2-pound loaf.

Candy

square): Use recipe in 4-H Cooking 401, p.89. Nuts are optional.

DIVISION 6 - 4-H FOOD PRESERVATION

1. General Rules:

- a. Items must meet the requirements for the class; otherwise, the entry are not appropriate for this class. may be disqualified.
- b. Items entered must have been completed by the exhibitor within the current program year.
- c. The decision of the judges is final.

2. Unique Rules or Instructions:

- a. Recipes: Entries are to be made using recipes found in the 4-H Fair Recipe Book—Food Preservation at http://4- h.ca.uky.edu/content/ food-and-nutrition or contact your county Extension agent for 4-H YD.
- b. Canned entries must be prepared from raw produce.
- c. Re-canning of commercially processed foods is not permitted.
- d. Helpful Information for the following classes can be found on the National Center for Home Food Preservation website.
- e. Jars not processed by the correct method will not be judged. Open kettle processing is not acceptable for any product.
- f. Jars must be clear, clean STANDARD jars specifically designed for home canning. If mayonnaise or similar non-standard jars are used, the product will not be judged or awarded a premium.
- g. Two-piece screw bands and lids specifically designed for home canning should be left on containers.
- h. If judges open the jar for judging purposes do NOT eat contents of containers upon return.

3. Additional Documentation Required:

a. See labeling instructions below and in class description.

4. Labeling:

- a. Preserved food label: Can be picked up at Extension office prior to fair entry day.
- L-152 Dried Apples: Dry apples according to the instructions in the **4-H Fair Recipe Book—Food Preservation** at http://4- h.ca.uky.edu/ content/food-and-nutrition. Place 12 pieces of dried fruit in a container which is an example of a container suitable for long term storage of dried fruit. Label package with kind of fruit and date processed. Size of the container is not being judged. Publication HE 3-501 may be help-

L-143 Half of one 8" or 9" layer Rich Chocolate Cake (no icing): ful: http://www2.ca.uky.edu/agc/pubs/FCS3/FCS3/501/FCS3501.pdf L-153 Salsa: (pint jar or smaller) canned using a boiling water canner. L-144 Half of one 8" or 9" layer Carrot or Zucchini Cake (no icing): Use the recipe in the 4-H Fair Recipe Book—Food Preservation at Use recipe in 4-H Cooking 301, p. 119. May use carrots or zucchini. http://4-h.ca.uky.edu/content/food-and-nutrition. The USDA recom-L-145 ½ of a Basic Chiffon Cake: Use recipe in 4-H Cooking 401, mended headspace for salsa is ½ inch. Canning label must be completed by member and affixed to the jar. Publications Home Canning Salsa (FCS3-581) at http://www2.ca.uky.edu/agc/pubs/FCS3/FCS3581/ L-146 One whole **Double Crust Apple Pie**: Use recipes in 4-H FCS3581.pdf, Home Canning Tomatoes and Tomato Products (FCS3-Cooking 401, p. 105 and 97 or in the 4-H Fair Recipe Book—Food 580) at http://www2.ca.uky.edu/agc/pubs/FCS3/FCS3580/FCS3580. at http://d-h.ca.uky.edu/content/food-and-nutrition. Leave pie in the pdf and USDA Complete Guide to Home Canning: http://nchfp.uga.

L-154 Dill Pickles: (pint jar or smaller), canned using a boiling water canner: Use the recipe in the 4-H Fair Recipe Book-Food L-147 Three Cinnamon Twists (no icing): Use recipe in 4-H Cook- Preservation at http://4-h.ca.uky.edu/content/food-and-nutrition. The USDA recommended headspace for pickles: ½ inch. Canning label L-148 Three Soft Pretzels: Use recipe in 4-H Cooking 301, p. 48. must be completed by member and affixed to the jar. Publications Home Canning Pickled and Fermented Foods (FCS3-582) at http:// L-149 One loaf Oatmeal Bread: Use recipe in 4-H Cooking 401, p. 25. www2.ca.uky.edu/agc/pubs/FCS3/FCS3/FCS3582.pdf and USDA Complete Guide to Home Canning: http://nchfp.uga.edu/publications/ publications usda.html may be helpful

L-155 Strawberry Jam: (half pint or smaller jar), canned using a boiling water canner. Use the recipe in the 4-H Fair Recipe Book—Food **Preservation** at http://4-h.ca.uky.edu/content/food-and-nutrition. The USDA recommended headspace for jam is ½ inch. Canning label must be completed by member and affixed to the jar. Write the type L-151 Three pieces Classic Chocolate Fudge (size: about one inch of fruit used on the canning label. Publications FCS3-579 at http:// www2.ca.uky.edu/agc/pubs/FCS3/FCS3579/FCS3579.pdf and USDA Complete Guide to Home Canning: http://nchfp.uga.edu/publications/ publications usda.html may be helpful. Refrigerator and freezer jams



L-156 Green Beans: (One pint), canned using a pressure canner. Use the recipe in the 4-H Fair Recipe Book—Food Preservation at http://4-h.ca.uky.edu/content/food-and-nutrition. Beans may be 'raw packed' or 'hot packed' but the packing method used must be indicated on the label. The USDA recommended headspace for green beans is 1 inch. Canning label must be completed by member and affixed to the jar. Publication FCS3-583 Home Canning Vegetables (http://www2.ca.uky.edu/agc/pubs/FCS3/FCS3583/FCS3583.pdf and USDA Complete Guide to Home Canning: http://nchfp.uga.edu/publications/publications usda.html may be helpful.

DIVISION 7 – 4-H HOME ENVIRONMENT

1. General Rules:

- a. See "General Rules Applying to All 4-H Exhibitors in the Kentucky State Fair" at www.kystatefair.org. Click on "Compete," then "Premium Book", then "4-H Exhibits."
- b. Item must meet the requirements for the class; otherwise, the entry may be disqualified.
- c. Items entered must have been completed by the exhibitor within the current program year.
- d. The decision of the judges is final.

2. Unique Rules or Instructions:

- a. Exhibit must be in the unit in which the 4-Her is enrolled.
- b. Only those entries that are properly labeled and documented will be considered for class champion.
- c. Wall hangings and bulletin boards must be ready to hang with appropriate hardware attached.
- d. Refinished item refers to an item already in use which has been given a new finish using paint or some type of seal.

3. Additional Documentation Required:

a. The following classes require documentation: L-163, L164 and

L-167, L-183. Read class description carefully.

b. Write the member's name, county, and class number on the front of the sheet, folder or notebook of documentation. Attach documentation to item with a safety pin or binder clip.

4. Labeling:

a. <u>Small label</u>: To insure that all parts of the exhibit make it back to the county, "hide" a small label (with a minimum of the county name) on EVERY part that might become separated from others; these should not be visible to the public when displayed.

Unit I EXHIBITS from *Exploring Your Home* project book

L-157 Color Collage (pp. 7-8, activity 3): A collage of color created by the member to depict colors liked by the member. A collage is made up of a collection of objects (such as paper, fabric, wrapping paper, wallpaper, carpet, or other materials) artistically arranged and adhered to a mat board or foam core board.

L-158 Texture Collage (pp. 8-9, see activities 1 & 2): A collection of textured items or rubbings of textured items artistically arranged and adhered to mat board or foam core board.

L-159 Transparent finish applied to small wood object (pp. 13-14): Apply a clear finish such as tung oil, penetrating seal or polyurethane which does not include stain to a small wood object such as a bowl, tray, board game or box. A transparent finish allows the wood grain to show through. Judging emphasis will be on how well the object is prepared for the finish and how well the finish has been applied, not the construction of the wood object. The wood object may be made by the member, made by someone else, purchased or found. Items that are stained or finished with paint do not fit in this class.

L-160 Simple cloth item for the home (Sewing machine may be used but is not required): Examples: decorative pillow, tablecloth, laundry bag, place mats; footstool with a seat made of woven fabric; fabric



Comprehensive Healthcare Closer To Home.

HMH Medical Group

Meade County Family Medicine (270) 422-5000

Therapy & Sports Medicine (270) 706-5010

534 Hillcrest Drive, Brandenburg

Brandenburg Diagnostics (270) 422-1222 Central Cardiology Associates (270) 765-5921 HMH Medical Group

Ear Nose & Throat (270) 706-5265 Pulmonary & Critical Care (270) 706-5787

100 Commerce Drive, Brandenburg *Across from the Meade County Fairgrounds.*

applied to an item such as a box, plate, or lampshade. Unacceptable: purses, tote bags, backpacks, duffle bags.

L-161 Wastebasket (pp. 10-12) decorated by member

L-162 Bulletin board (If it is to be hung on a wall, it must be ready to hang with appropriate hardware attached.)

Unit II EXHIBITS from Living with Others project book

L-163 Decorative item for the home & photo: decorative item created by the member as part of a 4-H Home Environment Project. Include a photo showing how the item fits into the home's décor.

L-164 Simple wood item refinished by the 4-H member (pp. 14-15): Item should have straight lines with no elaborate carvings or turnings. (The idea is to learn how to apply a new finish such as paint, stain, varnish, polyurethane, etc. to a simple wooden furnishing that's already in use.) Documentation is to include a "before" photo with explanation of how the item was refinished must be securely attached. Examples: refinished footstool, children's furniture, small box, tray, picture frame, bookshelves, and plant stand.

L-165 Cloth item for the home created using a sewing machine (Unit II, p. 12-14): Examples: hemmed tablecloth or table runner, wall hanging, pillow, pillow case, throw, embellished towels, shower curtain, chair cover, laundry bag, pet bed, valence, and curtains. Unacceptable: purses, tote bags, backpacks, duffle bags.

L-166 Invitation and thank you letter/note: Design an invitation and thank you letter/note for a sleepover, birthday party or other occasion of your choice. (p. 6-7) Cards/letters may be created with computer software or handwritten. Decorations on the cards/letters may be member's original artwork, computer-generated art, purchased or found decorative items. The message written in the card or letter is more important than the decorations. Write your name and county on the back of each card/letter and place each card/letter in a plastic sheet protector. (For the fair, it is best to use a fictitious address and contact information on the invitation or thank you.)

Unit III EXHIBITS from Where <u>I Live</u> project book.

L-167 Accessory for the home created by the 4-H member: This exhibit is to be made up of two parts: 1) the accessory and 2) a sheet or folder of documentation. Documentation is to include: a sketch or photo to show how the accessory is used in the home and a description of how the design and colors fit in with the other furnishings and color used in the home. Examples: stitchery or appliqué wall hanging, latch hook items, pillow with applied design (stitchery, appliqué or other media), rug, picture in appropriate frame and ready to hang.

L-168 Individual place (table) setting: This exhibit is to be made up of two parts: 1) one individual place setting appropriate to a theme or event chosen by the 4-H member and 2) a color photo or diagram of the place setting showing how it should be arranged. (pp. 11-13) Include plate, beverage container(s), placemat, and napkin. Additional decorative item(s) are optional. All items that make up the place setting are to fit on the surface of the placemat. Flatware (knife, fork and spoon) must be included in the photo/diagram showing how all the items are arranged, but do NOT send flatware to the state fair. To insure that all pieces get returned to the member, write the name and county of the exhibitor on tape and place it on every part of the table setting in a location hidden to the public when exhibited at the fair.

L-169 Piece of furniture refinished (stripped, sanded, and painted or stained/sealed) by the 4-H member (pp. 16-20): This exhibit is to be made up of two parts: 1) the furniture and 2) Documentation is to include a "before" photo with explanation of how the item was refinished must be securely attached. Examples: rocker, table, chair or chest.

L-170 Old or discarded item made useful in a new way as a home accessory (p. 20): This exhibit is to be made up of two parts: 1) the accessory and 2) a sheet or folder of documentation. Documenta-

tion is to include a "before" photo; an explanation of how the item was made useful again in a new way; materials used, cost and time involved in project. Examples: old silverware flattened and made into wind chimes; scrap wood pieces made into wall art; old lace doily attached to a pillow or framed; old tool box cleaned up and made into a TV stand.

Unit IV EXHIBITS from In My Home project book

L-171 An accessory for the home, made with member's original or adapted design: This exhibit is to be made up of two parts: 1) the accessory and 2) a sheet or folder of documentation. Documentation is to include an explanation of how the item was created/adapted and a description of how and where item is used in the home. Examples: latch hooked rug or wall hanging; pillow with stitchery design; wall hanging of natural dyed yarns, or drawing with mat and finished or refinished frame.

L-172 Heritage item refinished, restored, or made by the 4-H member: This exhibit is to be made up of two parts: 1) the item and 2) a sheet or folder of documentation. Documentation is to include information on the history or meaning of the item to the member, how the item was refinished, restored, or made by the member, and how it is used in the home. Examples include antique or collectible furniture, memory box, scrapbook that reflects family history/home/house/farm/land of several generations), quilt with heritage design, wall hanging showing family tree.

L-173 Purchased article selected by 4-H member to solve a home decorating problem: This exhibit is to be made up of two parts: 1) the purchased article and 2) a folder of documentation. Documentation is to include a description of the problem to be solved, alternatives considered in the solution of the problem, how the plan was carried out, resources used (time, money) and member's evaluation of the results (satisfaction with purchased article, how article is used in the home), and photos illustrating the before and after effect. Examples include wall decoration, lamp, vase, storage item, desk accessories, bedspread, rug, table linens, pillow, and draperies.

L-174 A cloth article made by the 4-H'er showing a major home improvement: This exhibit is to be made up of two parts: 1) the cloth article and 2) a folder of documentation. Documentation is to include a written description, "before" and "after" pictures /showing how cloth article is used in home, other colors used in room, time and costs involved, and care required. Examples: bedspread, quilt, window treatment and boxed bench pad. Unacceptable: purses, tote bags, backpacks, duffle bags.

Unit Advanced: Self-Directed Project--the intent of the following classes is to give members an opportunity to put everything they have learned in Units I-IV of the home environment projects into practice. L-175 Furniture Experience: Furniture which has been refinished, reupholstered, recovered, recycled, reused or remodeled - Exhibit is to be made up of two pieces: 1) the piece of furniture and 2) a folder describing the original condition of the furniture (include a picture if possible), work required in completing project, time and cost involved, and how item is used in the home. DO NOT INCLUDE NEWLY CONSTRUCTED FURNITURE.

L-176 Design Experience: Create a plan for or actually complete a design experience. The exhibit is to be made up of two pieces: 1) a home furnishing item which is representative of the design experience (item may be made by the member or purchased) and 2) a folder or notebook describing the plan. Examples of project ideas: a plan for redecorating a room; creation of an accessory item using an original design of 4-H member; notebook with pictures and descriptions of architectural styles used in Kentucky homes.

L-177 Heritage Experience: Complete a heritage project. The exhibit is to be made up of two pieces: 1) an item representative of

the heritage experience and 2) a folder or notebook describing the overall experience, the significance of the project to your family. Examples of project ideas: Restoration of a family heirloom (could include caning, reseating, etc.) including who it belonged to and the significance to the family; study of furniture styles including pictures and history; study of old buildings in the community including photos and descriptions of the architectural significance, period of history, uses of the buildings; create an item after learning a heritage or craft skill...especially from an older family member or friend and describe how skill was learned, how interest was stimulated and how you will use item and skill.

L-178 Major Home Improvement Experience: Complete a major home improvement project. The exhibit is to be made up of a notebook which describes the project, tell whether project was an individual project or a group or family project, describe the do-it-yourself skills learned time and cost involved. Include before, during, and after photographs, if possible. Examples: improve storage areas in the house or garage; paint the house; wallpaper and decorate a room; remodel the basement.

CHANGING SPACES:

L-179 Room Floor Plan: This exhibit is to be made up of two parts: 1) a mounted printout of a room and 2) folder of the documentation described below. Use the Better Homes and Gardens web site www. bhg.com/decorating/arrange-a-room/ or similar software to draw a room (scale: 1 square = 1 foot). Include a door(s), window(s), and furniture. Print in color or black and white (Minimum size 8 ½ x 11 inches. Maximum size 11 x 17 inches). Mount the printout on mat board or foam core board. Documentation should include answers to these questions: 1. Is the room you have drawn similar to a room in your house? What are its dimensions? How many square feet are in the room? 2. Did you have problems with the web site or software? If so, how did you solve them? 3. Tell about how you worked with the items in your room such as walls, windows, doors and furniture. **L-180 House Floor Plan:** This exhibit is to be made up of two parts: 1) mounted printout of house plan and 2) folder of the documentation described below. Use any software program to draw a house plan. Include bedroom(s), bath(s), living space, kitchen, door(s) and window(s). Including a garage is optional. Print in color or black and white (Minimum size $8\frac{1}{2} \times 11$ inches. Maximum size 11×17 inches.). Mount the printout on mat board or foam core board. Documentation should include answers to these questions: 1. Does your floor plan resemble the house you live in? If not, did you look at other floor plans for inspiration? What type of roof does your house have? 2. Did you consider how a family member who is disabled (for instance, a wheelchair user) might get around in your home? 3. Describe any problems you had with the software and how you solved them. Tell how you worked with additional items required to create a floor plan. L-181 Presentation Board - Color Scheme for One Room: This exhibit is to be made up of two parts: 1) a presentation board as described below and 2) a folder of the documentation described below. Create a presentation board which illustrates a **color scheme** for any room in the home. On mat board or foam board, mount color pictures or actual swatches of fabric, wall covering, paint, and flooring, (Color pictures may be downloaded and printed or cut from magazines to represent these items. The mounting board should be 15" or 16" X 20" inches. In the folder, describe the person who lives in the room

L-182 Presentation Board – Floor Plan & Color Scheme for Bedroom: This exhibit is to be made up of two parts: 1) a presentation board as described below and 2) a folder of the documentation described below. Create a presentation board which includes a **floor plan** (with placement of furniture) **and color scheme** for a bedroom.

and the decisions required in selecting the color scheme

Use the Better Homes and Gardens web site www.bhg.com/decorating/arrange-a-room/ or similar software to draw the bedroom (scale: 1 square = 1 foot). Include a door(s), window(s), and furniture. Print in color or black and white. On mat or foam board, mount the floor plan and color pictures or actual swatches of fabric, wall covering, paint, and flooring. (Color pictures may be downloaded and printed or cut from magazines to represent these items.) The mounting board should be 15" or 16" X 20." In the folder, describe the person who lives in the room and the decisions required in selecting the color scheme, flooring, wall, and window treatments; describe the furniture and how the furniture was arranged to accommodate traffic flow; describe the floor, wall, and window treatments selected, etc.; and describe what you like most about the room.

L-183 Presentation Board - Floor Plan & Color Scheme for **Great Room or Family Room:** This exhibit is to be made up of two parts: 1) a presentation board as described below and 2) a folder of the documentation described below. Create a presentation board which includes a room floor plan (with placement of furniture) and **color scheme** for a great room/family room. Use the Better Homes and Gardens web site www.bhg.com/decorating/arrange-a-room/ or similar software to draw the room (scale: 1 square = 1 foot). Include a door(s), window(s), and furniture. Print in color or black and white. On mat or foam board, mount the floor plan and color pictures or actual swatches of fabric, wall covering, paint, and flooring. (Color pictures may be downloaded and printed or cut from magazines to represent these items.) The mounting board should be 15" or 16" X 20." In the folder, describe the family who uses the room and the decisions required in selecting the color scheme, flooring, wall, and window treatments; describe the furniture and how the furniture was arranged to accommodate traffic flow; describe the floor, wall, and window treatments selected, etc.; and describe what you like most about the room.

DIVISION 8 – 4-H PHOTOGRAPHY

- 1. See General Rules applying to all 4-H exhibitors and general rules applying to all 4-H exhibits other than livestock listed previously in this catalog.
- 2. Specification for exhibits:
- a. All general photography classes are taken from 4-H Photography Core Curriculum

(Focus on Photography, Controlling the Image and Mastering Photography).

b. General photography (levels 1, 2 & 3): 4-Hers can enter 3 classes in any one level

(curriculum) per year.

- c. Horticulture photography: a 4-H'er may enter any of the classes in addition to general photography.
- d. All pictures must be made since the last State Fair.
- e. All classes (including Horticulture) WITH ONE PHOTOGRAPH MUST BE MOUNTED ON WHITE 10"x 16" MAT BOARD-available via order entry (no poster board or foam core board accepted). Single photographs are limited to up to a maximum size of 8"x 12". Pictures cannot be framed or matted with colored mat board.
- f. All classes (including Horticulture) WITH MULTIPLE PHOTO-GRAPHS (More than 1 photograph) MUST BE MOUNTED ON WHITE16" x 20" MAT BOARD (no poster board or foam core board accepted). Pictures cannot be framed or matted with colored mat board.
- g. Each picture must be mounted securely. Rubber cement or dry mounting tissue is recommended. Do not use photo mounting corners. h. Entries must use current identification tag securely mounted to front of the mat board in
- the Lower right corner. Note: Identification tag should NOT cover

photo or hang

over edge of the board.

- i. If labels are required for pictures, it must be typed, on white paper, and placed directly below the photograph it is identifying. j. Absolutely nothing on front of mat board except photographs, labels (if required) and ID
- tag. Any other required materials are to be mounted on the back. k. If an entry does not fit class descriptions, it will be given a par-

ticipation award.

- 3. Photography will be judged on, but not limited to: Technical, impact, composition, creativity, presentation, and the ability of the picture to tell a story.
- **LEVEL 1 Focus on Photography- Class descriptions in curriculum L-184a** Fun with Shadows, pg. 22 Photograph shadows to create a mood or element of surprise. Display two (2) photographs of shadow shapes
- **L-184b** Fun with Shadows, pg. 22 Photograph shadows to create a mood or elements of surprise. Display three (3) photographs that show how the shadow of a subject can "grow" or shrink over time.
- **L-185** Directing the Light, pg. 26 Using either natural or artificial light take photographs of subject with; Front lighting, Back lighting, Side lighting, and Top lighting (overhead).
- **L-186a** What Do You See? pg. 34 Landscape with foreground, Middle ground, and background, labeled 1, 2, 3.
- **L-186b** What Do You See? pg. 34 Landscape with a foreground object that frames the photograph.
- **L-186c** What Do You See? pg. 34 Portrait of a person without background clutter.
- **L-187a** Bird's Eye View, pg. 46 Display one (1) photograph lying on your stomach.
- **L-187b** Bird's Eye View, pg. 46 Display one (1) photograph lying on your back.
- **L-187c** Bird's Eye View, pg. 46 Display one (1) photograph leaning over.
- **L-187d** Bird's Eye View, pg. 46 Display one (1) photograph bending sideways.
- **L-188a** Hat Tricks and Magic, pg. 50 Hat Trick: Have a plant growing out of the subject.
- **L-188b** Hat Tricks and Magic, pg. 50 Hand Stand: Have it look like someone is holding a person in their hand.
- **L-188c** Hat Tricks and Magic, pg. 50 Magic: Set up the photograph to look like a person is hanging from the ceiling.
- **L-188d** Hat Tricks and Magic, pg. 50 Bad Hair Day: Position a person to look like their hair is sticking straight up.
- **L-189** Photos Can Tell a Story, pg. 58 A sequence of 3-5 photographs that tell a story. There should be a beginning, a middle and end.
- **L-190** Black and White, pg. 62 3-5 Black and White photographs that show texture, shape and composition. The interest is in the contrast, light and shadows.
- **LEVEL 2** Controlling the Image-Class description in curriculum **L-191a** Golden Photo, pg. 38 Display one (1) photograph showing the Rule of Thirds
- **L-191b** Golden Photo, pg. 38 Display one (1) photograph using the Golden Triangle
- **L-191c** Golden Photo, pg. 38 Display one (1) photograph using the Golden Rectangle
- **L-192** The Space Tells a Story, pg. 46 Display 1 photograph that shows good use of positive and negative space.
- **L-193** Capture a Candid Photo, pg. 48 Create a candid collection (3-5) photos. Take photographs at a party, parade, sporting event or family reunion. Try to capture the emotions of the event.
- **L-194a** Freeze the Moment, pg. 54 Display (1) using setting # 1 Set

- shutter speed 1/250 to freeze action for a clear photograph.
- **L194b** Freeze the Moment, pg. 54 Display (1) using setting #2 set the shutter speed at 1/30
- **L-195a** Panning the Action, pg. 58 Display one (1) photograph showing panning technique.
- **L-195b** Panning the Action, pg. 58 Display one (1) photograph showing blurring of motion.
- **L-196** Bits and Pieces, pg. 62 Display one (1) photograph. Fill the frame with small parts of a whole subject. Choose bits and pieces for close-ups.
- **L-197** Panoramas, pg. 66 Take a series of photographs to create a panorama. Display individual pictures on mat board.
- Level 3 Mastering Photography-Class description in curriculum L-198 Reflections, pg. 30 One (1) picture of reflections as subjects.
- **L-199a** Still-Life, pg. 42 Display one (1) photograph that includes similar Themes-Arrange similar objects (food, toys, glassware) against a neutral background.
- **L-199b** Still-Life, pg. 42 Display one (1) photograph that includes similar Colors-Arrange items of similar colors (brown eggs, loaf of bread, cutting board and brown crackers)
- **L-199c** Still-Life, pg. 42 Display one (1) photograph that includes different Lighting-Use a colored light, light coming through the blinds or faint light shining on clear vases or glasses.
- **L-199d** Still-Life, pg. 42 Display one (1) photograph that includes your Interest-Gather objects that are related in some way such as cooking tools, baseball equipment, books etc.
- **L-200a** Say "Cheese", pg. 46 Display one (1) formal portrait
- **L-200b** Say "Cheese", pg. 46 Display one (1) informal portrait.
- **L-201a** Mastering Composition, pg. 50 Display one (1) photograph that shows symmetry vs asymmetry.
- **L-201b** Mastering Composition, pg. 50 Display one (1) photograph that shows pattern and texture.
- **L-201c** Mastering Composition, pg. 50 Display one (1) photograph that shows shape and form.
- **L-201d** Mastering Composition, pg. 50 Display one (1) photograph that shows visual rhythms.
- **L-202a** Expression Through Color, pg. 54 Display one (1) photograph that shows Monochromatic color techniques.
- **L-202b** Expression Through Color, pg. 54 Display one (1) photograph that shows Contrasting color techniques.
- **L-202c** Expression Through Color, pg. 54 Display one (1) photograph that shows Complementary color techniques.
- **L-203** Details! Details!, pg. 58 Display three (3) to five (5) examples that highlight details in a subject you explored.
- **L-204** Pictures With a Purpose, pg. 62 Display 2-3 photographs that could be part of a brochure. Include words that market the product, event or the Organization.
- **L-205** How Did They Get That Picture?, pg. 66 Display 3-5 Photographs taken with advanced or specialized equipment.

HORTICULTURAL PHOTOGRAPHY EXHIBITIONS

Horticulture is the science, art, technology and business concerned with intensively cultivated plants that are used by people for food, for medicinal purposes, and for aesthetic gratification.

Horticulture is divided into two categories:

The cultivation of plants for food (pomology and olericulture):

- 1. Pomology deals with fruit and nut crops (<u>not included in photography classes</u>)
- 2. <u>Olericulture</u> deals with herbaceous plants for the kitchen, including, for example, carrots (edible root), asparagus (edible stem), lettuce (edible leaf), cauliflower (edible flower), tomatoes (edible fruit), and peas (edible seed). (included in photography classes)
- Plants for ornament (floriculture and landscape horticulture).

- 1. <u>Floriculture</u> deals with the production of flowers and ornamental plants; generally, cut flowers, pot plants, and greenery. (included in photography classes)
- 2. Landscape horticulture is a broad category that includes plants for the landscape, including lawn turf, but particularly nursery crops such as shrubs, trees, and climbers. (not included in photography classes) For the purposes of the Kentucky 4- Horticulture Photography Contest, only photographs representing the areas of Olericulture and Floriculture will be accepted.

NJHA Contest: Entries in the following classes may also participate in the National Junior Horticulture Association Photography Exhibition. It is the responsibility of the individual to submit all required entry forms and follow all rules set out by NJHA organization Exhibition. It is the responsibility of the individual to submit all required entry forms and follow all rules to participate. States are not limited in the number of entries. See web site for details: www.njha.org

HORTICULTURAL PHOTOGRAPHY CLASSES

L-206 Single black and white. Horticultural subject or activity. (Maximum size: 8" x 12")

L-207 Single color. Horticultural subject or activity. (Maximum size: 8" x 12")

L-208 Sequence of 4 photographs. B&W or Color representing a horticultural event or activity that tells a visual story, chronologically, without the use of words.

L-209 Horticulture collection (B&W or color), consisting of 6 photographs.

DIVISION 9 - 4-H GEOLOGY

- 1. Display boxes must be no less than 16" no more than 20" vertically and no less than 22" no more than 24" horizontally.
- 2. All boxes must have Plexiglas cover that can be easily removed for judging.
- 3. EACH exhibit must be secured with a lock. Attach a key to box with your name and county firmly attached to key. Key will be returned. Keep another key in case Fair key is misplaced.
- 4. Hinges and Locks: Make flush or mount on sides or top of boxes so boxes will sit level.
- 5. Fabric: If fabric is used, use a fabric glue to adhere entire piece of fabric to box. Suggested fabrics are felt or velveteen.
- 6. Rocks, Minerals, and Fossils: Should be firmly attached to the box, and should be numbered to correspond with the number on the Geology Identification Labels. See Rule 8 for label information.
- 7. Boxes will be displayed on their side, not flat. Therefore, larger specimens must be attached near the lower portion of the box.
- 8. Rock, Mineral and Fossil Identification Labels are available from the Extension Office or KY Geological Survey website http://uky.edu/KGS/education/4H.htm. These are the only labels acceptable.
- 9. Exhibits will be disqualified for class champion if:
- a. Box does not fit in the size stated in rule 5
- b. Box contains too few or too many specimens
- c. Box does not have a Plexiglas cover that can be opened
- d. Labels not correctly filled out.
- e. Specimen is mounted jewelry
- f. Specimen is mounted and polished
- g. Specimen and label are not numbered
- h. Specimens are not arranged in numerical order
- i. Duplicate specimens are used to reach minimum number. However, varieties of the same rock or mineral are acceptable if the specimen is identified by a different name (i.e., quartz, smoky quartz, amethyst, agate, chert, flint or calcite, Iceland spar, aragonite, travertine). Also acceptable if the duplicate specimen has an adjective in front of the specimen (i.e., calcite, red calcite, or limestone, fossiliferous limestone, oolitic limestone). If each entry in that class has duplicate

named specimens, then each entry may qualify for class champion, but will not be eligible for grand champion.

- 10. The following score card will be used to judge geology exhibits: a. Correct identification and labeling 5 points for each specimen (Collections will be judged more favorably that have different types of specimens, rather than many different varieties of the same rock, mineral, or fossil; i.e., gray limestone, light gray limestone, dark gray limestone, or red calcite, blue calcite, green calcite).
- b. Cards/specimen: 1 point each that each specimen has the label completely filled

out, along with specimen number,

c. Found on site: Since this is an exercise in becoming familiar with rocks, minerals,

and fossils, an extra 1 point will be given for specimens that are found rather than

purchased or given as gifts. (Be sure to ask permission if you have to enter private

property. The Internet is a good place to search for rock clubs and geological

surveys of your and other states for information on collecting localities

d. Neatness, arrangements, background - 20 points for total exhibit 11. 4-H'ers entering fifth year and up cannot enter the same exhibit that has been judged in any previous State Fair.

Classes Are:

For each of the classes, specimens may consist of rocks, minerals, and or fossils. There is a separate label for rocks, minerals, and or fossils (three different labels). Label and label instructions are available at the Kentucky Geological Survey website at http://www.uky.edu/KGS/education/4H.htm.

L-210 First year geology - consisting of 15 different specimens.

L-211 Second year Geology - consisting of 25 different specimens (up to 12 may be from previous project year) (no more than 2 boxes) L-212 Third Year Geology - consisting of 35 different specimens (up to 17 may be from previous project year) (no more than 2 boxes) L-213 Fourth Year Geology - consisting of 50 different specimens (up to 25 may be from previous project year) (no more than 2 boxes) L-214 Special collection for fifth year or more members - creative, advanced display of member's choosing which depicts a geological process, theme, story, or manufacturing process. Posters, notebooks and written narratives may be included.

DIVISION 10 - 4-H FORESTRY

- 1. See General rules applying to all 4-H exhibitors and general rules applying to all exhibits other than livestock listed previously in this catalog.
- 2. Exhibitors are not to exceed the number of specimens listed for each class. If an exhibitor exceeds these numbers, the entry will be judged for blue, red and white ribbons, but will not be considered for top awards. If exhibit contains less than the correct number, it will be disqualified.

FIRST YEAR

L-215 Leaf Collection - Collection of 10 leaves representing 10 forest trees found in Kentucky. Mounting instructions in the forestry book, "4-H Forestry Project Unit I - Introducing Yourself to Trees" (4DF-01PA or most recent version) Activity #1 are to be followed. L-216 Leaf Print Collection - Collect and print 10 leaves representing 10 forest trees found in Kentucky. Instructions in the forestry book, "4-H Forestry Project Unit I - Introducing Yourself to Trees" (4DF-01PA or most recent version) Activity #3 are to be followed. SECOND YEAR

L-217 Leaf Collection-2nd year - Collection of 20 leaves representing 20 forest trees and found in Kentucky. Mounting instructions in

the forestry book, "4-H Forestry Project Unit I-Introducing Yourself to Trees" (**4DF-01PA or most recent version**) Activity #1 are to be followed.

L-218 Educational Exhibit - Develop a creative educational exhibit on some phase of forestry. The exhibit may utilize any visual technique. The total exhibit is not to exceed dimensions of 2' x 2', or four (4) square feet.

THIRD YEAR AND OVER

LEAF COLLECTION 3RD YEAR

L-219 Educational Exhibit - Develop a creative educational exhibit on some phase of forestry. The exhibit may utilize any visual technique. The total is not to exceed dimensions of 3'x3', or nine (9) square feet.

L-220 Stem, Leaf, Fruit display - Collect and mount 5 stems, leaves and fruit representing 5 forest trees found in Kentucky. Follow closely the instructions in the forestry book, "4-H Forestry Project Unit I - Introducing Yourself to Trees" (4DF-01PA or most recent version) Activity #2 is to be followed, including the 2' x 3' exact size.

L-220A Collection of 50 leaves representing 50 forest trees found in Kentucky. Mounting instructions in the forestry book, "4-H Forestry Project Unit 1 – Introducing Yourself to Trees" (4DF-01PA or most recent version) Activity #1 are be followed.

DIVISION 11 - 4-H HORTICULTURE & PLANT SCIENCE

- 1. A class of exhibits representing the horticulture and plant science projects will be included in the 2018 Kentucky State Fair. Entries will be limited to one project per class from each county. Examples of acceptable exhibits are listed below. Plants, photographs or other visual aids are necessary for most projects. The class will be governed by the following:
- a. Exhibits will be judged on the quality of the primary (horticulture) project work.
- b. All plants exhibited MUST have been grown by the 4-Hers for at least 6 months. Exceptions will be made with terrariums, dish gardens and annual and vegetable bucket gardens which may have been grown for a shorter period of time.
- c. Items improperly entered will be disqualified.
- d. Exhibits entered with pesticide residue will be disqualified and disposed of.
- e. Care will be provided for all plants. However, because of low light, air conditioning, etc., no guarantee can be made that the plants will be returned in their original condition. Plants are entered at the risk of the exhibitor.
- f. Vegetable entries should be fresh, with the label on top of exhibit. Do not stick toothpicks in produce.

Youth should NOT use garden soil in containers. Use well-drained, disease-free potting media for all containers.

- **L-221** Environmental Awareness (Such as but not limited to :) A one-page description of project must accompany entry item (type or printed neatly) to be eligible for entry.
- A. Tree planting on city property, roadways, parks, etc.
- B. Home landscaping
- C. Composting
- **L-222** Production and Marketing (such as but not limited to:)
- A. Vegetable garden planted for home and/or market use.
- B. The planting, production, or management of fruit plantings.
- C. The planting, production, or management of trees, shrubs, greenhouse crops or garden perennials.
- **L-223** Experimental Horticulture (such as, but not limited to:) A one-page description of project must accompany entry item (type or printed neatly) to be eligible for entry.
- A. "Science Fair" type of exhibit involving experimental work with plants

- B. Comparison of different varieties of vegetables or annual flowers
- C. Comparison of mulching or other cultural practices
- **L-224** Horticultural Project Exhibits (such as, but not limited to:) A one-page description of project must accompany entry item (type or printed neatly) to be eligible for entry.
- A. How to propagate plants
- B. How to force spring bulbs
- C. How to start seeds
- D. How to graft cacti
- E. How to dry herbs
- L-225 Terrariums
- L-226 Dish gardens (desert or tropical)
- L-227 Vegetable container gardens (grown in container not dug out of the garden)
- L-228 Annual container gardens (non-vegetable)
- L-229 House plants
- L-230 Hanging baskets
- L-231 Herb Container Garden
- L-232 Window Box Display
- **L-233** Upcycle Container Garden (Previously used container recycled, example, wood pallet garden)

Garden and/or Orchard Displays

L-234 The exhibitor may exhibit as many different fruits and/or vegetables from their garden as desired. Any size or type (minimum of five types) of produce may be displayed in the 2'x3' area provided for each exhibit. The exhibit must be in a display container (box or basket) which can be easily moved. Vegetables will not be returned to exhibitor. They will be judged as follows:

to enmonter. They will be judged as follows.		
Quality of Produce	40%	
Attractiveness of Container	30%	
Uniformity and true-to type ness	10%	
Number of different types	15%	
Labeling	5%	

4-H'ers may also exhibit plates of vegetables. A white paper plate for vegetables must be supplied by the exhibitor. These vegetables will not be returned to the exhibitor. Classes of vegetables will be limited to:

L-235 Tomato (5 per plate) Must be ripe (red or yellow color only) cherry type

L-236 Tomato (5 per plate) beef steak

L-237 Tomato (5 per plate) heirloom

L-238 Peppers, hot (5 per plate)

L-239 Peppers – bell (5 per plate)

L-240 Peppers – sweet (5 per plate)

L-241 Cucumbers, slicing (5 per plate)

L-242 Cucumbers, pickling (5 per plate)

L-243 Beans, snap or lima (12 per plate)

L-244 Corn, sweet (in the husk with silks) (5 ears per plate)

L-245 Cantaloupe (1 whole), halved

L-246 Squash, summer (3 per plate)

L-247 Eggplant (3 per plate)

L-248 Potato (5 per plate)

They will be judged as follows:

Condition 25% True-To-Type 20% Quality 20% Size 15% Uniformity 20%

Consult Exhibiting and Judging Vegetables (4BC-08PO) to learn the characteristics of these criteria.

The largest vegetable may not be the highest quality, nevertheless, it is unique. The largest entry in each of the following classes will receive a class champion ribbon.

L-249 Largest Tomato (by weight) must be ripe (red or yellow color only)

L-250 Largest Pumpkin (by weight)

L-251 Largest Watermelon (by weight)

DIVISION 12 - 4-H ELECTRIC

1. See General Rules applying to all 4-H exhibitors and general rules applying to all 4-H

exhibits other than livestock.

- 2. Exhibits must be made based on the appropriate units in the 4-HCCS Electric Excitement project books. Projects entered using Snap Circuits® kits will be disqualified.
- 3. Exhibitor is limited to one entry per division.
- 4. All exhibits requiring bulbs must have the correct size.
- 5. Use of molded plug-ins is not prohibited but discouraged.
- 6. Any electric project observed or judged to be unsafe or potentially harmful to the public or surrounds will be disqualified immediately.
- 7. Effective strain relief should be provided for all wire to terminal connections. Knots, clamps, connectors, or staples are acceptable when used appropriately.
- 8. A class champion will be selected for each individual class and one Grand and one

Reserve Champion rosette selected from the entire exhibit.

9. 4-H electric exhibits will be divided into the following classes:

MAGIC OF ELECTRICITY (4HCCS BU-06848) (All exhibits must be DC powered).

- **L-252** Battery powered series and parallel circuits (Circuits must include both series and parallel, a simple switch and can be no more than 9 volts).
- **L-253** Homemade Galvanometer (Must be able to detect the presence of an electrical current)
- **L-254** Electromagnetic Circuits (Must be a working electromagnet with a simple switch and can be no more than 9 volts).
- L-255 Simple homemade DC motor (Rotor must turn under its own power).

INVESTIGATING ELECTRICITY (4HCCS BU-06849) (all exhibits must be DC powered)

- **L-256** Battery powered series or parallel circuit (Circuit may be either series or parallel, must contain either a momentary and/or three way switch, a circuit diagram with explanation and can be no more than 9 volts).
- L-257 Original design soldered circuit project (Circuit must contain an on/off switch, a motion or tilt activated switch, a light and sound producing device and must be powered by 9 volts. All connections in the circuit must soldered and a circuit diagram with explanation must be included).

WIRED FOR POWER (4HCCS BU-06850) (all exhibits must be AC powered and be able to

be safely connected and disconnected from a standard 120 volt duplex outlet).

- **L-258** Display of wire sizes and types with description and example of usage (display must contain at least 12 different examples)
- L-259 Simple household or farm use circuit (Circuit must contain one single pole switch controlling one electrical load device. Circuit should be mounted on a sturdy mounting surface and free standing. Wiring should be done with Romex NM-B 12 gauge wire and clamped or stapled appropriately. A circuit diagram with explanation must be included)
- L-260 Complex household or farm use circuit (Circuit must contain at least two three-way switches, and may also contain a four-way switch, controlling one electrical load device. The circuit must also contain a working duplex electrical outlet. Circuit should be mounted on a sturdy mounting surface and free standing. Wiring should be done with Romex NM-B 12 gauge wire and clamped or stapled appropriately. A circuit diagram with explanation must be included)

L-261 Table, desk, vanity or floor lamp, any purpose – original design only. (Pop Can Lamp kits are not allowed and will be disqualified).

ENTERING ELECTRONICS (4HCCS BU-06851) (exhibits may be either DC or AC powered. AC powered exhibits must be able to be safely connected and disconnected from a standard 120 volt duplex outlet).

L-262 Basic electronic circuits without solid-state components (from project book).

L-263 Basic electronic circuits with solid-state components (from kit). L-264 Basic electronic circuits with solid-state components (original circuit design, must include circuit diagram and explanation).

GREEN ENERGY

L-265 Wind or solar powered energy project (from kit).

L-266 Wind or solar powered energy project (original design).

DIVISION 13 - 4-H WOOD SCIENCE

- 1. See General Rules applying to all 4-H exhibitors and general rules applying to 4-H exhibits other than livestock. Reference materials include the Ky. 4-H Wood Science Plans Notebook and the 4-H CCS Woodworking Wonders guides.
- 2. An exhibitor may enter only one Wood Science class per year.
- 3. Class Champions will be selected in each class and Grand Champion and Reserve Champion selected overall.
- L-267 Level 1, made from a kit. Simple items which have pre-cut and pre-drilled parts and youth demonstrate knowledge of assembly, selection and use of fasteners (nails, screws and/or glue), sanding techniques, and appropriate finishes. (Examples could include but not limited to: small bird house, non-hopper bird feeder, etc.) Item must demonstrate skill with fasteners, sanding and appropriate finish (no puzzles).
- L-268 Level 1, NOT from a kit. Simple constructed wood item showing knowledge of hand tools, wood selection, cutting, drilling, usage of fasteners (nails, screws and/or glue), sanding techniques, and appropriate finishes. (Examples could include but not limited to: napkin holder, letter holder, simple picture frame, wire wiggly, towel holder, serving tray, jewelry box, small flag holder, 4-H book ends, airplane, hurricane lamp, trivet (pot holder), etc.)
- L-269 Level 2, made from a kit. More elaborate items which require proper cutting, drilling and youth demonstrate knowledge of selection and skill in use of fasteners (nails, screws and/or glue), sanding techniques, and appropriate finishes. (Examples could include but not limited to: jewelry box, tool tray, large bird house, pine wood cars, etc.) Item must demonstrate skill with fasteners, sanding and appropriate finish (no puzzles).
- L-270 Level 2, NOT from a kit. More elaborate items that demonstrate mastered skills with hand tools, basic knowledge of power hand tools, fastening options, appropriate surface preparations, and finish applications. (Examples could include but not limited to: puzzle, foot stool, revolving tie rack, 4-H key holder, cutting board, book rack, serving dish shelf, sawhorse, hopper type bird feeder, etc.)
- L-271 Level 3, NOT from a kit. Items showing a more advanced knowledge of power tools, expertise in cutting, fitting, surface preparation, attention to fastening details, and finish application, (Examples could include but not limited to: a multi- purpose box, corner shelf, book shelf or laminated wood projects, garden bench, planting box, nail and tool box, shop tool rack & shelf, etc.) Original designs are welcomed. This exhibit is to be made up of two parts: 1) the item and 2) a folder containing photographic documentation of the steps taken in order to complete this exhibit.
- L-272 Level 4, NO kits. Exhibits with a "furniture" quality finish, showing an understanding of all woodworking techniques learned in previous levels. Items must show a mastery of joint construction and use of special woods, and finishes. (Examples could include but not

limited to: checker boardroom divider, coffee table, end table, chest of drawers, gun rack or cabinet, etc.) Original designs are welcomed. This exhibit is to be made up of two parts: 1) the **item** and 2) a **folder containing photographic documentation** of the steps taken in order to complete this exhibit.

L-273 Level 4, NO kits. Exhibits do not require a fine finish (painted finish allowable) because of practical use. Items demonstrate knowledge of all woodworking techniques learned in previous levels. Items must show a mastery of cutting, drilling, joint construction, use of special woods, and appropriate finishes. (Examples could include but not limited to: porch swing, chaise lounge, picnic table, lawn chair, large planters, etc.) This exhibit is to be made up of two parts: 1) the item and 2) a folder containing photographic documentation of the steps taken in order to complete this exhibit.

DIVISION 14 - 4-H ENTOMOLOGY

- 1. See General Rules applying to all 4-H exhibitors and 4-H exhibits other than livestock listed previously in this catalog.
- 2. An exhibitor may enter only one class in

Entomology and no more than two entries in Honey (one extracted, one chunk).

- 3. Specifications for pinned-insect exhibits 271, 273, 274, and 276 (see below for insect photography exhibit, 272):
- a. 9" x 13" folding cardboard insect-collection boxes available through UK College of Agriculture, Department of Entomology, should be used. Homemade or purchased wooden exhibit boxes may be used instead. They must be approximately 18" x 24" and not more than 3 1/2" thick with Plexiglas or glass covers and cellotex pinning bottoms (or plastazote or polyethylene pinning bottoms available from entomology supply stores such as Bioquip.com). Boxes must be easily opened (for instance; if a screw is used to secure Plexiglas tops, use a thumbscrew fastener instead of a fastener that requires a tool).
- b. Specimens are to be arranged so the box can be exhibited horizontally. 4-H'ers may attach wires to the back of wooden boxes to help make them easier to display.
- c. Identification labels available from the Extension Office must be used, or custom

labels may be printed if they conform exactly to the font, font size, and font color of the official labels. Labels should be printed onto white cardstock. The exhibit identification card should be placed on the front of the box (each box). Instructions for pinning and labeling are included in your literature.

- d. One half of the specimens may be from the previous year's collection or from anywhere in the United States; one half or more must be Kentucky insects collected since the last Kentucky State Fair.
- e. For the first through fifth year projects, a display collection catalog must be in an envelope attached to the back of the display box. Envelopes should be attached to permit their being opened easily to remove catalogue from them without moving the exhibit.
- f. Most specimens in the display cases should be pinned, and the use of vials is discouraged. If vials are used, they may account for no more than 2% of a collection. Vials must be securely wired or pinned to the pinning bottoms.
- g. The inclusion of non-insect specimens (spiders, e.g.) is encouraged, but because this is primarily an insect collection, and because non-insects do not preserve well on insect pins, points will be deducted if there are more than one specimen from each non-insect class.
- 4. Entomology exhibits are judged on the following categories: Orders, Species, Common Names, Labels, Condition of Specimens, Overall Appearance, Life Cycle Representation and Catalog of Specimens.
- 5. Exhibits will be penalized if they do not:
- a. Use insect pins for pinning insects.

- b. Use the 4-H Entomology identification labels.
- c. Use display boxes that are not the official 9" x 13" cardboard boxes acquired through the
- Dept. of Entomology, or wooden boxes that are approximately 18" x 24" x 3 1/2".
- d. Fulfill the requirements of the particular exhibit under which it is entered.
- e. Have the insects arranged so the box can be exhibited horizontally. f. Have the display collection catalogue in an envelope attached to the back of the display box through fifth year project.
- 6. No extra credit will be given for specimens exhibited beyond the numbers listed in the current project books.
- 7. 4-H'ers entering fifth year cannot use the same exhibit that has been judged in any previous State Fair.

4-H Entomology exhibits will be divided into the following classes:

- L-274 First year project (Up to three 9" x 13" official cardboard boxes, or up to two 18" x 24" wooden boxes, with minimum of 25 insects, maximum 50 insects, from at least four orders. Identification beyond order not necessary. All specimens must have date and locality label.)
 L-275 First year project (minimum of 25 insect photographs, maximum 50 photographs, from at least four orders. Identification beyond
- mum 50 photographs, from at least four orders. Identification beyond order not necessary. All photographs must have notation field.) Specifications for insect photography exhibits:
- a. Images will be submitted on a USB memory device (such as a "thumb drive") with no other data except for the images and folders. The USB device must be identified externally with a tag or label, showing "4-Her's last name-County-Lot Number-Class Number-Entry Number." The single root folder will be labeled with the same information. Images will be contained inside this folder. Example folder name: Doe-Fayette-6026-687a-24531
- b. Each image will be .jpg format, 1920X1080 pixels. Vertical or horizontal black bars may be present to allow for cropped images.
- c. Each image will have a filename that matches the following: "lastname-county-#.jpg,"
- where "#" indicates the number of the image inside the folder. Example filename: Doe- Fayette-1.jpg
- d. Each image will include a 400X225 pixel (or larger if necessary), white notation box with important information about the photo. This notation field may be placed anywhere inside the image, including inside black bars (if present). Fonts may vary based on the 4-Her's software, but we recommend Ariel, 10pt, black, non-bold. The notation field will include the following information, with one space between each line:

[4-Her's Name, County, Lot Number, Class Number, Entry Number] [Date of original photograph]/[Location of original photograph. Location may be in the form of a street/city/zip code address or GPS coordinates.]

[Brand and type of camera or camera phone]

[Settings, including type of lens, relevant camera settings, and "flash" or "no flash"]

[Insect Order – Common Name]

1. First year entomology photography exhibits are judged on the following categories: Orders, Species, Common

Names, Labels, Quality of Photograph.

- 2. Digital insect collections will be penalized if they:
- a. Consist of images that were created by someone other than the 4-Her
- b. Are not submitted and labeled according to guidelines
- 3. No extra credit will be given for photographs submitted beyond the numbers listed in the

current project books.

L-276 Second year project (Up to three 9" x 13" official cardboard boxes, or up to two 18" x 24" wooden boxes, with minimum of eight

orders and not less than 50 insects, nor more than 100 insects.) Half of the insects should be identified with a common name.

L-276A Second year project (40-50 photographs total, representing 2 kinds of insect eggs, 8 nymphs, 8 larvae, 2 pupae, and a minimum of 20, maximum of 30, images showing insect adaptations and/or behaviors). Specifications for exhibits are the same as for 274 except:

- Each image will include a 400X300 pixel (or larger if necessary) white notation box with important information about the photo. This notation field may be placed anywhere inside the image, including inside black bars (if present). Fonts may vary based on the 4-Her's software, but we recommend Ariel, 18pt, black, non-bold. The notation field will include the following information, with one space between each line:

[4-Her's Name, County, Lot Number, Class Number]

[Date of original photograph]/[Location of original photograph. Location may be in the form of a street/city/zip code address or GPS coordinates.]

[Brand and type of camera or camera phone]

[Settings, including type of lens, relevant camera settings, and "flash" or "no flash"]

[Insect Order – Common Name (if applicable)]

[Brief description of life stage, behavior, or adaptation)

- Second year entomology photography exhibits are judged on the following categories: Identification, description of life stage, behavior, or adaptation, Labels, Quality of Photographs. Check with county 4-H Agent for point distribution on score sheet.
- Identification to order is necessary for any nymphs, larvae, pupae, and adult insects in the project; common name identification is necessary for at least one-half of adult insects in the project.
- No images from the first-year insect photography may be reused for this project.
- **L-277** Third year project (Three 9" x 13" official cardboard boxes, or two 18" x 24" wooden boxes, with a minimum of 10 orders and 100 insects, a maximum of 150 insects.)
- L-278 Fourth year project (Three 9" x 13" official cardboard boxes, or two 18" x 24" wooden boxes, with minimum of 12 orders and 150 insects, no maximum) An addition cardboard or wooden box with an example of insect damage, the stage of the insect causing the damage and any other stage of the insect that helps identify the problem. Include information in the display that tells how the insect is controlled. Life cycle of two insects may be displayed if desired.
- **L-279** Fifth year project (may be repeated for successive years of eligibility but must be a different exhibit. No exhibit that has been judged in any previous State Fair may be entered.) Any type of display that pertains to experiences beyond those of previous projects. Special collections of native and/or exotic butterflies, beetles to some other insect order; a study in depth of one insect or small group of insects: a display of insect camouflage: a display of plastic embedded insects: a collection of insect larvae and nymphs are examples. Charts, photographs, models or any other visual aids may be used. 4-H'ers are encouraged to write a short (1 or 2 paragraphs) statement developing the theme of their fifth year display.

HONEY and HIVES

Honey will show better in oval, <u>flat sided to square clear glass containers</u>. 4-H'ers **must** use standard honey jars. Wide-mouth mason jars or wide-mouth honey jars may be used. The jars and lids must be clean. Fill jars to the "fill line". The "fill line" is the continuous ring that circles the jar and not necessarily the threads that help hold the lid. Note: Two jars must be submitted for the following classes. Display cases for capped honey may be made by 4-Hers or bought from a store, but they must be bee-proof and have a removable top in order for the judge to check moisture. One frame per container.

Observation hives shall be secure from opening to the satisfaction of the Bees and Honey superintendent. This shall include the top of the observation hive and all holes and openings. Openings should be secure by screws or locks. Observation hives may be picked up after the end of judging on Tuesday August 13, 2019.

L-280 Two one pound glass Queenline or Classic jars of white extracted honey.

L-281 Two one pound glass Queenline or Classic jars of light amber extracted honey.

L-282 Two one pound glass Queenline or Classic jars of amber extracted honey.

L-283 Two one pound glass Queenline or Classic jars of dark amber extracted honey.

L-284 Two wide mouth pints or Classic jars of chunk honey, any color.

L-285 Any frame of capped honey suitable for comb honey (Light)

L-286 Any frame of capped honey suitable for comb honey (Amber)

L-287 Any frame of capped honey suitable for extraction (Light)
L-288 Any frame of capped honey suitable for extraction (Amber)

L-289 Best display of one-frame observation hive of honey bees consisting of worker bees, a properly-marked queen, and brood.

Consumer and Financial Education Posters

- 1. Number of Entries Permitted:
- a. A member may enter <u>only one class</u> in the Consumer and Financial Education Division.
- 3. General Rules:
- a. See "General Rules Applying to All 4-H Exhibitors in the Kentucky State Fair" at www.kystatefair.org. Click on "Compete", then "Premium Book", then "4-H Exhibits."
- b. Item must meet the requirements for the class; otherwise, the entry may be disqualified.
- c. Items entered must have been completed by the exhibitor within the current program year. d. The decision of the judges is final.
- 4. Unique Rules or Instructions:
- a. Create poster on 20" X 30" foam core board or sturdy cardboard (turned in a vertical direction).
- b. The use of pencil on the front of the poster is discouraged.
- c. Judging criteria will be based on theme, poster design (lettering, attractiveness, how well it conveys a message), and narrative.
- d. Information for the following classes can be found in the 4-H Consumer Savvy project manuals *The Consumer in Me*, *Consumer Wise*, and *Consumer Roadmap*.
- e. Posters that do not include the narrative or do not conform to the topics specified in the class description will not be judged.
- 5. Additional Documentation Required: Every class in this division requires a narrative. See class description for specifics.
- 6. Labeling:
- a. Attach a card <u>securely</u> to the front of the poster, in the bottom right corner. It must not protrude beyond edge of poster and include 4-H'ers name and grade.

Class Descriptions:

Level 1 (Grades 4-5): The Consumer in Me

L-290 Poster on "Bargain Shopping" For grades 4-5; complete a cost comparison chart for one product you and your family use as outlined in the activities under "Bargain Shopping" on pp. 20-21. Use 20" X 30" foam core board or cardboard. Write a narrative telling how the decision making process was used to reach your final choice; include answers to the questions in "Check This Out!" on p. 21. At the end of the narrative, list the sources of information used in researching the topic. Make a poster on "comparison shopping." Include name, age, and county at top of narrative. The narrative can be handwritten or a computer printout; single or double spaced; on plain white or notebook paper--one to two pages, printed on front

side only. Place the narrative in a plastic sleeve. Attach the sleeve to the back of the poster with tape or a binder clip.

L-291 Poster on "What is the Best Buy?" For grades 4-5; complete a cost comparison chart for two products in three different sizes as outlined in the activities on pp. 22-23. Use 20" X 30" foam core board or cardboard. Write a narrative telling how the decision making process was used to reach your final choice; include answers to the question in "Check This Out!" on p. 23. At the end of the narrative, list the sources of information used in researching the topic. Make a poster on "checking prices". Include name, age, and county at top of narrative. The narrative can be handwritten or a computer printout; single or double spaced; on plain white or notebook paper--one to two pages, printed on front side only. Place the narrative in a plastic sleeve. Attach the sleeve to the back of the poster with tape or a binder clip.

Level 2 (Grades 6-8): Consumer Wise

L-292 Poster on "Media and the Marketplace" For grades 6-8; complete a commercial comparison as outlined in the activities on pp. 18-19. Use 20" X 30" foam core board or cardboard. Write a narrative of your answers to the questions in "Check This Out!" on p. 19 and tell what conclusions you were able to draw from the experience. At the end of the narrative, list the sources of information you used in researching your topic. Make a poster related to "advertising aimed at young people"—Include name, age, and county at top of narrative. The narrative can be handwritten or a computer printout; single or double spaced; on plain white or notebook paper--one to two pages, printed on front side only. Place the narrative in a plastic sleeve. Attach the sleeve to the back of the poster with tape or a binder clip. L-293 Poster on "Decision! Decisions! Decide!" For grades 6-8; complete the 6-Step Decision Making process on any item you wish to purchase as outlined in the activities on pp. 12-13. Use 20" X 30" foam core board or cardboard. Write a narrative of your answers to the questions in "Check This Out!" on p. 13 and tell what conclusions you were able to draw from the experience. At the end of the narrative, list the sources of information you used in researching your topic. Make a poster related to "the consumer decision-making process". Include name, age, and county at top of narrative. The narrative can be handwritten or a computer printout; single or double spaced; on plain white or notebook paper--one to two pages, printed on front side only. Place the narrative in a plastic sleeve. Attach the sleeve to the back of the poster with tape or a binder clip.

Level 3 (Grades 9-12): Consumer Roadmap

L-294 Poster on "How to Write a Wrong" For grades 9-12; write a complaint letter as outlined in the activities on pp 22-23. Use 20" X 30" foam core board or cardboard. Write a narrative of your answers to the questions in "Check This Out!" on p. 23 and tell what conclusions you were able to draw from the experience. At the end of the narrative, list the sources of information you used in researching your topic. Make a poster related to "resolving a consumer complaint". Include name, age, and county at top of narrative. The narrative can be handwritten or a computer printout; single or double spaced; on plain white or notebook paper--one to two pages, printed on front side only. Place the narrative in a plastic sleeve. Attach the sleeve to the back of the poster with tape or a binder clip.

L-295 Poster on "I Own a Car or Does It Own Me?" –For grades 9-12; calculate and illustrate the costs of owning a car as outlined in the activities on pp. 28-31. Use 20" X 30" foam core board or cardboard. Write a narrative of your answers to the questions in "Check This Out!" on pp. 29-30 and tell what conclusions you were able to draw from the experience. At the end of the narrative, list the sources of information you used in researching your topic. Make a poster related to "consumer decision-making in buying a car." Include name, age, and county at top of narrative. The narrative can be handwritten

or a computer printout; single or double spaced; on plain white or notebook paper--one to two pages, printed on front side only. Place the narrative in a plastic sleeve. Attach the sleeve to the back of the poster with tape or a binder clip.

L-296 Poster on "What Does Real Life Cost?" –For grades 9-12; identify and illustrate the true costs of living on your own as outlined in the activities on pp. 32-33. Use 20" X 30" foam core board or cardboard. Write a narrative of your answers to the questions in "Check This Out!" on p. 33 and tell what conclusions you were able to draw from the experience. At the end of the narrative, list the sources of information you used in researching your topic. Make a poster related to "the financial responsibilities of living on your own. Include name, age, and county at top of narrative. The narrative can be handwritten or a computer printout; single or double spaced; on plain white or notebook paper--one to two pages, printed on front side only. Place the narrative in a plastic sleeve. Attach the sleeve to the back of the poster with tape or a binder clip.

DIVISION 16 - 4-H CROPS

- 1. See General Rules applying to all 4-H exhibitors and general rules applying to all exhibits other than livestock previously listed in this catalog.
- 2. Grain samples must be of good quality and free from foreign matter. The Superintendent has the authority to refuse any and all entries due to excess chaff, rodent pellets, mold, musty, foreign materials, or anything that makes is unsuitable for display. Do not bring grains in glass containers. **Grain must be in one (1) gallon zip lock bags.** Id tags and yield/variety information must be attached to bag.
- 3. Hay: Bring ½ hay bale securely bound with cord or twine. Place ½ hay bale in a large double strength garbage bag. Tags must be attached to the bale and not the bags-Print id tags on cardstock with a hole punched in the corner and attached using rubber bands to the bale. 4. Legume hay shall consist of 85% if the class designed legume. Grass hay shall be 85% of the class-designed grass. Mixed hay should contain only one eligible grass and one eligible legume. The legume component shall be at least 30 percent alfalfa and not more than 70% legume. Eligible legumes are alfalfa, red clover, and ladino clover. Eligible grasses are timothy, Bermuda grass, orchard grass, tall fescue and rye grass.

7. Roots of soybeans must be washed.

CLASSES

LEGUME HAY:

L-297 Alfalfa hay, ½ bale (no full bales accepted) from the current year's project crop, neatly tied and <u>labeled</u>.

L-298 Red clover hay, ½ bale (no full bales accepted) from the current year's project crop, neatly tied and <u>labeled</u>.

GRASS HAY:

L-299 Timothy Hay, ½ bale (no full bales accepted) from this current year's project crop, neatly tied and labeled. Place hay in a double strength plastic bag.

L-300 Other Grass Hay, ½ bale (no full bales accepted) from the current year's project crop, neatly tied and labeled. Place hay in a double strength plastic bag.

MIXED HAY:

L-301 Mixed Hay, ½ bale (no full bales accepted) from the current year's project crop, neatly tied and labeled.

YELLOW CORN:

L-302 Yellow-ear, from the previous year's crop, 8 ears shucked, and labeled with variety and yield.

L-303 Yellow-ear, from the current year's crop, 8 ears shucked, and labeled with variety and yield.

L-304 Yellow-shelled, from the previous year's crop, 0.5 gallon in a container, and <u>labeled to show variety and yield</u>.

WHITE CORN:

L-305 White-ear, from the previous year's crop, 8 ears shucked, and labeled with variety and yield.

L-306 White-ear, from the current year's crop, 8 ears shucked, and labeled with variety and yield.

L-307 White-shelled, from the previous year's crop, 0.5 gallon in a container, and <u>labeled to show variety and yield</u>.

POPCORN:

L-308 White Popcorn-ear, from the previous year's crop, 8 ears shucked, and labeled with variety and yield.

L-309 Red Popcorn-ear, from the previous year's crop, 8 ears shucked, and <u>labeled with variety and yield</u>.

L-310 Yellow Popcorn-ear, from the previous year's crop, 8 ears shucked, and <u>labeled with variety and yield</u>.

FIELD SOYBEANS (Oil):

L-311 Soybeans from the current year's crop, three stalks tied together below leaves, with roots intact, but free of soil, and <u>labeled to show</u> variety

L-312 Soybeans from the previous year's crop. 1-gallon zip lock bag, and labeled to show variety and yield.

GRAIN SORGHUM (Milo):

L-313 Grain Sorghum from the current year's crop, three stalks tied together below leaves, with roots in tact, but free of soil, and <u>labeled to show variety</u>.

L-314 Grain Sorghum from the previous year's crop, 1-gallon zip lock bag, and <u>labeled to show variety and yield</u>.

SWEET SORGHUM

L-315 Sweet sorghum from the current year's crop, three stalks tied together below leaves, with roots

intact, but free of soil, and labeled to show variety.

WHEAT (Soft, Red, Winter)

L-316 Wheat from the current year's crop, 0.5 gallon in a container, and labeled to show variety and yield.

L-317 Barley from the current year's crop, 0.5 gallon in a container, and labeled to show variety and yield.

DIVISION 17 - 4-H TOBACCO

- 1. Entries in 4-H tobacco are restricted to enrolled members of 4-H.
- 2. Entries infected with insects or disease, or exhibiting server damage, shall be discarded at the discretion of the Superintendent.
- 3. An exhibitor may enter in any one or all different classes. However, one exhibitor is limited to ONE entry per class (Potted Plant, Green stick and Stripped Tobacco).
- 4. Each stick of green tobacco consists of 4 stalks per stick. The Superintendent and staff will NOT select a stalk to remove if 5 are included on the stick. It will be the duty of the exhibitor to select the stalk to remove.
- 5. All entries in the green stick classes should be wilted for a better presentation, but must still be in GREEN STAGE. Green tobacco will be judged on uniformity, general appearance and quality. The Superintendent has the right to disqualify any stick entered into the green stick category that has cured beyond the green stage.
- 6. All growing tobacco plants should be potted in a waterproof plastic bag and placed in an attractive container before arrival at the Fair. A five (5) gallon bucket is suggested.
- 7. Each exhibit of stripped Burley tobacco shall consist of two (2) hands, each hand shall be made of twenty (20) leaves or more. The first, second, and third place entries in all stripped divisions will remain at the State Fair.
- 8. 4-H name tag for each exhibit of tobacco should be tied with string around the hands at entry.

TOBACCO DIVISIONS AND CLASSES

Burley - Best Crop

L-318 Best Crop, 4-H, 4 grades

Entries shall be on an individual basis and must be produced by the exhibitor. Only **one** entry per individual is permitted and an entry shall consist of four grades: Flying, Lugs, Leaf and Tips. Each grade shall consist of two hands of 20 leaves each and samples entered in Classes 6 through 10 shall not be considered for this class. An engraved plaque will be awarded to the 4-H individual exhibiting the most outstanding entry in classes 5 through 8 and 15. In case of a tie, a point system will be used in awarding plaques.

L-319 Dark Tobacco 4-H Best Crop (2 hands – 20 leaves each grade)

Entries shall be on an individual basis and must be produced by the exhibitor. One entry per individual is permitted and an entry shall consist of four grades: Wrappers, Heavy Brown Leaf, Dark Leaf, and Thin Brown Leaf.

4-H Class Green Dark Tobacco (By Sticks):

L-320 Dark

Growing Dark Tobacco Plant

L-321 Best potted growing plant of Dark Tobacco, any type

4-H Class Green Tobacco (by sticks):

L-322 Burley

L-323 Best potted growing plant of Burley Tobacco

DIVISION 18 - 4-H TRENDS

- 1. A member may enter up to 3 classes within the 4-H Trends Division. (This means: a member's name could appear in the same level up to 3 times on the county's Clover Division invoice sheet.)
- 2. All items must have been made since the last State Fair.
- 3. Each exhibit must be properly labeled. Place ID tag (4LO-11SO) in the most visible place on the exhibit, preferably on the lower right-hand corner. Labels may be securely taped, attached with a rubber band through a hole in the corner or safety pinned (fabric items). To insure that all parts of the exhibit make it back to the county, "hide" a small label (with a minimum of the county name) on EVERY parts that might become separated from others; these should not be visible to the public when displayed.
- 4. All photography classes with one photograph must be mounted on 10"x 16" MAT BOARD-(no poster board or foam core board accepted). Single photographs are limited to up to a maximum size of 8"x 12".
- 5. Each picture must be mounted securely. Rubber cement or dry mounting tissue is recommended. Do not use photo mounting corners.
- 6. All entries must follow the specifications and rules listed in their class in order to be named champion.
- 7. Junior division includes ages 9-13; Senior division includes ages 14-18.

Clover Photography

- 1. Exhibit is limited to a single photograph.
- 2. Subject of photograph must include 4-leaf clover. (Photographs of 3-leaf clovers will NOT be accepted.)
- 3. 4-leaf clover may be real or created.
- 4. Photograph may be color or black and white.
- 5. Follow all mounting rules described in the Photography division.
- 6. Maximum photograph size 8" X 12".
- 7. The 4-H identification tag should be located in the bottom right hand corner.

L-324 Junior Clover Photograph

L-325 Senior Clover Photograph

Recording History

1. Judging criteria will be based on implementation of the 4-H theme. 4-H historical content, poster design, (lettering, attractiveness, how well it conveys the message.) As well as the effectiveness of the poster to promote 4-H.

- 2. Exhibit must be completed on a standard full size foam core board.
- 3. Posters may not include items or embellishments that make the poster 3-dimenstional.
- 4. Any use of the 4-H Clover must adhere to the standards and guidelines of the registered 4-H Clover.
- 5. Any color foam core board is acceptable.

L-326 Junior Historical Poster

L-327 Senior Historical Poster

Upcycling Project

Upcycling is taking something that you are throwing away and making it into something that maintains or improves the quality of the materials. Example: There are coin purses made from sweaters, earrings cut out of vinyl records and an old travel case made into a clock. The designs will be judged on quality, use, and creativity.

L-328 Junior Upcycling Project

L-329 Senior Upcycling Project

4-H Cake Decorating

- 1. Entry consists of a decorated (Styrofoam) cake.
- 2. Styrofoam MUST be the base for the decorating. Real cakes will NOT be accepted.
- 3. Judging is based on decoration only not taste.
- 4. Exhibit is not limited to a color or design.
- 5. Refrigeration will NOT be provided.
- 6. Exhibit must be limited in size to no taller than 24" and no more than ½ sheet board.
- 7. Cakes may be returned, based on the condition at the end of the fair.
- 8. 4-H identification cards must be attached to bottom right hand corner of sheet board.

L-330 Junior 4-H Cake Decorating (Cake must include the 4-H Clover either in design or decoration)

L-331 Senior 4-H Cake Decorating (Cake must include the 4-H Clover either in design or decoration)

L-332 Junior General Cake Decorating

L-333 Senior General Cake Decorating

Cup Cakes

- 1. Entry consists of a decorated (Styrofoam) cake.
- 2. Styrofoam MUST be the base for the decorating. Real cakes will NOT be accepted.
- 3. Judging is based on decoration only not taste.
- 4. Exhibit is not limited to a color or design.
- 5. Refrigeration will NOT be provided.
- 6. Exhibit must be limited to two cupcakes.
- 7. Cakes may be returned based on condition at the end of the fair.
- 8. 4-H identification cards must be attached to bottom right hand corner of sheet board.

L-334 Junior 4-H Cup Cake Decorating

L-335 Senior 4-H Cup Cake Decorating

L-336 Junior General Cup Cake Decorating

L-337 Senior General Cup Cake Decorating

Non Traditional Needlework

Loom Knitting

L-338 Junior Loom Knitting

L-339 Senior Loom Knitting

Arm Knitting

L-340 Junior Arm Knitting

L-341 Senior Arm Knitting

DIVISION 19 – 4-H COUNTRY HAMS

L-342 Junior 4-H Country Ham

L-343 Senior 4-H Country Ham

LUMBER JACK'S



BEER & AXES...

WHAT COULD GO WRONG?

1707 Armory Place, Brandenburg, KY 40108 270-422-5706

RESERVE THROWING LANES EARLY

Karaoke • Kids Korner - Kids Lane Non Smoking

Brandenburg's Newest Family-friendly Hangout

Tuesday Kid's Eat Free Wednesday
Wing Special
&
Trivia Night

Thursday
Ladies Night
&
Karaoke

Friday Live Music **Saturday** Karaoke Sunday
Axe Throwing
Leagues

Mon Closed • Tues - Thurs 5pm - 10pm • Fri - Sat 11am - Midnight
Sun 1pm - 10pm


https://beerandaxes.com/ • https://www.facebook.com/beerandaxes

Fair Survey

Once the 2019 fair is over, please take a few moments and fill out the following survey. Comments and suggestions from the public, participants and fair workers assist the Fair Board in planning the next fair. While your memories of this year's fair are fresh in your mind, "grade" your fair on a scale of one to five with one being the lowest grade and five being the highest grade. 1 = very poor, 2 = needs improvement, 3 = adequate, 4 = above average, 5 = very good.

Space is provided at the bottom of the survey for other comments and suggestions. If you have a suggestion on a new event, or how an event may be improved, or praise for a job well done – write it down in the space provided or on a separate sheet. Return the form to the fair office or to Meade County Fair Inc., P.O. Box 325, Brandenburg, KY 40108. Your input is appreciated.


4-H Events	1 2 3 4 5	KOI Drag Race	1 2 3 4 5
4-H Rabbit	1 2 3 4 5	Little Mr. & Miss	1 2 3 4 5
4-H/FFA Livestock Auction	1 2 3 4 5	Midway or Carnival	1 2 3 4 5
\$8,000 Cash Giveaway	1 2 3 4 5	Mini-Truck Pull	1 2 3 4 5
Athletic Events	1 2 3 4 5	Miss Meade County Fair	1 2 3 4 5
Baby Contest	1 2 3 4 5	Miss Pre-Teen	1 2 3 4 5
Back-Seat Driver	1 2 3 4 5	Miss Teen	1 2 3 4 5
Beef Show	1 2 3 4 5	Mud Sling	1 2 3 4 5
Commercial Exhibits	1 2 3 4 5	Parking	1 2 3 4 5
Cornhole Tournament	1 2 3 4 5	Pedal Pull	1 2 3 4 5
Demolition Derby	1 2 3 4 5	Peewee Miss	1 2 3 4 5
Draft Horse & Mule Show	1 2 3 4 5	Pet & Dog Show	1 2 3 4 5
English Horse Show	1 2 3 4 5	Plants & Flowers	1 2 3 4 5
FFA Events	1 2 3 4 5	Poultry Show	1 2 3 4 5
Fair Catalog	1 2 3 4 5	Precious Miss	1 2 3 4 5
Fair Parade	1 2 3 4 5	Prince and Princess	1 2 3 4 5
Field Crops & Forages	1 2 3 4 5	Rabbit Show	1 2 3 4 5
Fine Arts	1 2 3 4 5	Restrooms	1 2 3 4 5
Fireworks	1 2 3 4 5	Rook Tournament	1 2 3 4 5
Folk Art	1 2 3 4 5	Sheep Show	1 2 3 4 5
Food Booths/Concessions	1 2 3 4 5	Swine Show	1 2 3 4 5
Fruits & Vegetables	1 2 3 4 5	Talent Contest	1 2 3 4 5
Garden Tractor Pull	1 2 3 4 5	Texas Hold'em	1 2 3 4 5
Goat Show	1 2 3 4 5	Truck & Tractor Pull	1 2 3 4 5
Gospel Sing	1 2 3 4 5	Watermelon-Eating Contest	1 2 3 4 5
Home Economics	1 2 3 4 5	Western Horse Show	1 2 3 4 5
Horse Pull	1 2 3 4 5	Youth Day Events	1 2 3 4 5
Hunter Horse Show	1 2 3 4 5		



Excellence Through Senior Advocacy Your partner in Home Health Care Solutions Offering industry leading programs and clinical standards

OUR SERVICES INCLUDE:

- Skilled Nuring Care
- Physical Therapy
- Occupational Therapy
- Medical Social Work
- Speech Therapy
- Home Health Aides




511 Old Highway 60 Suite 5 Hardinsburg, KY 40143 270-859-0162

Serving Meade and Breck counties



Our *Senior* Advocacy philosophy addresses challenges by looking beyond the obvious needs of the patient to become advocates in all dimensions of physical, mental, and emotional well-being. Our goal is to promote independence, allowing seniors to age in place as long as possible.

INVESTED IN YOUR COMMUNITY BECAUSE WE'RE A PART OF YOUR COMMUNITY



Choices...they're what we all want. At The Cecilian Bank, we offer you a number of checking accounts, savings accounts, and lending choices with just about everything in between. We understand life is busy and we're here to make it easier, just for you. Visit us today to set up a personalized financial strategy to tackle life's busy moments complete with on-the-go products and services.

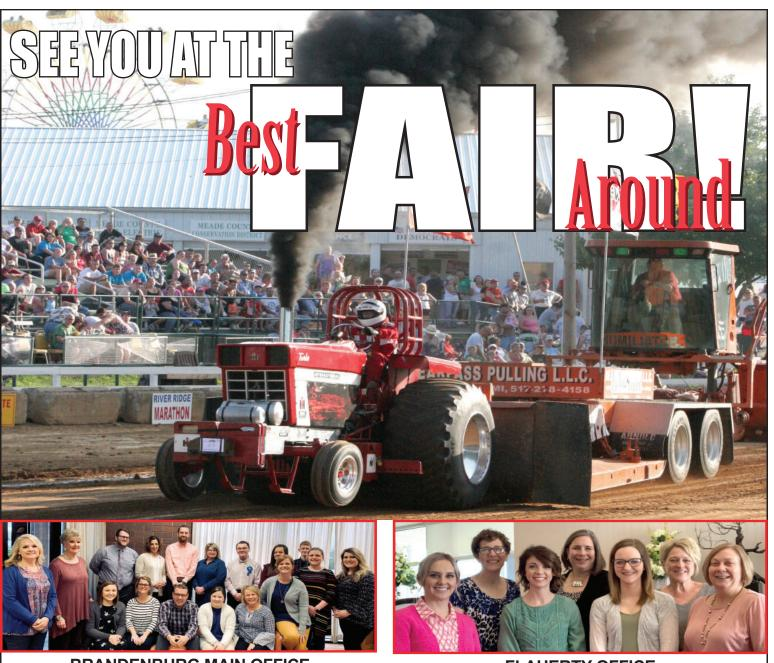
Let us show you how banking is made better at The Cecilian Bank.





Proud Sponsor of the 2019 Tractor Pull!

COME VISIT US AT THE MEADE COUNTY FAIR!



BRANDENBURG MAIN OFFICE Bypass Road • 270-422-4141

FLAHERTY OFFICE Flaherty Rd. • 270-828-2265



INSIDE KROGER
River Ridge Plaza • 270-422-4411



MULDRAUGH OFFICE Dixie Hwy. • 502-942-1140



Meade County Bank

www.meadecountybank.com
The Name Says It All.

